

MAZDA CX-5 SPECIFICATIONS

GRADE OVERVIEW



GLX SKYACTIV-G 2.0 Front-Wheel Drive



GSXSKYACTIV-G 2.0 Front-Wheel Drive
SKYACTIV-G 2.5 All-Wheel Drive



Activ SKYACTIV-G 2.5 All-Wheel Drive



LimitedSKYACTIV-G 2.5 All-Wheel Drive



SP25TSKYACTIV-G 2.5 T All-Wheel Drive



Takami SKYACTIV-G 2.5 T All-Wheel Drive

EXTERIOR AND INTERIOR COLOURS



Soul Red Crystal Metallic (46V)



Machine Grey Metallic (46G)



Snowflake White Pearl Mica (25D)



Jet Black Mica (41W)



Deep Crystal Blue Mica (42M)



Sonic Silver Metallic (45P)



Polymetal Grey Metallic (47C)



Zircon Sand Metallic (48T)



Eternal Blue Mica (45B)



Cloth, Black GLX



Leatherette / Suede, Black GSX



Leatherette / Suede, Black with green accents Activ



Leather, Black with contrast stitching Limited



Leather, White with contrast stitching Limited (Opt.)



Leather, Black with red contrast stitching SP25T



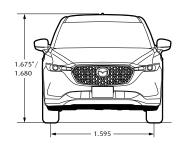
Nappa Leather, Aged Merlot Takami

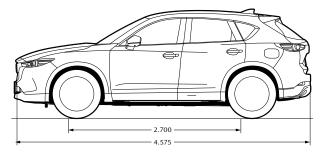
SPECIFICATIONS

MODEL		MAZDA CX-5					
Drivetrain			FWD	i-Activ AWD			
Engine			SKYACTIV-G 2.0	SKYACTIV-G 2.5	SKYACTIV-G 2.5 T		
DIMENSIONS & WEIGHTS							
Overall length		mm	4,575	4,575	4,575		
Overall width (excluding mirrors)		mm	1,845	1,845	1,845		
Overall height		mm	1,675	1,675* / 1,680	1,680		
Wheelbase		mm	2,700	2,700	2,700		
Track	Front / Rear	mm	1,595 / 1,595	1,595 / 1,595	1,595 / 1,595		
Ground clearance	Laden / Unladen	mm	185 / 193	185* / 193* 193 / 200	193 / 200		
Turning circle	Kerb to kerb	m	11.0	11.0	11.0		
Luggage capacity (VDA)	All seats upright, up to window line Floor board: upper/lower position	- 1	401 / 438	401 / 438	401 / 438		
	2nd-row seats folded down, up to roof Floor board: upper/lower position	- 1	1,303 / 1,340	1,303 / 1,340	1,303 / 1,340		
Gross vehicle mass (GVM)		kg	2,025	2,140	2,175		
Kerb weight - total		kg	1,576	1,659 - 1,693**	1,730		
Towing capacity	Unbraked / Braked	kg	750 / 1,800	750 / 1,800	750 / 2,000		
Tow-ball download maximum		kg	80	80	80		

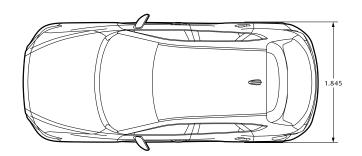
^{*}With 17-inch wheels **Subject to model grade

DIMENSIONS Unit: mm









SPECIFICATIONS

MODEL		MAZDA CX-5						
Drivetrain		FWD i-Activ AWD						
Fuel		Petrol	P	etrol				
ENGINE		SKYACTIV-G 2.0	SKYACTIV-G 2.5	SKYACTIV-G 2.5 T				
Туре		In-line 4 cylinder 16-valve DOHC S-VT petrol	In-line 4 cylinder 16-valve DOHC S-VT petrol	In-line 4 cylinder 16-valve DOHC S-VT petrol turbo				
Displacement	СС	1,998	2,488	2,488				
Bore x stroke	mm	83.5 x 91.2	89.0 x 100.0	89.0 x 100.0				
Compression ratio		13.0:1	13.0:1	10.5:1				
Maximum power	kW/rpm	115/6,000	140/6,000	170/5,000				
Maximum torque	Nm/rpm	200/4,000	252/4,000	420/2,000				
Recommended fuel t	ype	Unleaded 91RON or greater (up to E10)	Unleaded 91RON or greater (up to E10)	Unleaded 91RON or greater (up to E10)				
Fuel tank capacity	1	56	58	58				
Fuel consumption (I/		6.9 (7.7)	7.4 (8.2)	8.2 (9.1)				
CO ₂ emissions (g/kn	n)* (3P-WLTP)	161 (179)	172 (191)	191 (213)				
TRANSMISSION		SKYACTIV-DRIVE	SKYACTIV-DRIVE	SKYACTIV-DRIVE				
Туре		6-speed automatic	6-speed automatic	6-speed automatic				
Gear ratios	1st	3.552	3.552	3.487				
	2nd	2.022	2.022	1.992				
	3rd	1.452	1.452	1.449				
	4th	1.000	1.000	1.000				
	5th	0.708	0.708	0.707				
	6th	0.599	0.599	0.600				
	Reverse	3.893	3.893	3.990				
Final gear ratio		4.624	4.624	4.411				
STEERING								
Туре		Rack and pinion	Rack and pinion	Rack and pinion				
Power steering type		Electric Power-Assisted Steering	Electric Power-Assisted Steering	Electric Power-Assisted Steering				
SUSPENSION								
Туре	Front	MacPherson strut	MacPherson strut	MacPherson strut				
	Rear	Multi-link	Multi-link	Multi-link				
BRAKES								
Туре	Front	Ventilated discs	Ventilated discs	Ventilated discs				
	Rear	Solid discs	Solid discs	Solid discs				
Diameter	Front mm	297	297	297				
	Rear mm	303	303	303				
TYRES & WHEELS								
Tyre size		225/65R17	225/65R17 or 225/55R19**	225/55R19				
Wheel size		17 x 7.0J	17 x 7.0J or 19 x 7.0J**	19 x 7.0J				
Spare wheel		Steel (temporary)	Steel (temporary)	Steel (temporary)				

^{**}Subject to model grade.

Please note that from December 2021 the NZTA has standardised the reporting of all Fuel Consumption and Emissions data based on 3-Phase WLTP, using a formula to convert NEDC to 3P-WLTP. This data will appear on websites such as Rightcar and Fuelsaver.

The details and specifications described are subject to change without notice. Please consult your local Mazda dealer for exact information.

^{*}Mazda Fuel Consumption and Emissions figures are based on ADR 81/02 test results under the NEDC test programme. This data is useful in comparing the fuel consumption of different vehicles, however it may not be the fuel consumption achieved in practice. This will depend on traffic and road conditions, accessories fitted and how the vehicle is driven.

EQUIPMENT

O: Standard Δ: Optional —: Not available

MORE					MAZDA GV E	0.	Standard A: Optio	. Not availab		
MODEL			MAZDA CX-5							
Drivetrain Engine		FWD		i-Activ AWD			0.07.07			
			IV-G 2.0		SKYACTIV-G 2.5			V-G 2.5 T		
Grade		GLX	GSX	GSX	Activ	Limited	SP25T	Takami		
MECHANICAL										
Automatic transmission drive	SPORT	0	0	0	0	0	0	0		
selector	OFF-ROAD	_	_	_	0	_	_	0		
EXTERIOR										
Tyres and wheels	225/65R17 with 17 x 7.0J alloy wheels (Silver metallic)	Ο	0	0	_	_	_	_		
	225/55R19 with 19 x 7.0J alloy wheels (Black / machined)	_	_	_	0	0	_	_		
	225/55R19 with 19 x 7.0J alloy wheels (Black metallic)	_	_	_	_	_	0	_		
	225/55R19 with 19 x 7.0J alloy wheels (Bright finish)	_	_	_	_	_	_	0		
Headlamps	LED with High Beam Control (HBC) and auto on/off	0	_	_	_	-	_	_		
	LED with Adaptive Front-lighting System (AFS), High Beam Control (HBC) and auto on/off	-	О	0	0	_	_	_		
	Adaptive LED (ALH) with auto on/off	_	_	_	_	0	0	0		
	Daytime running lights	_	LED	LED	LED	LED	LED	LED		
Parking Aids	Parking sensors, front and rear	_	0	0	0	0	0	0		
	Reverse camera	0	0	0	0	0	0	0		
	360° View Monitor	_	_	_	_	_	_	0		
Front grille	Black	0	_	_	_	-	_	_		
	Gloss black	_	0	0	_	0	_	0		
	Black, green accent	_	_	_	0	_	_	_		
	Gloss black, red accent and black chrome signature wing	_	_	_	_	_	0	_		
Bumpers and trim	Front & rear body coloured with black wheel arch and bumper moulding	0	0	0	_	0	_	_		
	Front & rear body coloured with black wheel arch and bumper moulding, silver under guard and side skirt trims	-	_	_	0	_	_	_		
	Front & rear body coloured with piano black wheel arch and bumper moulding	_	_	_	_	_	0	_		
	Front & rear body coloured with body colour wheel arch and bumper moulding	_	_	_	_	_	_	0		
Privacy glass	Rear side and rear windows	_	0	0	0	0	0	0		
Exterior mirrors	Body coloured, power adjustment, power folding	0	_	_	_	_	_	_		
	Body coloured, power adjustment, heated, auto folding	_	0	0	_	0	_	0		
	Gloss black, power adjustment, heated, auto folding	_	_	_	0	_	0	_		
Sunroof	Glass, power sliding and tilt	_	_	_	_	0	0	0		
Tailgate operation	Remote operated power tailgate (open/close)		_	_	_	0	0	0		

EQUIPMENT

O: Standard Δ: Optional —: Not available

MODEL					MAZDA CX-5				
Drivetrain		F\	WD	i-Activ AWD					
Engine		SKYACT	SKYACTIV-G 2.0		SKYACTIV-G 2.5			SKYACTIV-G 2.5 T	
Grade		GLX	GSX	GSX	Activ	Limited	SP25T	Takami	
INTERIOR					•				
Rear view mirror	Auto dimming	_	0	0	0	0	0	Frameless	
Infotainment	AM/FM radio with Radio Data System (RDS)	0	0	0	0	0	0	0	
	Bluetooth® hands-free phone and audio capability	0	0	0	0	0	0	0	
	Audio system	6-speakers	6-speakers	6-speakers	6-speakers	Bose®, 10 speakers	Bose®, 10 speakers	Bose®, 10 speaker	
	Infotainment screen	8-inch	8-inch	8-inch	10.25-inch	10.25-inch	10.25-inch	10.25-inch	
	Satellite navigation	Δ	0	0	0	0	0	0	
	Apple CarPlay® & Android® Auto	0	0	0	0	0	0	0	
Multi-information meter display	7-inch TFT centre display	_	_	_	0	0	0	0	
Active Driving Display (ADD)	Colour windscreen	_	0	0	0	0	0	0	
Air conditioning	Manual	0	_	_	-	_	_	_	
	Dual zone climate control with rear vents	_	0	0	0	0	0	0	
Steering wheel	Leather	0	0	0	0	0	0	0	
	Paddle shift gear control	_	0	0	0	0	0	0	
	Heated	_	_	_	_	_	_	0	
SEATS									
Interior trim	Cloth	0	_	_	_	_	_	_	
	Maztex / Grand Luxe Synthetic suede	_	0	0	0	_	_	-	
	Leather	_	_	_	-	0	0	_	
	Nappa leather	_	_	_	-	_	_	0	
Seats (front)	Rake, slide, height adjust	Driver & passenger	Driver & passenger	Driver & passenger	Driver & passenger	Passenger	Passenger	Passenger	
	Rake, slide, height, tilt adjust	_	_	-	-	Driver	Driver	Driver	
	Lumbar adjustment	_	_	-	-	Driver	Driver	Driver	
	Power adjustment	_	_	_	_	10-way (driver) 6-way (passenger)	10-way (driver) 6-way (passenger)	10-way (driver) 6-way (passenger)	
	Memory function (2-position)	_	_	_	-	Driver	Driver	Driver	
	Heated	_	_	_	_	0	0	0	
	Ventilated	_	_	_	_	_	_	0	
Seats (rear)	Centre fold down armrest (2nd row)	_	USB & storage	USB & storage	USB & storage	USB & storage	USB & storage	USB & storage	
	Heated (2nd row, outer)	_	_	_	_	_	_	0	
	Reclining function (2nd row)	0	0	0	0	0	0	0	
	Split fold backrest (2nd row)	40/20/40	40/20/40	40/20/40	40/20/40	40/20/40	40/20/40	40/20/40	

EQUIPMENT

O: Standard Δ: Optional —: Not available

MODEL					MAZDA CX-5			
Drivetrain		FWD		i-Activ AWD				
Engine		SKYACTIV-G 2.0		SKYACTIV-G 2.5			SKYACTIV-G 2.5 T	
Grade		GLX	GSX	GSX	Activ	Limited	SP25T	Takami
SAFETY [†]								
Airbags SRS	Front (Driver & passenger); Side (front); Curtain (Front & rear)	0	0	0	0	0	0	0
Anti-lock braking system (ABS)		0	0	0	0	0	0	0
Blind Spot Monitoring (BSM)		0	0	0	0	0	0	0
Child restraint anchor points	ISOFIX x2, top tether x3	0	0	0	0	0	0	0
Cruise Control	Mazda Radar Cruise Control (MRCC) with automatic Stop & Go	0	0	0	0	0	0	0
Cruising & Traffic Support (CTS)		_	_	_	_	0	0	0
Driver Attention Alert (DAA)		_	0	0	0	0	0	0
Dynamic Stablity Control (DSC)		0	0	0	0	0	0	0
Emergency Stop Signalling system (ESS)		0	0	0	0	0	0	0
Forward Obstruction Warning (FOW)		0	0	0	0	0	0	0
Hill Launch Assist (HLA)		0	0	0	0	0	0	0
Lane-keep Assist System (LAS)	With Lane Departure Warning System (LDWS)	0	0	0	0	0	0	0
Manual Speed Limiter (MSL)		0	0	0	0	0	0	0
Rear Cross Traffic Alert (RCTA)		0	0	0	0	0	0	0
Smart Brake Support (SBS)		0	0	0	0	0	0	0
Smart City Brake Support (SCBS)	Forward	0	-	_	_	-	_	-
	Forward & reverse	-	0	0	0	0	0	0
Traction Control System (TCS)		0	0	0	0	0	0	0
Traffic Sign Recognition (TSR)		-	0	0	0	0	0	0
Tyre Pressure Monitoring System (TPMS	Tyre Pressure Monitoring System (TPMS)		0	0	0	0	0	0

[†] Driver assist technology only and should not be used in place of skilled and safe driving practices. It is the driver's sole responsibility to monitor vehicle surroundings and conditions and comply with all applicable laws at all times.

MAZDA**CARE**

Mazdacare* is a comprehensive programme designed to make owning your new CX-5 as worry-free as possible.



3 YEAR/100,000 KILOMETRE SERVICING AT NO EXTRA COST[^]

Your new CX-5 includes 3 years or 100,000km (whichever occurs first) of Mazdacare Genuine Mazda Scheduled Servicing at no extra cost. Each service is carried out by a Mazda factory-trained Service Specialist using the latest in vehicle diagnostic equipment, to help maintain optimum driving performance and protect your investment.



5 YEAR/UNLIMITED KILOMETRE NEW VEHICLE WARRANTY

The quality built into your new CX-5 is backed by a 5 year, unlimited kilometre manufacturer's warranty.

- 5 year/unlimited kilometre Comprehensive New Vehicle Warranty.
- 5 year/unlimited kilometre Corrosion and Anti-Perforation Warranty.



5 YEAR/UNLIMITED KILOMETRE MAZDA ON CALL ROADSIDE ASSISTANCE

Included in your Mazdacare cover is the back-up and motoring support offered through Mazda On Call. Whether it's a flat battery, keys locked in vehicle, accident support or a flat tyre, we've got you covered, anywhere, day or night, any time of the year. Our support centres are ready to help with any advice you may need. Call 0800 800 626.

For more information on Mazdacare, go to mazda.co.nz/services/mazdacare

^{*}Your Mazdacare support programme is effective from the date of first registration.

[^]Mazda New Zealand covers all routine service maintenance costs including parts, lubricants and labour for the duration of the programme when service is performed by an authorised Mazda Dealer.

[†]Visit mazda.co.nz/passenger-vehicle-warranty to see full disclosure of items covered by the 5 year/unlimited km New Passenger Vehicle Warranty.

