ZOOM-ZOOM

MAZDA CX-8



- 03 Introduction
- 04 Exterior Design
- 05 Interior Design
- 07 Technology
- 08 Performance
- 09 Interior Space
- 10 Trims and Craftsmanship

CONTENTS

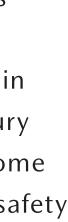
- 11 Safety
- 12 Colours
- 13 GSX
- 14 Takami
- 15 Specifications
- 24 Mazdacare
- 25 Contact





THE FUTURE-READY SUV

The diesel-powered Mazda CX-8 brings a level of sleek design and exciting performance that you wouldn't expect in a seven-seat SUV. Featuring all the luxury and technology Mazda SUVs have become known for, and the latest in advanced safety technology. Mazda CX-8 is perfect for growing families.





THE STREAMLINED SEVEN-SEAT SUV

Mazda's stunning Kodo Design language is at the heart of every vehicle. Mazda CX-8 is the latest example, offering the spacious versatility of a large SUV but with smaller dimensions that never compromise on interior space or cabin comfort.





LUXURY FOR EVERY PASSENGER

Ξ.


You'll discover quality finishes and luxurious touches at every turn. The front row is especially taken care of with a perfectly laid-out cabin that's alive with exceptional design.





CRAFTED AROUND YOU

Inside the cabin, sophistication and refined design can be found in all directions. From the Nappa Leather to the quality instrument panel, Mazda CX-8 has been crafted and finished to exacting specifications.



STAY WELL CONNECTED

Mazda CX-8 brings the latest connectivity and infotainment to everyone on board via the new 8-inch touch screen. Mazda's advanced MZD Connect system comes with Apple CarPlay[™] and Android Auto[™] so you can bring your world along[§]. In the Takami model, the third row now has access to USB ports to power and charge devices.

§ Please check the compatibility of your device (particularly your mobile phone) with the specific Mazda vehicle you intend to purchase as not all devices operate correctly. Visit www.mazda.co.nz/bluetooth®-disclaimer or consult with your Mazda Dealer for more information.



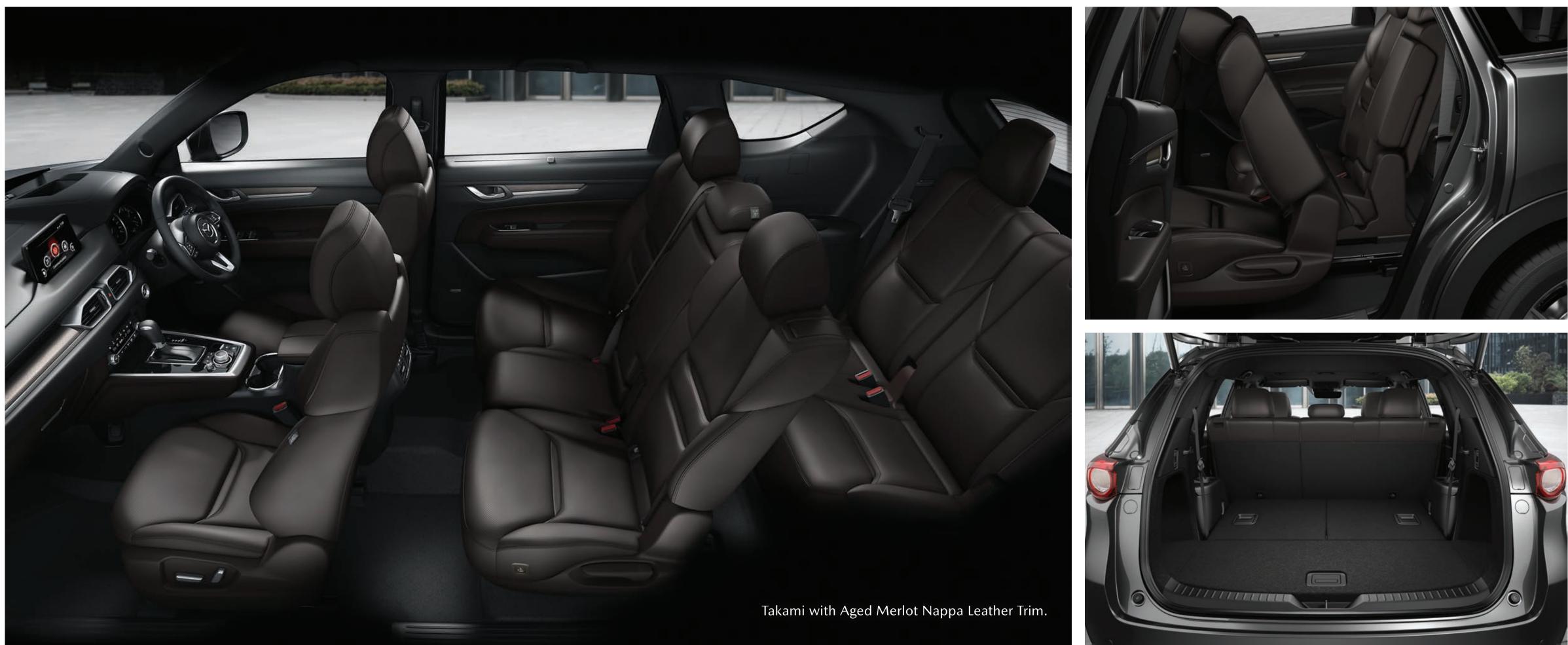




THRILLING PERFORMANCE. IMPRESSIVE EFFICIENCY.

Mazda CX-8 is powered by a Skyactiv-D 2.2L diesel engine, offering great responsiveness and powerful acceleration. With an SUV this size, efficiency is important, and the engine delivers impressive fuel economy.







SPACE TO GROW INTO

Mazda CX-8 handles all your storage needs with ease. If you don't need seven seats, the third row folds down to provide a huge 775L[~] of cargo space. For the Takami model, a power tailgate makes gaining access to the cargo area effortless, with just one touch.

 \sim 775L cargo space measured with third-row seats folded and up to roof (including underfloor storage).







Black Cloth (GSX)

Aged Merlot Nappa Leather[#] (Takami)

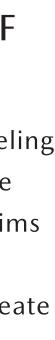
Leather interior includes some Maztex material on selected high-impact surfaces.



Luxurious materials maintain the feeling of considered design throughout the cabin, from the seats to the door trims and centre dashboard. Beautiful to touch and to admire, these trims create a stylish, fresh ambience that speaks to Mazda CX-8's modern styling.



Pure White Nappa Leather[#] (Takami)



KEEP THE FUTURE GENERATION PROTECTED

The safety of your family is always a priority. Mazda CX-8 features every safety innovation Mazda has to offer. Innovations such as a 360° View Monitor and a suite of clever i-Activsense safety technologies[†] provide peace of mind.






+ i-Activsense, other safety technologies and driver-assistance features do not replace the driver's judgement, and should not be used in place of skilled and safe driving practices. It is the driver's sole responsibility to monitor vehicle surroundings and conditions and comply with all applicable laws at all times.








CHOOSE YOUR COLOUR





Snowflake White Pearl Mica




Machine Grey Metallic[^]

^ Surcharge applies.

Sonic Silver Metallic

Titanium Flash Mica

Soul Red Crystal Metallic[^]



Jet Black Mica

Deep Crystal Blue Mica



- » 17-inch alloy wheels with 225/65 tyres >> LED headlamps with automatic on/off
- function
- LED daytime running lights **>>**
- LED fog lamps **>>**
- LED tail-lamps **》**
- » Power mirrors (body coloured with heating and automatic folding function)
- » Power windows with one-touch open/ close function (all doors)
- » Roof rails
- Dual exhausts with chrome extensions >>>
- Wiper (rear) with intermittent function
- function
- » Active Driving Display (ADD): windscreen-projected
- >> Air-conditioning (three-zone climate control) with independent rear control
- function
- capability§
- » Apple CarPlay[™] and Android Auto[™] connectivity[§]

POWERTRAIN

- > 2.2 litre Skyactiv-D in-line 4 cylinder 16 valve DOHC intercooled twin turbo diesel engine with i-stop
- Drivetrain: i-Activ AWD

§ Please check the compatibility of your device (particularly your mobile phone) with your Mazda Dealer as not all devices support connectivity or use all available items. Visit www.mazdahandsfree.co.nz or consult your Mazda Dealer for further information. + Driver assist technology only and should not be used in place of skilled and safe driving practices. It is the driver's sole responsibility to monitor vehicle surroundings and conditions and comply with all applicable laws at all times. * Fuel consumption figures are based on ADR 81/02 test results. They are useful in comparing the fuel consumption of different vehicles. They may not be the fuel consumption achieved in practice. This will depend on traffic and road conditions and how the vehicle is driven.

MAZDA CX-8 GSX FEATURES – STANDARD ACROSS EVERY GRADE

Wipers (front) 2-speed with rain-sensing

- Rear-view mirror with automatic dimming
- Bluetooth[®] hands-free phone and audio

- >> 8-inch full colour touchscreen display (MZD Connect)
- » Multi-function commander control
- » Audio system with: AM/FM tuner, USB input ports (iPod compatible), AUX, Bluetooth audio and 6 speakers
- » Internet radio integration (Stitcher[™] and Aha™)
- >> Electric parking brake with auto-hold function
- >> Leather wrapped: gear shift knob and steering wheel
- » Satellite navigation
- >> Seat trim: Black Cloth
- >> Front seats with: rake/slide/height adjustment
- » Rear seats: 60/40 split fold backrest with armrest and 50/50 split fold backrest (3rd row)
- Child restraint anchorage points: ISOFIX x 2, top tether x 5
- » Black cabin headliner
- » Advanced (proximity) keyless entry and push-button ignition
- » Reversing camera[†]

- Parking sensors (front and rear) **》**
- Automatic door lock (customisable) **》**
- Active bonnet >>
- Trailer Sway Control (TSC) **》**
- Off-Road Traction Assist **》**
- Tyre Pressure Monitoring System (TPMS) >>
- i-Activsense active safety technologies[†]
 - Adaptive Front-lighting System (AFS)
 - Advanced Smart City Brake Support Forward/Reverse (ASCBS-F/R) with front night-time pedestrian and cycle detection
 - Blind Spot Monitoring (BSM)
- Rear Cross Traffic Alert (RCTA)
- High Beam Control (HBC)
- Smart Brake Support (SBS)
- Mazda Radar Cruise Control (MRCC) with Stop & Go function
- Lane Departure Warning (LDW)
- Lane-keep Assist System (LAS)
- Traffic Sign Recognition (TSR)
- Intelligent Speed Assistance (ISA)
- Driver Attention Alert (DAA)
- » Mazdacare

- **>** Fuel consumption (combined): 6.0L/100km* (AWD)
- » Maximum power: 140kW @ 4,500rpm
- » Maximum torque: 450Nm @ 2,000rpm
- Transmission: 6-speed automatic **》** (Skyactiv-Drive)
- » G-Vectoring Control Plus (GVC Plus)







MAZDA CX-8 TAKAMI FEATURES – ADDITIONAL TO GSX

- > 19-inch dark-gloss alloy wheels with 225/55 tyres
- Power tilt and slide glass sunroof >>
- Remote-operated power tailgate **》** (open/close)
- Privacy glass **>>**
- Side-sill garnish (silver) **》**
- > 7-inch TFT LCD multi-information meter display
- » Premium Bose 273-watt amplifier and 10 speaker (including subwoofer)®

POWERTRAIN

- >> 2.2 litre Skyactiv-D in-line 4 cylinder 16 valve DOHC intercooled twin turbo diesel engine with i-stop
- Drivetrain: i-Activ AWD



EYES EVERYWHERE 360° view monitor.[†]

Leather interior includes some Maztex material on selected high impact surfaces (Pure White option available on a firm order basis ex-factory only). + Driver assist technology only and should not be used in place of skilled and safe driving practices. It is the driver's sole responsibility to monitor vehicle surroundings and conditions and comply with all applicable laws at all times. * Fuel consumption figures are based on ADR 81/02 test results. They are useful in comparing the fuel consumption of different vehicles. They may not be the fuel consumption achieved in practice. This will depend on traffic, road conditions and how the vehicle is driven.

- >> USB charging ports (2nd and 3rd rows)
- >> Heated steering wheel function
- >> Frameless rear-view mirror with automatic dimming function
- >> Seat trim: Aged Merlot or Pure White Nappa leather[#]
- >> Front seats with: 2-position memory function (driver), 6-way power adjustment (passenger) and 10-way power adjustment including lumbar (driver)

- **>** Front seats with: ventilation function
- Front and 2nd row seats with: heating **》** function
- Rear door window sunshade **》**
- Ambient lighting (LED) **》**
- Genuine wood door and dashboard **》** trim inserts
- 360° View Monitor **>>**
- » i-Activsense active safety technologies[†]
 - Adaptive LED Headlamps (ALH)

- **>** Fuel consumption (combined): 6.0L/100km^{*} (AWD)
- » Maximum power: 140kW @ 4,500rpm
- » Maximum torque: 450Nm @ 2,000rpm
- Transmission: 6-speed automatic **》** (Skyactiv-Drive)
- » G-Vectoring Control Plus (GVC Plus)

Four separate cameras give you a complete view of what's around you with the handy

THE PERFECT SETTING

Heated front and 2nd row seats provide optimum comfort during the cooler months. In warmer weather, front seats employ active ventilation to ensure a pleasant driving experience all year round.



LET THE SKY IN

The easy to use power sunroof lets fresh air and light in so you can appreciate the stunning interior design.



Powertrain

Bore and stroke (mm)		
Compression ratio		
Drivetrain		
Emissions standard		
Engine capacity (CC)		
Engine type		
Fuel consumption (L/100km)*:	Auto (combined)	
	Auto (extra urban)	
	Auto (urban)	
Fuel system		
Fuel tank capacity (Litres)		
Gear ratio - Auto:	1st	
	2nd	
	3rd	
	4th	
	5th	
	6th	
	Reverse	
	Final drive	
Maximum power (kW @ rpm)		
Maximum torque (Nm @ rpm)		
Recommended fuel		
Throttle control		
Transmission:	Automatic	

* Fuel consumption figures are based on ADR 81/02 test results. They are useful in comparing the fuel consumption of different vehicles. They may not be the fuel consumption achieved in practice. This will depend on traffic and road conditions and how the vehicle is driven.

2.2L I4 Diesel AWD

86.0 x 94.3
14.4 : 1
i-Activ AWD
Euro stage V
2,191
2.2 litre in-line 4 cylinder 16 valve DOHC intercooled twin turbo diesel (Skyactiv-D) engine
6.0
5.5 5.5
6.9 6.9
Electronic direct injection
74
3.487
1.992
1.449
1.000
0.707
0.600
3.990
4.411
450 @ 2,000
Diesel
Electronic (drive-by-wire)
6-speed (Skyactiv-Drive)



Model Availability		GSX	Takami
2.2L I4 Diesel AWD / 6-Speed au	tomatic		
Dimensions		GSX	Takami
Ground clearance (mm)	Laden	195	200
	Unladen	200	205
Overall length (mm)		4,9	900
Overall width (mm)		1,8	340
Overall height (mm)	Shark Fin Antenna	1,720	1,725
Track (mm):	Front	1,5	596
	Rear	1,5	599
Wheelbase (mm)		2,9	930

• = Standard

Weights and Capacities

Cargo room volume VDA (litres)	Measured with 3rd row seats up and up to roof	
	Measured with 3rd row seats up and up to roof (including underfloor storage)	
	Measured with 3rd row seats folded and up to roof (including underfloor storage)	
Kerb weight [*] (kg)	2.2L I4 Diesel AWD / 6-speed automatic	
Towing capacity (kg):¶	Braked (Diesel)	
	Unbraked	
Tow ball download maximum (kg)		

* Kerb weight is the maximum unladen weight of the vehicle, including all fluids and 90% fuel filled. ¶ When fitted with a Mazda Genuine Towing kit.

GSX		Takami
	209	
	242	
	775	
1,925		1,965
	2,000	
	750	
	80	





Automatic transmission kickdown switch		
Electric Parking Brake with Auto Hold function		
Electric power assist steering		
Hill Launch Assist (HLA)		
i-Activ AWD		
i-stop		
Skyactiv-Body		
Skyactiv-Chassis		
Skyactiv-Vehicle Dynamics G-Vectoring Control Plus (GVC Plus)		
Variable Geometry Turbo charger (VGT)		

Chassis and Powertrain Technolo	ogies	GSX	Takami	
Automatic transmission kickdown switch				
Electric Parking Brake with Auto F	lold function			
Electric power assist steering				
Hill Launch Assist (HLA)				
i-Activ AWD				
i-stop				
Skyactiv-Body				
Skyactiv-Chassis				
Skyactiv-Vehicle Dynamics G-Vec	toring Control Plus (GVC Plus)			
Variable Geometry Turbo charger	(VGT)			
Chassis		GSX	Takami	
Brake diameter (mm):	Front	3	20	
	Rear	3	25	
Brake type:	Front	Ventilated disc		
	Rear	Soli	d disc	
Suspension:	Front	MacPhe	erson strut	
	Rear	Mul	ti-link	
Turning circle kerb to kerb (m):		1	11.6	
Tyre size		225/65 R17	225/55 R19	
Tyre index		102H	99V	
Wheel size		17 x 7.0 J	19 x 7.0 J	
Wheel type		Alloy		
Tyre size (spare)		T155/80 R17		
Wheel size (spare)		17 x 4.0 T		
Wheel type (spare)		Temporary (steel)		

Fuel consumption figures are based on ADR 81/02 test results. They are useful in comparing the fuel consumption of different vehicles. They may not be the fuel consumption achieved in practice. This will depend on traffic, road conditions and how the vehicle is driven.



Exterior

Daytime running lights (LED)			
Exhaust extension (chrome)			
Front and rear bumpers (body coloured)			
Front fog-lights (LED)			
Glass: green-tinted all windows			
Glass: privacy-tinted rear side and back windows			
Headlamps (LED)			
Headlamps with auto on/off function			
Power mirrors (body coloured with heating and auto-folding function)			
Power sliding and tilt glass sunroof			
Rear spoiler			
Remote operated and hands free power tail gate (open/close)			
Roof rails			
Tail-lamps (LED)			
Window demister (rear)			
Wipers (front) 2-speed with rain-sensing function			
Wiper (rear) with intermittent function			

• = Standard, - = Not available.

GSX	Takami
_	
•	
_	
_	



Seats

Front seats with:	2-position memory function (driver)
	6-way power adjustment (passenger)
	10-way power adjustment (driver)
	Adjustable head restraints
	Heating function
	Height adjustment
	Lumbar support adjustment (driver)
	Rake and slide adjustment
	Seat back pockets
	Tilt adjustment (driver's seat cushion)
	Ventilation function
Rear seats with:	60/40 split fold backrest (2nd row)
	50/50 split fold backrest (3rd row)
	Adjustable head restraints
	Centre fold down armrest and storage (2nd row)
	USB inputs (2nd and 3rd rows)
	Heating function (2nd row outer)
	Third row (one touch) walk-in switch
	Rake and slide adjustment (2nd row)
Seat trim:	Black Cloth
	Aged Merlot Nappa Leather [#]
	Pure White Nappa Leather [#]

• = Standard, \bigcirc = Option, - = Not available.

Leather interior includes some Maztex material on selected high impact surfaces.

GSX	Takami
_	
_	
_	
_	
_	
_	
_	
	О



Interior

7-inch multi-information me	ter display	
Air-conditioning (three zone climate control) with independent rear control & vents (2nd row)		
Ambient temperature display	/	
Cabin headliner (black)		
Cargo area 12 volt power ou	tlet	
Centre armrest console		
Critical function warning ligh	ts/chimes	
Cupholders		
Door bottle holders (front ar	nd rear)	
Heated steering wheel functi	on	
Instrument panel light dimm	er	
Interior illumination:	Cargo room lamp	
	Cargo room (LED)	
	Entry system with delayed fade	
	Glovebox illumination (LED)	
	Map reading spot lamps (incandescent)	
	Map reading spot lamps (LED)	
	Ambient lighting (LED)	
	Power window switches	
Leather-wrapped:	Gear shift knob	
	Steering wheel	
One touch (up and down) power windows (all)		
Overhead sunglass storage box		
Rear door window sunshade		
Rear-view mirror (frameless) with auto dimming function		

• = Standard, - = Not available.

GSX	Takami
_	
_	
_	
_	
_	
_	



Interior (Cont.)

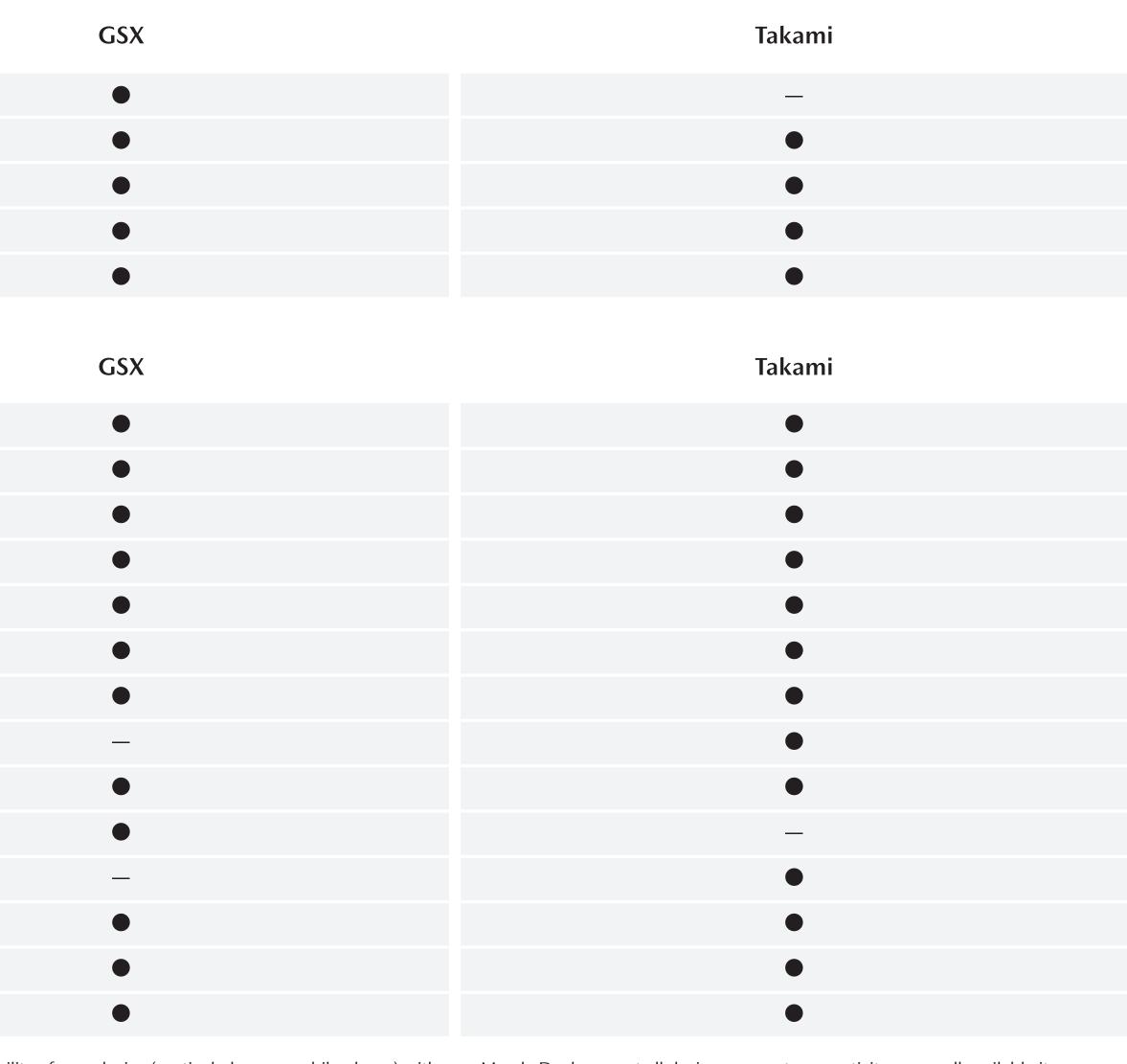
Rear-view mirror with auto dimming function
Tachometer and electronic odometer/tripmeter
Tilt and telescopic adjustable steering wheel
Trip computer
Vanity mirrors (front) with illumination

Infotainment

8-inch full colour touchscreen display (MZD Connect)
AM/FM tuner
Apple CarPlay [™] and Android Auto ^{™ §}
Auxiliary-audio input jack (3.5mm mini-stereo)
Bluetooth [®] hands-free phone and audio capability [§]
Internet radio integration (Stitcher™ and Aha™)
Multi-function commander control
Premium Bose [®] 273 watt amplifier and speakers
Satellite navigation
Speakers (6)
Speakers (10)
Steering wheel-mounted audio controls
USB-audio input ports (iPod [®] compatible)
Voice activation and control

• = Standard, - = Not available.

§ Please check the compatibility of your device (particularly your mobile phone) with your Mazda Dealer as not all devices support connectivity or use all available items. Visit www.mazdahandsfree.co.nz or consult your Mazda Dealer for further information.



Safety and Security

360° View Monitor [†]		
Active Bonnet		
Active Driving Display (windscreen-projected) [†]		
Adaptive Front-lighting System (AFS) [†]		
Adapative LED Headlamps (ALH) [†]		
Advanced (proximity) keyless entry		
Advanced keyless push-button engine start		
Advanced Smart City Brake Support - Forward/Reverse (ASCBS-F/R) with front night-time pedestrian detection [†]		
Airbags SRS:	Front (driver and passenger)	
	Side (front)	
	Curtain (front and rear)	
Anti-lock Braking System (ABS) [†]		
Automatic Door Lock (ADL)		
Blind Spot Monitoring (BSM) [†]		
Brake Override System (BOS) [†]		
Childproof rear door locks		
Child restraint anchorage points:	ISOFIX (x2)	
	Top tether (x5)	
Driver Attention Alert (DAA) [†]		
Dynamic Stability Control (DSC) [†]		
Electronic Brake-force Distribution	(EBD) [†]	
Emergency Brake Assist (EBA) [†]		
Emergency Stop Signal (ESS) [†]		
Forward Obstruction Warning (FOW) [†]		

• = Standard, - = Not available.

GSX	Tamaki
_	
	—
_	

† Driver assist technology only and should not be used in place of skilled and safe driving practices. It is the driver's sole responsibility to monitor vehicle surroundings and conditions and comply with all applicable laws at all times.



Safety and Security (Cont.)

High Beam Control (HBC) [†]	
Intelligent Speed Assistance (ISA) [†]	
Lane-keep Assist System (LAS) ⁺	
Lane Departure Warning (LDW) [†]	
Left-hand-side convex (wide angle) exterior mirror	
Mazda Radar Cruise Control (MRCC) with Stop & Go function [†]	
Off-Road Traction Assist [†]	
Parking sensors (front and rear) [†]	
Rear Cross Traffic Alert (RCTA) [†]	
Reversing camera [†]	
Roll Stability Control (RSC) [†]	
Seat-belts (front) with pretensioners, load-limiters and height adjustable shoulder anchorages	
Seat-belts (second row) with prerensioners and load-limiters	
Smart Brake Support (SBS)	
Traction Control System (TCS) ⁺	
Trailer Sway Control (TSC) [†]	
Traffic Sign Recognition (TSR) [†]	
Tyre Pressure Monitoring System (TPMS) ⁺	

• = Standard, - = Not available.

GSX	Takami

† Driver assist technology only and should not be used in place of skilled and safe driving practices. It is the driver's sole responsibility to monitor vehicle surroundings and conditions and comply with all applicable laws at all times.







MAZDA ON CALL ROADSIDE ASSISTANCE YEAR

MAZDACARE

Mazdacare^{*} is a comprehensive programme designed to make owning your new CX-8 as worry-free as possible.

3 YEAR/100,000 KILOMETRE SERVICING AT NO EXTRA COST[^]

Your new CX-8 includes 3 years or 100,000km (whichever occurs first) of Mazdacare Genuine Mazda Scheduled Servicing at no extra cost. Each service is carried out by a Mazda factory-trained Service Specialist using the latest in vehicle diagnostic equipment, to help maintain optimum driving performance and protect your investment.

5 YEAR/UNLIMITED KILOMETRE NEW VEHICLE WARRANTY[†]

The quality built into your new CX-8 is backed by a 5 year, unlimited kilometre manufacturer's warranty.

5 YEAR/UNLIMITED KILOMETRE MAZDA ON CALL ROADSIDE ASSISTANCE

Included in your Mazdacare cover is the back-up and motoring support offered through Mazda On Call. Whether it's a flat battery, keys locked in vehicle, accident support or a flat tyre, we've got you covered, anywhere, day or night, any time of the year. Our support centres are ready to help with any advice you may need. Call 0800 800 626.

For more information on Mazdacare, go to mazda.co.nz/services/mazdacare

• 3 year/unlimited kilometre Comprehensive New Vehicle Warranty (Years 1 - 3).

• 2 year/unlimited kilometre Major Component and Safety System Warranty (Years 4 & 5).

• 5 year/unlimited kilometre Corrosion and Anti-Perforation Warranty.

^{*} Your Mazdacare support programme is effective from the date of first registration.

[^] Mazda New Zealand covers all routine service maintenance costs including parts, lubricants and labour for the duration of the programme when service is performed by an authorised Mazda Dealer.

⁺ Visit mazda.co.nz/passenger-vehicle-warranty to see full disclosure of items covered by the 5 year/unlimited km New Passenger Vehicle Warranty.











Published May 2020. MZ4900620 For further information visit mazda.co.nz

All care is taken to ensure the accuracy of this brochure at the time of publication. Specifications, features and model availability may vary from Dealer to Dealer and may change without notice. Please refer to mazda.co.nz or consult your Mazda Dealer prior to placing an order to ascertain current information on model availability, specification, options, features and prices. Mazda Motors of New Zealand Limited will not be liable for any loss arising from the information in this brochure, whether in negligence or otherwise. Mazda Motors of New Zealand Limited, PO Box 132057, Sylvia Park, Auckland 1644.