MAZDAMX-5



CONTENTS

03 – Introduction

04 – Safety

05 – Interior Design

06 – Colours and Trim

07 – Roadster Limited

08 – RF Limited

09 – Specifications

18 – Mazdacare


19 – Contact





AT ONE WITH THE ROAD

Lighter and more streamlined than ever, MX-5 captures Mazda's signature Kodo Design philosophy in its most exciting form. 'Jinba Ittai' – the philosophy of 'horse and rider as one' – can be felt in the ultra-responsive handling and enhanced feeling of balance and control as a result of perfect 50:50 front to rear weight distribution. Lean, muscular lines capture the moment energy becomes motion, while the uncluttered interior is designed to feel like an extension of the driver. As the world's most popular lightweight sports car for over two decades, iconic Mazda MX-5 excites every sense like only a true roadster can.



SAFETY NEVER TAKES A BACK SEAT

Mazda MX-5 is just as focused on delivering an exhilarating drive as it is maximising safety. i-Activsense safety technologies come standard across the range; including Traffic Sign Recognition (TSR)[†] which detects speed limit, no entry and stop signs then displays them to you, Rear Cross Traffic Alert (RCTA)[†] which helps you safely reverse out of parking spaces by alerting you to cars coming from either side, as well as a reversing camera. Also included are Advanced Smart City Brake Support – Forward/Reverse (ASCBS-F/R)[†] which monitors vehicles in front and behind to assess the possibility of a collision, and Adaptive LED Headlamps (ALH) which automatically adjust their brilliance as road conditions change.



† Driver assist technology only. It should not be used in place of skilled and safe driving practices. It is the driver's sole responsibility to monitor vehicle surroundings and conditions and comply with all applicable laws at all times.




COMMAND THE ROAD AHEAD

Mazda MX-5 is the epitome of the driver's car, giving you the feeling of being at one with the vehicle. Interior panels envelop the driver for a sport-luxe feel in the cockpit. Sink into the artfully designed seats and adjust the telescopic steering wheel for a truly bespoke driving experience. With MZD Connect, Mazda MX-5 becomes an extension of your smartphone, with Bluetooth as well as Apple CarPlay™ and Android Auto™ as standard. In addition, the MX-5 includes a premium 9-speaker Bose® sound system, featuring a subwoofer and driver's side headrest speakers.



STUNNING IN EVERY COLOUR

Take your pick from the range of colours and wheels, all beautifully matched to the bold exterior of Mazda MX-5.





Snowflake White Pearl Mica



Polymetal Grey Metallic



Deep Crystal Blue Mica



Soul Red Crystal Metallic[^]




Machine Grey Metallic[^]



Jet Black Mica



17-inch Bright Silver Alloy Wheel



Black Leather Trim#

[#] Leather interior includes some Maztex material on selected high impact surfaces.





MAZDA MX-5 ROADSTER LIMITED

- Cloth soft-top (black)
- 17-inch Bright Silver Alloy Wheels with 205/45 tyres
- LED Headlamps with auto on/off function
- Daytime running lights (LED)
- Power mirrors (body coloured with heating function)
- Rain-sensing wipers
- Body-coloured upper-door panels
- Seat trim: Black Leather#
- Front seats with: heating function

- Auto-dimming rear-view mirror
- Climate control air-conditioning
- 7-inch touchscreen display (MZD Connect)
- Apple CarPlay™ (wireless or USB)§
- Android Auto™ (USB)§
- Bluetooth® hands-free phone and audio capability§
- Premium Bose® 203 watt amplifier with 9 speakers
- Satellite navigation

- Keyless entry (advanced proximity)
- Parking sensors (rear)
- i-Activsense safety technologies[†]:
 - Advanced Smart City Brake Support – Forward/Reverse (ASCBS-F/R)
 - Adaptive LED Headlamps (ALH)
 - Lane Departure Warning (LDW)
 - Traffic Sign Recognition (TSR)
 - Driver Attention Alert (DAA)

POWERTRAIN

SKYACTIV-G

- 2.0 litre in-line 4 cylinder 16 valve DOHC SV-T petrol engine
- Drivetrain: RWD

- Limited-slip differential
- Fuel consumption (combined): 6.8L/100km*
- Max power: 135kW @ 7,000rpm
- Max torque: 205Nm @ 4,000rpm
- Transmission: 6-speed Manual



MAKE SOME NOISE

Jointly developed with Bose, the premium 9-speaker audio system produces stunning comfortable, even when the top is down. quality even with the top down.



THE HOT SEAT

Heated seats keep you warm and



DAZZLING BY DESIGN

LED headlamps with auto/off function complement the bold front styling. Adaptive LED Headlamps (ALH) automatically adjust to the environment and traffic conditions for enhanced visibility in low light.

† i-Activsense, other safety technologies and driver-assistance features do not replace the driver's judgement, and should not be used in place of skilled and safe driving practices. It is the driver's sole responsibility to monitor vehicle surroundings and conditions and comply with all applicable laws at all times. # Leather interior includes some Maztex material on selected high impact surfaces. § Please check the compatibility of your device (particularly your mobile phone) with your Mazda Dealer as not all devices support connectivity or use all available items. *Fuel consumption figures are based on ADR 81/02 test results. They are useful in comparing the fuel consumption of different vehicles. They may not be the fuel consumption achieved in practice. This will depend on traffic and road conditions and how the vehicle is driven.





MAZDA MX-5 RF LIMITED

- Body-coloured retractable roof (electronic)
- 17-inch Bright Silver Alloy Wheels with 205/45 tyres
- LED Headlamps with auto on/off function
- Daytime running lights (LED)
- Power mirrors (body coloured with heating function)
- Rain-sensing wipers
- Body-coloured upper-door panels
- Seat trim: Black Leather#

- Front seats with: heating function
- Auto-dimming rear-view mirror
- Climate control air-conditioning
- 7-inch touchscreen display (MZD Connect)
- Apple CarPlay™ (wireless or USB)§
- Android Auto™ (USB)§
- Bluetooth® hands-free phone and audio capability §
- Premium Bose® 203 watt amplifier with 9 speakers
- Satellite navigation

- Keyless entry (advanced proximity)
- Parking sensors (rear)
- i-Activsense safety technologies[†]:
 - Advanced Smart City Brake Support – Forward/Reverse (ASCBS-F/R)
 - Adaptive LED Headlamps (ALH)
 - Lane Departure Warning (LDW)
 - Traffic Sign Recognition (TSR)
- Driver Attention Alert (DAA)

POWERTRAIN

SKYACTIV-G

- 2.0 litre in-line 4 cylinder 16 valve DOHC SV-T petrol engine
- Drivetrain: RWD
- Limited-slip differential (MT only)
- Fuel consumption (combined): 6.9L/100km* (Manual) or 7.2L/100km* (Auto)
- Max power: 135kW @ 7,000rpm
- Max torque: 205Nm @ 4,000rpm
- Transmission: 6-speed Manual (Skyactiv-MT) or 6-speed Auto



BETWEEN THE LINES

Lane Departure Warning (LDW) alerts you One of the world's fastest roof opening if you accidently stray from your lane.



TOUCH THE SKY

and closing times, all with the push of a button.



NO KEY REQUIRED

Advanced keyless entry means as long as you're carrying the remote locking unit, you enter just by pressing a button on either front door.

† i-Activsense, other safety technologies and driver-assistance features do not replace the driver's judgement, and should not be used in place of skilled and safe driving practices. It is the driver's sole responsibility to monitor vehicle surroundings and conditions and comply with all applicable laws at all times. # Leather interior includes some Maztex material on selected high impact surfaces. § Please check the compatibility of your device (particularly your mobile phone) with your Mazda Dealer as not all devices support connectivity or use all available items. *Fuel consumption figures are based on ADR 81/02 test results. They are useful in comparing the fuel consumption of different vehicles. They may not be the fuel consumption achieved in practice. This will depend on traffic and road conditions and how the vehicle is driven.

Powertrain		2.0L I4 Petrol Roadster	2.0L I4 Petrol RF	
Bore and stroke (mm)		83.5 x 91.2	83.5 x 91.2	
Compression ratio		13.0:1	13.0:1	
Drivetrain		RWD	RWD	
Emissions standard		Euro stage V	Euro stage V	
Engine capacity (cc)		1,998	1,998	
Engine type		2.0 litre in-line 4 cylinder 16 valve DOHC S-VT petrol (Skyactiv-G) engine	2.0 litre in-line 4 cylinder 16 valve DOHC S-VT petrol (Skyactiv-G) engine	
Fuel consumption (I/100km)*:	Manual (combined)	6.8	6.9	
	Manual (extra urban)	5.5	5.6	
	Manual (urban)	9.1	9.2	
	Auto (combined)		7.2	
	Auto (extra urban)		5.6	
Auto (urban)			10.0	
Fuel system		Electronic direct injection	Electronic direct injection	
Fuel tank capacity (litres)		45	45	
Gear ratio – Manual/Auto:	1st	5.087 / —	5.087 / 3.538	
	2nd	2.991 / —	2.991 / 2.060	
	3rd	2.035 / —	2.035 / 1.404	
	4th	1.594 / —	1.594 / 1.000	
	5th	1.286 / —	1.286 / 0.713	
	6th	1.000 / —	1.000 / 0.582	
	Reverse	4.696 / —	4.696 / 3.168	
	Final drive	2.866 / —	2.866 / 3.583	

^{*} Fuel consumption figures are based on ADR 81/02 test results. They are useful in comparing the fuel consumption of different vehicles. They may not be the fuel consumption achieved in practice. This will depend on traffic and road conditions and how the vehicle is driven.

Powertrain		2.0L 14 Petrol Roadster	2.0L I4 Petrol RF
Maximum power (kW @ rpm)		135 @ 7,000	135 @ 7,000
Maximum torque (Nm @ rpm)		205 @ 4,000	205 @ 4,000
Recommended fuel		Premium unleaded (95RON or higher)	Premium unleaded (95RON or higher)
Throttle control		Electronic (drive-by-wire)	Electronic (drive-by-wire)
Transmission:	Manual	6-speed (Skyactiv-MT)	6-speed (Skyactiv-MT)
	Auto	_	6-speed
Chassis and Powertrain Techn	ologies	Roadster Limited	RF Limited
Automatic transmission drive selection		_	
Automatic transmission kickdown switch		_	
Double-pinion electric power assist steering			
Hill Launch Assist (HLA)			

Limited-Slip Differential (Manual only)		
Paddle shift gear control (Auto only)		
Skyactiv-Body		
Skyactiv-Chassis		
Model Availability	Roadster Limited	RF Limited

	i i o de ci / tvanabine		readate. Ellinea	
	2-seat Convertible:	2.0L I4 Petrol RWD / 6-speed Manual		
	2.0L I4 Petrol RWD / 6-speed Automatic			

 \bullet = Standard, — = Not available.

Chassis		Roadster Limited	RF Limited
Brake diameter (mm):	Front	280	280
	Rear	280	280
Brake type:	Front	Ventilated disc	Ventilated disc
	Rear	Solid disc	
Suspension:	Front	Double wishbone	Double wishbone
	Rear	Multi-link	Multi-link
Turning circle kerb to kerb (m)		9.4	
Tyre size		205/45 R17	205/45 R17
Tyre index		84W	84W
Wheel size		17 x 7.0 J	17 x 7.0 J
Wheel type		Alloy	Alloy

Weight and Capacities		Roadster Limited	RF Limited
Cargo room volume (litres)		130	127
Kerb weight (kg):	2.0L I4 Petrol RWD / 6-speed Manual	1,058	1,107
	2.0L I4 Petrol RWD / 6-speed Automatic		1,134

⁻ = Not available.

Dimensions		Roadster Limited	RF Limited
Ground clearance laden (mm)		135	135
Ground clearance unladen (mm)		150	150
Overall length (mm)	Overall length (mm)		3,915
Overall width (mm)	Overall width (mm)		1,735
Overall height (mm)		1,230	1,235
Track (mm):	Front	1,495	1,495
	Rear	1,505	1,505
Wheelbase (mm)		2,310	2,310

Seats		Roadster Limited	RF Limited
Seat trim:	Black Leather#		
Front seats with:	Heating function		
	Rake and slide adjustment		
	Tilt adjustment (driver)		

 $[\]bullet$ = Standard, — = Not available.

Leather interior includes some Maztex material on selected high impact surfaces.

Exterior	Roadster Limited	RF Limited
Daytime running lights (LED)		
Door handles (body coloured)		
Dual exhaust extensions (chrome-finish)		
Front and rear bumpers (body coloured)		
Green-tinted windscreen, side and rear windows		
Headlamps (LED)		
Headlamps auto on/off function		
Power mirrors		
Power mirrors (heated)		
Power windows		
Retractable hard-top (body-coloured, electronic)	_	
Soft-top (cloth)		_
Tail-lamps (LED)		
Window demister (rear)		
Wipers (front) 2-speed with rain-sensing function		

 $[\]bullet = Standard, --= Not available.$

Interior		Roadster Limited	RF Limited
Air-conditioning (climate control)			
Ambient temperature display			
Critical function warning lights	/chimes		
Cruise control			
Cupholders			
Instrument panel light dimmer			
Interior illumination:	Entry system with delayed fade		
	Map reading spot lamps		
	Power window switch		
Leather-wrapped:	Gear shift knob		
	Handbrake handle		
	Steering wheel		
One touch (down) power wind	lows		
Puncture repair kit			
Rear-view mirror with auto dim	nming function		
Stainless steel scuff plates			
Tachometer and electronic odometer/tripmeter			
Tilt and telescopic adjustable steering wheel			
Trip computer [^]			
Vanity mirrors			

 $[\]bullet = Standard, --= Not available.$

[^] Trip computer displays current and average fuel consumption, distance to empty and average vehicle speed.

Infotainment	Roadster Limited	RF Limited
7-inch full colour touch screen display (MZD Connect)		
AM/FM tuner		
Apple CarPlay™ (wireless or USB)§		
Android Auto™ (USB)§		
Auxiliary-audio input jack (3.5mm mini-stereo)		
Bluetooth® hands-free phone and audio capability§		
Internet radio integration (Stitcher™ and Aha™)		
Multi-function commander control		
Premium Bose® 203 watt amplifier and speakers		
Radio Data System (RDS) programme information		
Satellite navigation		
Speakers (9)		
Steering wheel-mounted audio controls		
USB-audio input port (iPod compatible)		
Voice activation and control		

 $[\]bullet =$ Standard, - =Not available.

§ Please check the compatibility of your device (particularly your mobile phone) with your Mazda Dealer as not all devices support connectivity or use all available items.

Visit www.mazdahandsfree.co.nz or consult your Mazda Dealer for further information.

Safety and Security		Roadster Limited	RF Limited
Adaptive LED Headlamps (A	Adaptive LED Headlamps (ALH)		
Airbags SRS:	Front		
	Side		
Anti-lock Braking System (A	BS) [†]		
Blind Spot Monitoring (BSM	$\mathbf{I})^{\dagger}$		
Driver Attention Alert (DAA	(A)		
Dynamic Stability Control ([OSC) [†]		
Electronic Brake-force Distri	ibution (EBD)†		
Emergency Brake Assist (EBA	$(A)^{\dagger}$		
Emergency Stop Signal (ESS)) †		
Engine immobiliser			
High mount stop lamp			
Hill Launch Assist (HLA)†			
Intrusion-minimising brake	pedal		
Keyless entry (advanced pro	eximity)		
Keyless push-button engine	Keyless push-button engine start		
Lane Departure Warning (LDW) [†]			
Parking sensors (rear)			
Rear Cross Traffic Alert (RC)	ΓA) [†]		
Remote central locking (2 tr	ansmitters)		

 $[\]bullet$ = Standard, — = Not available.

[†] Driver assist technology only. It should not be used in place of skilled and safe driving practices. It is the driver's sole responsibility to monitor vehicle surroundings and conditions and comply with all applicable laws at all times.

Safety and Security	Roadster Limited	RF Limited
Advanced Smart City Brake Support - Forward/Reverse (ACSBS-F/R) [†]		
Reversing camera		
Seat-belt warning		
Seat-belts 3-point lap-sash		
Seat-belts (front) with pretensioners and load-limiters		
Side impact door beams		
Traction Control System (TCS) [†]		
Traffic Sign Recognition (TSR) [†]		
Tyre Pressure Monitoring System (TPMS)†		

 $[\]bullet =$ Standard, - =Not available.

[†] Driver assist technology only. It should not be used in place of skilled and safe driving practices. It is the driver's sole responsibility to monitor vehicle surroundings and conditions and comply with all applicable laws at all times.

GENUINE SCHEDULED YEAR SERVICING



5 MAZDA ON CALL
ROADSIDE
YEAR ASSISTANCE

MAZDACARE

Mazdacare* is a comprehensive programme designed to make owning your new MX-5 as worry-free as possible.

3 YEAR/100,000 KILOMETRE SERVICING AT NO EXTRA COST

Your new MX-5 includes 3 years or 100,000km (whichever occurs first) of Mazdacare Genuine Mazda Scheduled Servicing at no extra cost. Each service is carried out by a Mazda factory-trained Service Specialist using the latest in vehicle diagnostic equipment, to help maintain optimum driving performance and protect your investment.

5 YEAR/UNLIMITED KILOMETRE NEW VEHICLE WARRANTY[†]

The quality built into your new MX-5 is backed by a 5 year, unlimited kilometre manufacturer's warranty.

- 3 year/unlimited kilometre Comprehensive New Vehicle Warranty (Years 1 3).
- 2 year/unlimited kilometre Major Component and Safety System Warranty (Years 4 & 5).
- 5 year/unlimited kilometre Corrosion and Anti-Perforation Warranty.

5 YEAR/UNLIMITED KILOMETRE MAZDA ON CALL ROADSIDE ASSISTANCE

Included in your Mazdacare cover is the back-up and motoring support offered through Mazda On Call. Whether it's a flat battery, keys locked in vehicle, accident support or a flat tyre, we've got you covered, anywhere, day or night, any time of the year. Our support centres are ready to help with any advice you may need. Call 0800 800 626.

For more information on Mazdacare, go to mazda.co.nz/services/mazdacare

^{*} Your Mazdacare support programme is effective from the date of first registration.

[^] Mazda New Zealand covers all routine service maintenance costs including parts, lubricants and labour for the duration of the programme when service is performed by an authorised Mazda Dealer.

[†] Visit mazda.co.nz/passenger-vehicle-warranty to see full disclosure of items covered by the 5 year/unlimited km New Passenger Vehicle Warranty.









For further information visit: www.mazda.co.nz/cars/mx-5

All care is taken to ensure the accuracy of this brochure at the time of publication. Specifications, features and model availability may vary from Dealer to Dealer and may change without notice. Please refer to mazda.co.nz or consult your Mazda Dealer prior to placing an order to ascertain current information on model availability, specification, options, features and prices. Mazda Motors of New Zealand Limited will not be liable for any loss arising from the information in this brochure, whether in negligence or otherwise. Mazda Motors of New Zealand Limited, PO Box 132057, Sylvia Park, Auckland 1644.

Published January 2021. MZ4900631.