



ECLIPSE CROSS PHEV



» FULLY CHARGED

Chargeable at home or in the city, the new

Eclipse Cross PHEV is designed to complement
your busy lifestyle. Capable of both emissions-free
city commuting and long-distance road trips it
brings together the best of both worlds.

» CONNECTED

Eclipse Cross PHEV offers intuitive, intelligent features that provide connectivity, safety and efficiency beyond those you would expect in an SUV.

» LOOK CLOSELY

Following the design evolution of the front grille, lights and sculptured rear of the *Eclipse Cross*, discreet PHEV badging and unique machine-finished 18-inch alloy wheels identify it as something special.



» MODEL SHOWN ECLIPSE CROSS PHEV VRX in White Diamond.







» MODEL SHOWN Eclipse Cross PHEV VRX in White Diamond.



» (ABOVE) REGENERATIVE BRAKING Regenerative braking uses kinetic energy to charge the drive battery when the accelerator is released and while the brake pedal is being pressed.



CHARGING AT HOME
Fully charge your Eclipse Cross PHEV overnight with
an ordinary 3 pin plug.

At the heart of the PHEV energy system is the dash-mounted 8-inch touchscreen, displaying the car's drive modes and energy flow.

You can use the energy flow information on screen to simply monitor the vehicle's efficiency and performance. You can keep the charge in the battery using the Battery Save Mode. You can use the petrol engine to fill the battery with Battery Charge Mode and to further increase the efficiency of the vehicle's operation, select Eco Mode.

Chargeable at home from a normal electric plug or from public EV fast-chargers in the city, the Eclipse Cross PHEV is capable of completing your daily commute of up to 55kms' without using any petrol at all. That's zero fuel and zero emissions. Should you need to go further, the 2.4L petrol engine seamlessly combines to give you a range of up to 650kms'. On the drive, the two energy systems work in tandem to deliver exceptional fuel economy of just 2.1L per 100kms'.

^{*}Fuel economy and range figures are based on the ADR 81/02 test for combined urban/extra urban driving. Fuel economy & CO2 figures are calculated to WLT-3P. Please note that actual on-road fuel consumption will vary depending on traffic conditions, vehicle load and the individuals' driving styles.



Light up the night

AN SUV THAT MATCHES YOUR ACTIVE LIFESTYLE.





While the new Eclipse Cross PHEV is an SUV designed to take you out to the countryside, it's right at home in the city too. Its sharp distinctive contours and bold lines dramatically define its body shape, while inside you'll appreciate the luxurious leather-appointed cabin* (VRX only) designed to provide a premium driver experience. Reversing Camera, Forward Collision Mitigation, 7 Airbags and Pedestrian Approach Warning are just a

few of a vast suite of intelligent driver aids that combine to give you confidence and keep everyone safer.

Above you, the integrated dual sunroof
(VRX only) floods the cabin with ambient
light, while smartphone connectivity
brings all your music, navigation and
communication onto the 8-inch touchscreen.
Bluetooth™ hands-free with voice activation
can be operated without distraction with the
controls on the steering wheel.





- » HEATED LUXURY SEATS
 VRX offers leather-appointed heated seats throughout.
- 18-INCH ALLOY WHEELS Machine-finished 18-inch alloy wheels come as standard.

*Finishes specified as leather-appointed contain a combination of genuine leather and man-made materials.



Technically speaking

EFFICIENTLY DELIVERING YOU AND YOUR GEAR TO THE START OF YOUR NEXT ADVENTURE IS WHAT NEW ECLIPSE CROSS PHEV WAS MADE FOR.

Onboard, a full suite of intuitive driving technologies have got your back.
On the open road or in heavy traffic,
Adaptive Cruise Control will match your speed to that of the vehicle in front of you for smooth driving. Forward Collision Mitigation stays constantly focused on the road ahead and reacts to oncoming hazards, bringing you to a complete stop if necessary.





The Super All-Wheel Control system provides superior levels of grip by balancing torque and brakeforce between all four wheels while ABS brakes arrest even the slightest loss of adhesion under heavy braking.

Meanwhile, the intuitive energy system of the Eclipse Cross PHEV allows you to drive just as you would a normal car or get

intimately involved in monitoring the drive modes that show how the battery, electric motors and petrol engine are working together. You can select Eco Mode to increase the vehicles efficiency or switch to EV Priority Mode to deliver zero emissions instantly.











Settle into the cabin and you'll instantly feel generously supported by the heated leather-appointed seats (VRX only).

Looking around, you'll be taken with how a car as technically advanced as this can feel so welcoming and normal.

Everything you need to take you on your adventures is right there at your fingertips and so logically and beautifully laid out. Push the start button and in that instant you become the centre of attention. All you'll hear is the surprising silence of the twin electric motors, be assured a galaxy of technology has just silently linked together to take care of your every command.

Deep within the rigid high-tensile shell, 7 airbags report for duty as camera and laser systems pair to monitor your surroundings and the road ahead.





» MODEL SHOWN Eclipse Cross PHEV VRX in White Diamond.

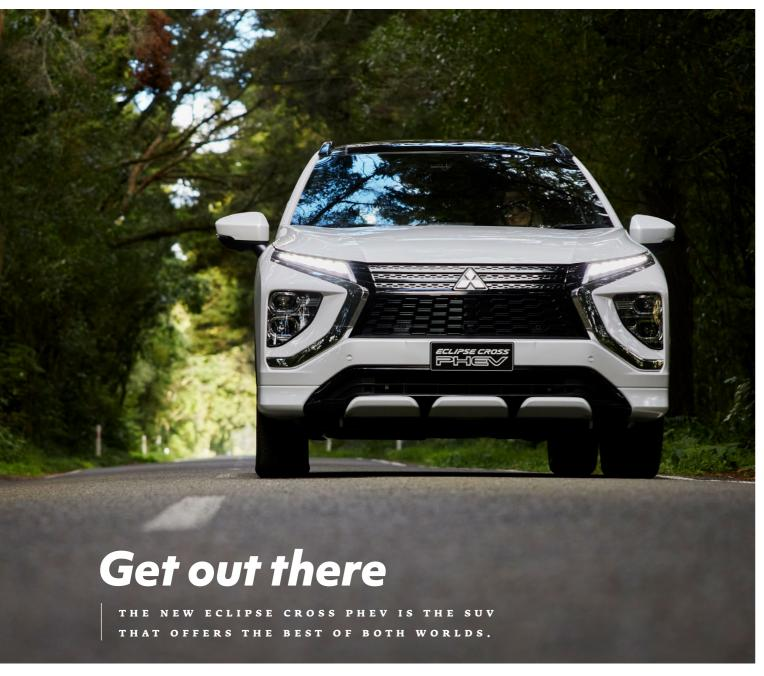
Eclipse Cross PHEV is as uncompromising on efficiency as it is on safety. The minute you open the door, it sets in motion a protection system that not only looks after you and your passengers, but also those outside the car too.

Multiple exterior cameras not only offer you a view of what's happening directly behind, but all around you, which is displayed on the Multi-Around View Monitor (VRX only) at the centre of the dash.

Because the EV Priority mode is so quiet, all models use a Pedestrian Approach Warning System to alert pedestrians of your presence in busy areas. While driving, the Heads Up Display system (VRX only) projects critical driver information onto a screen directly in your line of sight, allowing you to keep your eyes on the road ahead.



» SAFETY FROM EVERY ANGLE The Multi-Around View Monitor gives you a bird's-eye view for safety in tight spaces (VRX only).



The Eclipse Cross PHEV can charge at home overnight with a normal 3-pin plug. It can take you on your daily commute without using a drop of fuel with its twin electric motors, and yet still take you and your gear out to the edge of adventure, harnessing its powerful 2.4L petrol engine.

With a push of a button, you can activate the enhanced road-holding capabilities with four AWD driving modes which » MODEL SHOWN Eclipse Cross PHEV VRX in White Diamond.

balances the torque and brakeforce for better stability and control.

Despite its extraordinary technological talents, there's purposefully nothing sci-fi or complicated about it.

Eclipse Cross PHEV is designed to deliver a normal, everyday driving experience to the owner.

It's not the future, its today. So get out there.





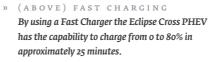
- (LEFT) ON-DEMAND AWD
 With AWD driving modes (Tarmac/Gravel/
 Snow/Normal) you'll keep traction, whatever
 the conditions.
- (BELOW LEFT) ONE-TOUCH START
- No keys required. Just one press starts and stops the vehicle.
- » (BELOW) BETTER VISIBILITY Daytime Running LEDs look smart and help other drivers see you.



Features at a glance

ECLIPSE CROSS PHEV BRINGS YOU SMART FEATURES TO KEEP YOU IN CONTROL, RELAXED AND COMFORTABLE.





- » (ABOVE RIGHT) HEAD-UP
- Critical driver information is projected onto a screen directly in your line of sight, allowing you to keep your eyes on the road. (VRX only).
- » (RIGHT) DUAL SUNROOF Eclipse Cross PHEV VRX comes with an integrated Dual Sunroof so natural light floods the cabin.








» MODEL SHOWN Eclipse Cross PHEV VRX.

Detailing.





» Eclipse Cross PHEV VRX in White Diamond.

Eclipse Cross PHEV

XLS HAS THE SIGNATURE ECLIPSE CROSS STYLE WITH THE SMART PHEV TECHNOLOGY AND EFFICIENCY, VRX ADDS REAL LUXURY. BOTH MODELS OFFER THE SAFETY AND DRIVING EXPERIENCE OF ALL-WHEEL DRIVE.



» Eclipse Cross PHEV XLS » High Grade Cloth with synthetic leather trim.

Eclipse Cross PHEV VRX Black or Light Grey Leather-Appointed Trim.

AWD PETROL XLS AT A GLANCE:

- + Super All Wheel Control (S-AWC)
- + Up to 650km Combined Range'
- + 2.1L / 100km Fuel Economy
- + 55km EV Range
- + 5-Star ANCAP Safety
- + 8-Inch Smartphone Link Display Audio System
- + Rear Parking Sensors
- + Adaptive Cruise Control
- + 18-Inch Alloy Wheels
- + Rear View Camera
- + Forward Collision Mitigation
- + Dual-Zone Climate Control
- + Keyless Operating System with Push-Button Start
- + Dusk-Sensing LED Headlamps
- + Heated Front Seats
- + Lane Departure Warning

AWD PETROL VRX INCLUDES ALL XLS FEATURES PLUS:

- + Leather-Appointed Interior with Front Seat Power Assist
- + Multi-Around View Monitor
- + Front and Rear Parking Sensors
- + Dual Sunroof
- + Heated Steering Wheel
- + Heated Front and Rear Seats
- + Black Interior Headlining
- + Head-Up Display
- + Auto-Dimming Interior Mirror
- + Power Remote Tailgate
- + 1500W Power Outlet

^{*}Fuel economy and range figures are based on the ADR 81/02 test for combined urban/extra urban driving. Fuel economy figures are calculated to WLT-3P. Please note that actual on-road fuel consumption will vary depending on traffic conditions, vehicle load and the individuals' driving styles.

Specifications

ENGINE		
PETROL ENGINE	2.	4L
MAX POWER	94kW @ 4500RPM	
MAX TORQUE	199Nm @ 4500RPM	
ELECTRIC MOTORS	2x Permanent Magnet Synchronous	
MAX POWER FRONT / REAR	60kW / 70kW	
MAX TORQUE FRONT / REAR	137Nm / 195Nm	
ALL ELECTRIC RANGE (KM)	Up to 55 KM*	
FUEL CONSUMPTION	2.1 L/100 KM*	
CO ₂	47 G / KM*	
TRANSMISSION		
	Tuin Motor sIVD with Outland Dated Fusing Fusing	out / Davellal Hubvid Moda / Savine Hubvid Moda / FVI Moda
TRANSAXEL TYPE	Twin-Motor 4WD with Optional Petrol Engine Engagement (Parallel Hybrid Mode/Series Hybrid Mode/EV Mode)	
AWD SYSTEM	Super All Wheel Control (S-AWC) with AWD Driving Modes (Tarmac/Gravel/Snow/Normal/Eco)	
REGENERATIVE BRAKING MODE – GEAR LEVER AND PADDLE-SHIFT ACTIVATED	6 Stages	
SHIFT LEVER	Self-Centralising with Park Brake Button – Reverse, Neutral, Drive & Regenerative Braking Functions	
FUEL & BATTERY SYSTEM		
fuel tank size / fuel type	45 L / Petrol 91	
BATTERY TYPE / VOLTAGE / RATED CAPACITY	Lithium-ion / 300 V / 13.8 kWh	
CABLES	Mode 2 – Type 2 Cable with CCID Protector with 10 Amp Plug, Mode 3 – Type 2 to Type 2 Cable	
CHARGING	AC (Type 2) Charging with DC Fast Charging Capability (CHADeMO)	
SAFETY FEATURES		
AIRBAGS	Driver, Passenger, Side, Curtain & Driver's Knee	
BRAKING SAFETY SYSTEM	4-Wheel ABS with EBD & ASC	
SMART BRAKE & BRAKE ASSIST	All Models	
ACTIVE TRACTION CONTROL & HILL START ASSIST	All Models	
REVERSING CAMERA INTEGRATED WITH TOUCHSCREEN	All Models	
MULTI AROUND VIEW MONITOR SYSTEM WITH 4 CAMERAS	-	Yes
PARKING SENSORS	Rear Only	Front & Rear
FRONT SEATBELTS WITH WARNING LAMP & BUZZER	3-Point with ELR x2, Pretensioner, Force Limiter & Adjustable Belt Anchor	
2ND ROW SEAT BELTS	3-Point with ELR, Pretensioner, Force Limiter x2, 3-Point Centre Belt with ELR x1	
CHILD SEAT RESTRAINTS	ISOFIX x2 on 2nd Row of Seats & Tether Anchor x3	
CHILD-PROOF LOCK ON REAR DOORS	All Models	
ADJUSTABLE SPEED LIMITER	All Models	
PEDESTRIAN APPROACH WARNING SYSTEM	All Models	
ADAPTIVE CRUISE CONTROL	All Models	
blind spot warning (with lane change assist)	All Models	
REAR CROSS TRAFFIC ALERT	All Models	
FORWARD COLLISION MITIGATION WITH PEDESTRIAN DETECTION	All Models	
head-up display (hud)	No	Yes
LANE DEPARTURE WARNING	All M	odels
WHEELS		
wheel type / tyres	18-Inch Alloy Wheel / 225/55R18	
JACK, TOOL SET & TYRE REPAIR KIT	All Models	
BRAKES		
BRAKES	16 Inch Discs, Ventilated on Froi	nt with Electric Type Park Brake
STEERING		
STEERING WHEEL	Leather-Covered with Adaptive Cruise, Speed Limiter, Audio & Phone Controls	Leather-Covered with Adaptive Cruise, Speed Limiter Audio & Phone Controls + Multi Around View Monito
		Yes

DULL SUMMODY LEADLANES LED with Manual Leveling with LED Deptine Running Light a LED Forg Langs WENDOWS RELIGION TO ALLOCATE LOOP RALES LOOP RALE		XLS	VRX
DUAL SURBOOF HEADLANSS LED with Manual Levelling with LED Depriment Panning Lights - LED for Lumps We see Notice Resort Function We see Notice Resort Function Whigh- Caster Clark with Lower Silver Gamine - Silver Slad Plate Roby Colour with Lower Silver Gamine - Silver Slad Plate Roby Colour With Lower Silver Gamine - Silver Slad Plate Roby Colour Kiny Slad Plate Roby Roby Slad Plate Roby Slad Plate Roby Roby Slad Plate Roby Roby Slad Plate Roby Slad Pl	EXTERIOR	122	V-3-2-
LED with Manual Levelling with LED Note Annual Levelling with LED Note Annual Levelling with Level Ye			Vac
Poor Branch Tailiant Poor Branch Tailian			
NOTE ALL IN INTEGRALS NOTE ALL LINE MOULDING RESPONSE AND AND ALL LINE MOULDING RESPONSE AND ALL LINE MOULDING AND			
MINDOOR MATCHES SOOR MANDELES Redy Colour with Lower Silver Carnish e Silver Sald Plate Redy Colour with Lower Class Riack Carnish e Silver Sald Plate Redy Colour with Lower Class Riack Carnish e Silver Sald Plate NYTERIOR SEAT TAIM FABRIC Migh-Grade Cloth with Symthetic Leather Trim Read of Silver Sald Plate Red of With Power Assisted Height, Till e Silder Heated with New Salder Red Silver Sald Plate Heated with New Salder Red Silver Sald Plate Heated with New Salder Red Silver Sald Plate Heated with New Power Assisted Height, Till e Silder Heated with New Salder Red Silver Salder Salder Salder Salder Red Silver Salder S		Integrated 9	
DOOR HANDLES Body Colour with Lower Silver Carnish & Silver Skild Plate Body Colour with Lower Gless Plate, Carnish & Silver Skild Plate Colour Key Skild Plate			<u> </u>
REAT TRAKE ARBRIC INTERIOR High-Crade Cloth with Synthetic Leather Trim REAT TRAKE ARBRIC High-Crade Cloth with Synthetic Leather Trim REAT TRAKE ARBRIC Histed with Power Assisted Height, Tilt o-Side NO ROUTE'S SEAT Hested with Annual Side or Recline a Size Height, Tilt o-Side NO ROUTE'S SEAT Hested with Annual Side or Recline a Size Height, Tilt o-Side Hested with Annual Side or Recline a Size Height, Tilt o-Side Hested with Annual Side or Recline a Size Height, Tilt o-Side Hested with Annual Side or Recline a Size Height, Tilt o-Side Hested with Power Assisted Hested Assisted Hested			
High-Crade Cloth with Synthetic Leather Trim	BUMPERS		Body Colour with Lower Gloss Black Garnish &
DEVICE'S SEAT Heated with Power Assisted Height, Tilt o Slide Heated with Manual Slide Recline Adjustment Heated with Power Assisted Height, Tilt o Slide Adjustment Heated with Manual Slide Recline Adjustment Heated With Power Assisted Height, Tilt o Slide Adjustment Heated With Heated Wi	INTERIOR		
FRONT PASSENCER'S SEAT Heated with Manual Slide o Recline Adjustment Go / 40 Split with Elected Outside Passenger Seats, Recline of 40 Split with Recline or Fold Function with Armrett Go / 40 Split with Manual Slide o Recline of Pold Function with Armrett Recline of 9 / 40 Split with Manual Slide o Recline of Pold Function with Armrett Recline of Pold F	SEAT TRIM FABRIC	High-Grade Cloth with Synthetic Leather Trim	Black or Light Grey Leather-Appointed
END ROW SEATS GO / 40 Split with Heated Outside Passenger Seats, Recine o Fold Function with Armerst COMPORT © CONVENIENCE ITEMS SPEEDO O EV MOTOR POWER METER WITH DIMMER MULTI-DISPLAY METER WITH TAIP COMPUTER BUZZER O WARRING LIGHTS BUZZER O WARRING LIGHTS BUZZER O WARRING LIGHTS FRONT SEAT BEST, Door Tailgate Open Keyless Operating System o Keyless Entry with Lock / Unlock Button on Front Doors - x3 Transmitters Front Seat Best, Door Tailgate Open Keyless Operating System o Keyless Entry with Lock / Unlock Button on Front Doors - x3 Transmitters Front Seat Best, Door Tailgate Open Keyless Operating System o Keyless Entry with Lock / Unlock Button on Front Doors - x3 Transmitters Front Seat Best, Door Tailgate Open Keyless Operating System o Keyless Entry with Lock / Unlock Button on Front Doors - x3 Transmitters Front Seat Best, Door Tailgate Open Keyless Operating System o Keyless Entry with Lock / Unlock Button on Front Doors - x3 Transmitters Front Seat Best, Door Tailgate Open Keyless Operating System o Keyless Entry with Lock / Unlock Button on Front Doors - x3 Transmitters Front Seat Best, Door Tailgate Open Authorities LECTRAL JOCKING Keyless Operating System o Keyless Entry with Lock / Unlock Button on Front Doors - x3 Transmitters All Models LECTRAL JOCKING LECTRAL JOCKING All Models LECTRAL JOCKING All Models LECTRAL JOCKING All Models LECTRAL JOCKING All Models LECTRAL JOCKING Authorities Authorities LECTRAL JOCKING Authorities Authoriti	DRIVER'S SEAT	Heated with Power Assisted Height, Tilt & Slide	Heated with Power Assisted Height, Tilt & Slide
SOFE DATE OF CONVENIENCE ITEMS SPEEDO & EV MOTOR POWER METER WITH DIMMER SURZER & WARNING LIGHTS SPEEDO & EV MOTOR POWER METER WITH DIMMER MULTI-DISPLAY METER WITH TRIP COMPUTER SUZZER & WARNING LIGHTS SPEEDO & EV MOTOR POWER METER WITH DIMMER MULTI-DISPLAY METER WITH TRIP COMPUTER SUZZER & WARNING LIGHTS START SYSTEM START SYSTEM PUSS-BUTCONSTOLL SEW WITH WITH KEY FOR OVERRIDE ELECTRIC WINDOWS START SYSTEM PUSS-BUTCONSTOLL SEW WITH WITH KEY FOR OVERRIDE ELECTRIC WINDOWS SPEEDO & EV MOTOR POWER METER WITH LOW JUDGE ALBERTON PROVIDED TO A START SYSTEM PUSS-BUTCONSTOLL SEW WITH WITH KEY FOR OVERRIDE ELECTRIC WINDOWS SPEEDO & EV MOTOR POWER METER WITH LOW JUDGE ALBERTON PROVIDED TO A START SYSTEM BUSINESSING HEADLAMPS WITH AUTO HICH BEAM HEADLAMP MONITOR WITH AUTO SHUT-OFF SUBS-BUSING HEADLAMPS WITH AUTO HICH BEAM HEADLAMP MONITOR WITH AUTO SHUT-OFF SUBS-BUSING HEADLAMPS WITH AUTO HICH BEAM HEADLAMP MONITOR WITH AUTO SHUT-OFF SUBS-BUSING HEADLAMPS WITH AUTO S	FRONT PASSENGER'S SEAT	Heated with Manual Slide & Recline Adjustment	Heated with Power Assisted Height, Tilt & Slide Adjust
SPEEDO O' EV MOTOR POWER METER WITH DIMMER MULTI-DISPLAY METER WITH TRIP COMPUTER SUZZER O' WARNING LIGHTS FORT SEAT BELS, Door o' Tallgate Open EXEMPTED LOCKING Keyless Operating System o Keyless Entry with Lock, / Unlock Button on Front Doors - x2 Transmitters Front Seat Bels, Door o' Tallgate Open EXEMPLE LOCKING Keyless Operating System o Keyless Entry with Lock, / Unlock Button on Front Doors - x2 Transmitters Front Sear with Front Sear with Key-Off Timer All Models LECTRIC WINDOWS Front o Rear with Key-Off Timer All Models DUSK-SENSING FRONT WIPERS DUSK-SENSING HEADLANDS WITH AUTO HIGH BEAM HADDANDS WITH AUTO SULT-OFF All Models UNEADOR OF AIR CONDITIONING WITH AUTO SULT-OFF ALL MODELS MEATER O' AIR CONDITIONING WITH AUTO SULT-OFF ALL MODELS MINERION WITH AUTO SULT-OFF AUTO-DIMMING WITH AUTO SULT-OFF AUTO-DIMINING WITH AUTO-SULT-OFF AUTO-DIMINING WITH AUTO-SULT-OFF AUTO-DIMINING WITH AUTO SULT-OFF AUTO-DIMINING WITH AUTO-SULT-OFF AUTO-DIMINING WI	2ND ROW SEATS	60 / 40 Split with Recline & Fold Function with Armrest	
SPEEDO O EV MOTOR POWER METER WITH DIMMER MULTI-DISPLAY METER WITH TRIP COMPUTER COLOW LCD SPORT SEAT DEATH OF THE WITH TRIP COMPUTER CONTROL LOCKING Keyless Operating System or Keyless Entry with Lock / Unlock Button on Front Doors - x2 Transmitters START SYSTEM Push-Button Start/ Stop EV REMOTE CONTROL BY WIFI WITH KEY FOB OVERRIDE ELECTRIC WINDOWS PROME CONTROL BY WIFI WITH KEY FOB OVERRIDE ELECTRIC WINDOWS PROME CONTROL BY WIFI WITH KEY FOB OVERRIDE ELECTRIC WINDOWS PROME CONTROL BY WIFI WITH KEY FOB OVERRIDE ELECTRIC WINDOWS PROME CONTROL BY WIFI WITH KEY FOB OVERRIDE ELECTRIC WINDOWS PROME CONTROL BY WIFI WITH KEY FOB OVERRIDE ELECTRIC WINDOWS PROME CONTROL BY WIFI WITH KEY FOB OVERRIDE ELECTRIC WINDOWS PROME CONTROL BY WIFI WITH KEY FOB OVERRIDE ELECTRIC WINDOWS PROME CONTROL BY WIFI WITH KEY FOB OVERRIDE ELECTRIC WINDOWS PROME CONTROL BY WIFI WITH KEY FOB OVERRIDE ELECTRIC WINDOWS PROME CONTROL BY WIFI WITH KEY FOB OVERRIDE ELECTRIC WINDOWS PROME CONTROL BY WIFI WITH KEY FOB OVERRIDE ELECTRIC WINDOWS PROME CONTROL BY WIFI WITH KEY FOB OVER ALL BEAM ALI Models ELECTRIC WINDOWS PROME CONTROL BY WIFI WITH KEY FOB OVER ALL BEAM ALI Models ELECTRIC WINDOWS PROME CONTROL BY WIFI WITH KEY FOB OVER ALL BEAM ALI Models ELECTRIC WINDOWS PROME CONTROL BY WIFI WITH KEY FOB OVER ALL BEAM ALI Models ELECTRIC WINDOWS PROME CONTROL BY WIFI WITH ALR FILTER BALLOTOPH TO ALL BEAM ALI MODELS ELECTRIC WINDOWS PROME CONTROL BY WIFI WITH ALR FILTER BALL BALLOTOPH WINDOWS ELECTRIC WINDOWS PROME CONTROL BY WIFI WITH ALR FILTER BALLOTOPH WINDOWS BALLOT	ROOF LINING	Grey	Black
RULET-DISPLAY METER WITH TRIP COMPUTER REVERS OPERATING SYSTEM FOR SEAT BELES, Door or Tailgate Open Keyless Operating System or Keyless Entry with Lock. Unlock Button on Front Doors - x2 Transmitters Front Seat Belts, Door or Tailgate Open Push-Button Start, SysTem Push-Button Start, SysTem EXERCISE WINDOWS EXERCISE WINDOWS Front or Rear with Key-Off Timer All Models ELECTRIC WINDOWS EXERCISE WITH AUTO HICH BEAM ELECTRIC WINDOWS EXERCISE WITH AUTO HICH BEAM ALD DUSK-SENSING HEADLAMPS WITH AUTO HICH BEAM HEADLAMP SOUTHOR WITH AUTO HICH BEAM HEADLAMP SOUTH AUTO HICH BEAM HEADLAMP SOUTH AUTO HICH BEAM HEADLAMP SOUTH HEADLAMPS WITH AUTO HICH BEAM HEADLAMP SOUTH HEADLAMPS WITH AUTO HICH BEAM HOUSE SOUTH SYSTEM WITH STEERING WHEEL CONTROLS BUSTOOTH HEADLAMP SOUTH HEADLAMPS WHEEL CONTROLS BUSTOOTH HEADLAMP SOUTH HEADLAMP HEADLAMP SOUTH STEERING WHEEL CONTROLS BUSTOOTH HEADLAMP SOUTH HEADLAMP SOUTH HEADLAMP HEADLA	COMFORT & CONVENIENCE ITEMS		
SECRETAL LOCKING Keyless Operating System & Keyless Entry with Lock / Unlock Button on Front Doors - x2 Transmitters Push-Button Start / Stop Push-Button Start / Stop Push-Button Start / Stop Read to CONTROL BY WIFF WITH KEY FOR OVERIDE ELECTRIC WINDOWS ELECTRIC WINDOWS ELECTRIC WINDOWS Front o Rear with Key-Off Timer All Models BUSE-SENSING HEADLAMPS WITH AUTO HIGH BEAM HEADLAMP MONITOR WITH AUTO SHUT-OFF All Models HEATER of AIR CONDITIONING WITH AUTO SHUT-OFF ALL MODELS AIR CONTROL WITH AUTO SHUT-OFF ALL MODELS AIR CONTROL WITH AUTO SHUT-OFF ALL DOOR ALL CONTROL WITH AUTO SHUT-OFF ALL CONTROL WITH STEERING WHEEL CONTROL SOUND SYSTEM WITH STEERING WHEEL CONTROL SOUN	SPEEDO & EV MOTOR POWER METER WITH DIMMER	All Models	
EXPRISED LOCKING Keyless Operating System or Keyless Entry with Lock / Unlock Button on Front Doors – x2 Transmitters START SYSTEM PUSH-BUTTON START / Stop EX REMOTE CONTROL BY WITH WITH KEY FOB OVERRIDE ELECTRIC WINDOWS LECTRIC WINDOWS ELECTRIC WINDOWS AUTOMATIC RAIN-SENSING FRONT WIPERS DUSK-SENSING HEADLAMPS WITH AUTO HIGH BEAM HEADLAMP MONITOR WITH AUTO SHUT-OFF HEATER & AIR CONDITIONING WITH AUTO-HIGH BEAM AUTO-DIMMENSIONS BY A Located on Instrument Panel Yes AUTO-DIMENSIONS B-Inch Touch Screen SDA System (Apple CarPlay & Android Auto Compatible) AM / FM with 6 Speakers AIR Models BLUETOOTH** HANDS-FREE TELEPHONE SYSTEM WITH STEERING WHEEL CONTROLS & VOICE ACTIVATION USB PORTS – 2X OH Instrument Panel, 2X Rear Center Console (Charging Only, 1X USB A, 1X USB C) DIMENSIONS / WEIGHTS DUSTALL LENGTH / WIDTH / HEIGHT 4,545 / 1,865 / 1,685 mm WHEEL BASE / TRACK FRONT / TRACK REAR 2,670 / 1,540 / 1,540 mm HEADLAMP AUTO-DIMENSIONING AU	MULTI-DISPLAY METER WITH TRIP COMPUTER	Colour LCD	
EXPRIENT LOCKING Keyless Operating System or Keyless Entry with Lock / Unlock Button on Front Doors – x2 Transmitters START SYSTEM PUSH-BUTTON START / Stop EXPRENDED CONTROL BY WITH WITH KEY FOR OVERRIDE EXECUTED BY WITH AUTO SHOT-OFF AUTOMATIC RAIN-SENSING FRONT WIPERS DUSK-SENSING HEADLAMPS WITH AUTO HIGH BEAM HEADLAMP MONITOR WITH AUTO SHOT-OFF HEATER & AIR CONDITIONING WITH AUTO SHOT-OFF AUTO-DIMENSION WITH AUTO-SHOT SHOT SHOT SHOT SHOT SHOT SHOT SHOT	BUZZER & WARNING LIGHTS		
Push-Button Start / Stop ELECTRIC WINDOWS EPONT ON TROUBY WITH WITH KEY FOR OVERRIDE ELECTRIC WINDOWS EPONT ON THE WITH A PROPERTY OF THE WERE ALL DOWN - All Doors) with Key-Off Timer ELECTRIC WINDOWS EPONT ON THE WITH A PROPERTY OF THE WERY-Off Timer All Models	CENTRAL LOCKING		
ELECTRIC WINDOWS Pront o Rear with Key-Off Timer Rey-Off Timer All Models All Models All Models BUSIN-SENSING FRONT WIPERS BUSIN-SENSING FRONT WIPERS BUSIN-SENSING HEADLAMPS WITH AUTO HIGH BEAM All Models HEADLAMP MONITOR WITH AUTO SHUT-OFF HEATER OF AIR CONDITIONING WITH AUTO SHUT-OFF AUTO-DIMMING WILL BEADLA ON AUTO-DIMMING BUILD OF MEDIA SOUND SYSTEM WITH STEERING WHEEL CONTROLS S-Inch Touch Screen SDA System (Apple CarPlay & Android Auto Compatible) AM / FM with 6 Speakers BULDET OOTH™ HANDS-TREE TELEPHONE SYSTEM WITH STEERING WHEEL CONTROLS & S-Inch Touch Screen SDA System (Apple CarPlay & Android Auto Compatible) AM / FM with 6 Speakers BULDET OOTH™ HANDS-TREE TELEPHONE SYSTEM WITH STEERING WHEEL CONTROLS & S-Inch Touch Screen SDA System (Apple CarPlay & Android Auto Compatible) AM / FM with 6 Speakers BULDET OOTH™ HANDS-TREE TELEPHONE SYSTEM WITH STEERING WHEEL CONTROLS & VICE ACTIVATION USB PORTS - 2X ON Instrument Panel , 2X Roar Center Console (Charging Only, 1X USB A, 1X USB C) ON INSCRIPTION & WITH AUTO-DIMENS & WITH STEERING WHEEL ASSES / 1,685 mm VICE ALL LENGTH / WIDTH / HEIGHT WHEEL BASE / TRACK FRONT / TRACK REAR 2,670 / 1,540 mm SEQUENCE OF A STEERING WITH AUTO-DIMENS & MITH STEERING WHEEL ASSES / 1,685 mm VICE AND AUTO-DIMENS & MITH STEERING WITH STEERIN	START SYSTEM		
Front o Rear with Key-Off Timer All Models AUTOMATIC RAIN-SENSING FRONT WIPERS AUTOMATIC RAIN-SENSING FRONT WIPERS AUTOMATIC RAIN-SENSING FRONT WIPERS AUTOMATIC RAIN-SENSING HEADLAMPS WITH AUTO HIGH BEAM AUTOMATIC RAIN-SENSING HEADLAMPS WITH AUTO HIGH BEAM ALL Models HEADLAMP MONITOR WITH AUTO SHUT-OFF AUTO-INITIAL CONDITIONING WITH AUTO SHUT-OFF AUTO-INITIAL CONTROL OF AUTO-INITIAL CONTROL FEATER OF AIR CONDITIONING WITH AUTO SHUT-OFF AUTO-INITIAL CONTROL OF AUTO-INITIAL CONTROL FOWER OUTLET (1,500W) - CARGO ROOM AUTO-INITIAL CONTROL OF	EV REMOTE CONTROL BY WIFI WITH KEY FOB OVERRIDE		
All Models DUSK-SENSING HEADLAMPS WITH AUTO HIGH BEAM All Models HEADLAMP MONITOR WITH AUTO SHUT-OFF ALL MODELS HEATER & AIR CONDITIONING WITH AUTO SHUT-OFF AUTO-DIMMING Day / Night Type Auto-Dimming AUCESSORY SOCKETS (12V) AUTO-OF MEDIA SOUND SYSTEM WITH STEERING WHEEL CONTROLS SUBTO-OFF AUTO-OFF AUTO-OF		Front & Rear with	Front & Rear (Driver Auto Up & Down – All Doors) with
HEADLAMP MONITOR WITH AUTO SHUT-OFF HEATER & AIR CONDITIONING WITH AIR FILTER Dual-Zone Climate Control INTERIOR MIRROR Day / Night Type Auto-Dimming ACCESSORY SOCKETS (12V) XX LOCATED ON Instrument Panel POWER OUTLET (1,500W) - CARGO ROOM - Yes AUTO & MEDIA SOUND SYSTEM WITH STEERING WHEEL CONTROLS BLUETOOTH® HANDS-FREE TELEPHONE SYSTEM WITH STEERING WHEEL CONTROLS & 8-Inch Touch Screen SDA System (Apple CarPlay & Android Auto Compatible) AM / FM with 6 Speakers BLUETOOTH® HANDS-FREE TELEPHONE SYSTEM WITH STEERING WHEEL CONTROLS & VOICE ACTIVATION USB Ports - 2x On Instrument Panel, 2x Rear Center Console (Charging Only, 1x USB A, 1x USB C) & Wireless Bluetooth® Audio Streaming DIMENSIONS / WEIGHTS OVERALL LENGTH / WIDTH / HEIGHT 4,545 / 1,805 / 1,685 mm WHEEL BASE / TRACK FRONT / TRACK REAR 2,670 / 1,540 / 1,540 mm GROUND CLEARANCE 188 mm FRONT HEADROOM 945 mm 933 mm TURNING CIRCLE 10.8 m REAR HEADROOM 945 mm 933 mm TURNING CIRCLE 10.8 m REAR HEADROOM 1,895 kg 1,895 kg CROSS VEHICLE WEIGHT 1,890 kg 1,895 kg CROSS VEHICLE WEIGHT 1,500 / 750 kg CARGO VOLUME - 2ND ROW DOWN (TO TOP OF 1ST SEAT BACK) 626 L (VDA)	AUTOMATIC RAIN-SENSING FRONT WIPERS		
Dual-Zone Climate Control NTERIOR MIRROR Day/Night Type Auto-Dimming NCCESSORY SOCKETS (12V) XI Located on Instrument Panel POWER OUTLET (1,500W) - CARGO ROOM - Yes AUDIO & MEDIA SOUND SYSTEM WITH STEERING WHEEL CONTROLS BLUETOOTH™ HANDS-FREE TELEPHONE SYSTEM WITH STEERING WHEEL CONTROLS ONNECTIVITY USB Ports - 2X On Instrument Panel, 2x Rear Center Console (Charging Only, 1X USB A, 1X USB C) O'Wireless Bluetooth™ Audio Streaming DIMENSIONS / WEIGHTS DVERALL LENGTH / WUTH / HEIGHT 4.545 / 1,805 / 1,685 mm WHEEL BASE / TRACK FRONT / TRACK REAR 2.670 / 1,540 / 1,540 mm SERONT HEADROOM 945 mm 933 mm TURNING CIRCLE 10.8 m SURGER WEIGHT 1,890 kg 1,895 kg ROONING CRACO VOLUME - 2ND ROW UP (TO TOP OF SEAT BACK) CARGO VOLUME - 2ND ROW UPON CARGO VOLUME - 2ND ROW UP (TO TOP OF SEAT BACK) CARGO VOLUME - 2ND ROW DOWN TO TOP OF 1ST SEAT BACK)	DUSK-SENSING HEADLAMPS WITH AUTO HIGH BEAM	All Models	
NTERIOR MIRROR Day / Night Type Auto-Dimming Accessory Sockets (12v) x1 Located on Instrument Panel POWER OUTLET (1,500W) – CARGO ROOM - Yes AUDIO & MEDIA SOUND SYSTEM WITH STEERING WHEEL CONTROLS BLUETOOTH™ HANDS-FREE TELEPHONE SYSTEM WITH STEERING WHEEL CONTROLS & -Inch Touch Screen SDA System (Apple CarPlay & Android Auto Compatible) AM / FM with 6 Speakers All Models SOUND SYSTEM WITH STEERING WHEEL CONTROLS BLUETOOTH™ HANDS-FREE TELEPHONE SYSTEM WITH STEERING WHEEL CONTROLS & VOICE ACTIVATION USB Ports – 2x On Instrument Panel, 2x Rear Center Console (Charging Only, 1x USB A, 1x USB C) **ONNECTIVITY** USB Ports – 2x On Instrument Panel, 2x Rear Center Console (Charging Only, 1x USB A, 1x USB C) **ONNECTIVITY* DIMENSIONS / WEIGHTS **OVERALL LENGTH / WIDTH / HEIGHT WHEEL BASE / TRACK FRONT / TRACK REAR \$2,670 / 1,540 / 1,540 mm GROUND CLEARANCE \$188 mm GROUND CLEARANCE \$188 mm GROUND CLEARANCE \$1,003 mm REAR HEADROOM \$945 mm \$933 mm FURNING CIRCLE \$10.8 m \$2,430 kg \$1,895 kg \$200 CROSS VEHICLE WEIGHT \$1,890 kg \$1,895 kg \$200 CROSS VEHICLE WEIGHT \$1,500 / 750 kg \$200 CARGO VOLUME – 2ND ROW UP (TO TOP OF SEAT BACK) **ONNECTIVITY* **ONNECT	HEADLAMP MONITOR WITH AUTO SHUT-OFF	All Models	
AUDIO & MEDIA SOUND SYSTEM WITH STEERING WHEEL CONTROLS BLUETOOTH™ HANDS-FREE TELEPHONE SYSTEM WITH STEERING WHEEL CONTROLS & **Inch Touch Screen SDA System (Apple CarPlay & Android Auto Compatible) AM / FM with 6 Speakers BLUETOOTH™ HANDS-FREE TELEPHONE SYSTEM WITH STEERING WHEEL CONTROLS & VOICE ACTIVATION USB Ports − 2x On Instrument Panel, 2x Rear Center Console (Charging Only, 1x USB A, 1x USB C) & Wireless Bluetooth™ Audio Streaming DIMENSIONS / WEIGHTS DVERALL LENGTH / WIDTH / HEIGHT WHEEL BASS / TRACK FRONT / TRACK REAR GROUND CLEARANCE 188 mm FRONT HEADROOM 1,003 mm REAR HEADROOM 945 mm 933 mm TURNING CIRCLE 1,890 kg 1,895 kg CROSS VEHICLE WEIGHT 1,890 kg 1,500 / 750 kg CARGO VOLUME − 2ND ROW DOWN TO TOP OF IST SEAT BACK) 626 L (VDA)	HEATER & AIR CONDITIONING WITH AIR FILTER	Dual-Zone Climate Control	
POWER OUTLET (1,500W) - CARGO ROOM - YES AUDIO & MEDIA SOUND SYSTEM WITH STEERING WHEEL CONTROLS SULUETOOTI™ HANDS-FREE TELEPHONE SYSTEM WITH STEERING WHEEL CONTROLS & VOICE ACTIVATION USB Ports - 2x On Instrument Panel, 2x Rear Center Console (Charging Only, 1x USB A, 1x USB C) & Wireless Bluetooti™ Audio Streaming DIMENSIONS / WEIGHTS DVERALL LENGTH / WIDTH / HEIGHT WHEEL BASE / TRACK FRONT / TRACK REAR PROVIDE AUDIO CLEARANCE 188 mm FRONT HEADROOM 1,003 mm REAR HEADROOM 945 mm 933 mm FURNING CIRCLE 1,890 kg 1,895 kg 2,070 / 1,540 / 50 kg 1,895 kg 1,895 kg 2,070 / 1,540 / 50 kg 1,895 kg 2,430 kg 1,895 kg 2,430 kg 2,43	INTERIOR MIRROR	Day / Night Type	Auto-Dimming
SOUND SYSTEM WITH STEERING WHEEL CONTROLS 8-Inch Touch Screen SDA System (Apple CarPlay & Android Auto Compatible) AM / FM with 6 Speakers 8-Inch Touch Screen SDA System (Apple CarPlay & Android Auto Compatible) AM / FM with 6 Speakers 8-Inch Touch Screen SDA System (Apple CarPlay & Android Auto Compatible) AM / FM with 6 Speakers 8-Inch Touch Screen SDA System (Apple CarPlay & Android Auto Compatible) AM / FM with 6 Speakers 8-Inch Touch Screen SDA System (Apple CarPlay & Android Auto Compatible) AM / FM with 6 Speakers 8-Inch Touch Screen SDA System (Apple CarPlay & Android Auto Compatible) AM / FM with 6 Speakers All Models USB Ports − 2x On Instrument Panel, 2x Rear Center Console (Charging Only, 1x USB A, 1x USB C) & WISB Ports − 2x On Instrument Panel, 2x Rear Center Console (Charging Only, 1x USB A, 1x USB C) & WISB Ports − 2x On Instrument Panel, 2x Rear Center Console (Charging Only, 1x USB A, 1x USB C) & WISB Ports − 2x On Instrument Panel, 2x Rear Center Console (Charging Only, 1x USB A, 1x USB C) & WISB Ports − 2x On Instrument Panel, 2x Rear Center Console (Charging Only, 1x USB A, 1x USB C) & WISB Ports − 2x On Instrument Panel, 2x Rear Center Console (Charging Only, 1x USB A, 1x USB C) & WISB Ports − 2x On Instrument Panel, 2x Rear Center Console (Charging Only, 1x USB A, 1x USB C) & WISB Ports − 2x On Instrument Panel, 2x Rear Center Console (Charging Only, 1x USB A, 1x USB C) & WISB Ports − 2x On Instrument Panel, 2x Rear Center Console (Charging Only, 1x USB A, 1x USB C) & WISB Ports − 2x On Instrument Panel, 2x Rear Center Console (Charging Only, 1x USB A, 1x USB C) & WISB Ports − 2x On Instrument Panel, 2x Rear Center Console (Charging Only, 1x USB A, 1x USB C) & WISB Ports − 2x On Instrument Panel, 2x Rear Center Console (Charging Only, 1x USB A, 1x USB C) & WISB Ports − 2x On Instrument Panel, 2x Rear Center Console (Charging Only, 1x USB A, 1x USB C) & WISB Ports − 2x On Instrument Panel, 2x Rear Center Console (Charging Only, 1x USB A, 1x USB C) & WISB Ports − 2x O	ACCESSORY SOCKETS (12V)	x1 Located on In	strument Panel
SOUND SYSTEM WITH STEERING WHEEL CONTROLS SOUND SYSTEM WITH STEERING WHEEL CONTROLS & VOICE ACTIVATION USB POrts − 2x On Instrument Panel, 2x Rear Center Console (Charging Only, 1x USB A, 1x USB C) ⊕ Wireless Bluetooth™ Audio Streaming DIMENSIONS / WEIGHTS DURENALL LENGTH / WIDTH / HEIGHT WHEEL BASE / TRACK FRONT / TRACK REAR GROUND CLEARANCE FRONT HEADROOM 1,003 mm SEAR HEADROOM 945 mm 933 mm FURNING CIRCLE 10.8 m SERIES WEIGHT 1,890 kg 1,895 kg COROSS VEHICLE WEIGHT 1,890 kg 1,500 / 750 kg COROSS VEHICLE WEIGHT 1,500 / 750 kg COROSS VEHICLE WEIGHT COROGO VOLUME - 2ND ROW UP (TO TOP OF SEAT BACK) COROS COULUME - 2ND ROW DOWN TO TOP OF 1ST SEAT BACK)	POWER OUTLET (1,500W) – CARGO ROOM	_	Yes
BLUETOOTH™ HANDS-FREE TELEPHONE SYSTEM WITH STEERING WHEEL CONTROLS 6' VOICE ACTIVATION USB Ports − 2x On Instrument Panel, 2x Rear Center Console (Charging Only, 1x USB A, 1x USB C) 6' Wireless Bluetooth™ Audio Streaming DIMENSIONS / WEIGHTS DVERALL LENGTH / WIDTH / HEIGHT			
STEERING WHEEL CONTROLS & VOICE ACTIVATION USB Ports − 2x On Instrument Panel, 2x Rear Center Console (Charging Only, 1x USB A, 1x USB C) & Wireless Bluetooth™ Audio Streaming DIMENSIONS / WEIGHTS DEFERMINE STEERING WEIGH	SOUND SYSTEM WITH STEERING WHEEL CONTROLS	8-Inch Touch Screen SDA System (Apple CarPlay & Android Auto Compatible) AM / FM with 6 Speakers	
OWERLIVITY OWERSIONS / WEIGHTS DIMENSIONS / WEIGHTS WHEEL BASE / TRACK FRONT / TRACK REAR 2,670 / 1,540 / 1,540 mm 2600 und 188 mm 1,003 mm 1,003 mm 1,003 mm 10.8 m 10.			
OVERALL LENGTH / WIDTH / HEIGHT 4,545 / 1,805 / 1,685 mm WHEEL BASE / TRACK FRONT / TRACK REAR 2,670 / 1,540 / 1,540 mm GROUND CLEARANCE 188 mm FRONT HEADROOM 1,003 mm FREAR HEADROOM 945 mm 933 mm TURNING CIRCLE 10.8 m KEER WEIGHT 1,890 kg 1,895 kg GROSS VEHICLE WEIGHT 2,430 kg TOWING BRAKED / UNBRAKED** 1,500 / 750 kg CARGO VOLUME - 2ND ROW UP (TO TOP OF SEAT BACK) 359 L (VDA) CARGO VOLUME - 2ND ROW DOWN (TO TOP OF IST SEAT BACK) 626 L (VDA)	CONNECTIVITY	USB Ports – 2x On Instrument Panel, 2x Rear Center Console (Charging Only, 1x USB A, 1x USB C) ⊕ Wireless Bluetooth™ Audio Streaming	
### ### ##############################	DIMENSIONS / WEIGHTS		
188 mm	OVERALL LENGTH / WIDTH / HEIGHT	4,545 / 1,805 / 1,685 mm	
1,003 mm 933 mm	WHEEL BASE / TRACK FRONT / TRACK REAR	2,670 / 1,540 / 1,540 mm	
945 mm 933 mm 9	GROUND CLEARANCE		
10.8 m 1,890 kg	FRONT HEADROOM	1,003 mm	
1,890 kg	REAR HEADROOM	945 mm	933 mm
CROSS VEHICLE WEIGHT 2,430 kg TOWING BRAKED / UNBRAKED** 1,500 / 750 kg CARGO VOLUME – 2ND ROW UP (TO TOP OF SEAT BACK) 359 L (VDA) CARGO VOLUME – 2ND ROW DOWN (TO TOP OF 1ST SEAT BACK) 626 L (VDA)	TURNING CIRCLE		
CROSS VEHICLE WEIGHT 2,430 kg TOWING BRAKED / UNBRAKED** 1,500 / 750 kg CARGO VOLUME – 2ND ROW UP (TO TOP OF SEAT BACK) 359 L (VDA) CARGO VOLUME – 2ND ROW DOWN (TO TOP OF 1ST SEAT BACK) 626 L (VDA)	KERB WEIGHT	1,890 kg 1,895 kg	
TOWING BRAKED / UNBRAKED** 1,500 / 750 kg CARGO VOLUME - 2ND ROW UP (TO TOP OF SEAT BACK) CARGO VOLUME - 2ND ROW DOWN TO TOP OF 1ST SEAT BACK) 626 L (VDA)	GROSS VEHICLE WEIGHT		
CARGO VOLUME - 2ND ROW UP (TO TOP OF SEAT BACK) CARGO VOLUME - 2ND ROW DOWN (TO TOP OF 1ST SEAT BACK) 626 L (VDA)	FOWING BRAKED / UNBRAKED**		
CARGO VOLUME – 2ND ROW DOWN (TO TOP OF 1ST SEAT BACK) 626 L (VDA)			
	CARGO VOLUME - 2ND ROW DOWN		
	CARGO ROOM WIDTH / HEIGHT / LENGTH	1,000 / 745 / 677 mm (SAE)	

While we have made every effort to ensure that the specifications are correct at the time of printing, Mitsubishi product is constantly developing. We reserve the right to change the specifications, colours and prices of models and items within this brochure. For current specifications always contact your Mitsubishi dealer.

*Fuel economy and range figures are based on the ADR 81/02 test for combined urban/extra urban driving. Fuel economy & CO2 figures are calculated to WLT-3P. Please note that actual on-road fuel consumption will vary depending on traffic conditions, vehicle load and the individuals' driving styles.

^{**}Eclipse Cross PHEV tow weight is specified for use on NZ road network. Private driveways, boat ramps, sandy beaches and other off road settings may limit take off performance.





A VERY WELL MADE WARRANTY

There's no better protection for your new Mitsubishi than our **Diamond Advantage Warranty**. Whichever Mitsubishi* you see yourself in, wherever the road takes you, you'll be thoroughly covered from bumper to bumper.

Our Diamond Advantage Warranty comprises a 10 year / 160,000 km powertrain warranty that covers everything from engine to axle; a 5 year / 130,000 km new vehicle warranty; and 5 years' Premium Roadside Assist, which looks after you if the unexpected should happen. It's the warranty designed for complete peace of mind.

The Outlander PHEV battery is covered by an 8 year/160,000km warranty, which is very reassuring protection for one of the vehicle's main components.

Visit mmnz.co,nz for terms and conditions