

IT'S THE LITTLE THINGS THAT OPEN YOUR EYES TO THE BIG PICTURE.

NOW MORE THAN EVER, EVERYTHING'S CHANGED.

NO LONGER JUST YOU TO THINK ABOUT.

NOW THERE'S A WHOLE NEW WORLD OF RESPONSIBILITIES, AND A NEW GENERATION OF KIWI KIDS TO RAISE RIGHT.

EACH DAY YOU FIND THE BALANCE BETWEEN LEADING THE WAY OR JUST QUIETLY HANGING BACK.

TODAY IS ONE OF THOSE DAYS.
LEAD THE WAY.

MAKE A CHANGE FOR THE NEXT GENERATION, THE NEXT GENERATION OUTLANDER PHEV.





NEXT GENERATION OUTLANDER PHEV.



» MODEL SHOWN OUTLANDER PHEV VRX in White Diamond.

» POWERHOUSE

Completely re-imagined, New Zealand's leading PHEV now takes on more charge for greater range and performance. Chargeable at home off a standard 3-pin plug or fast charge in the city. With up to 84km EV range; it's the most capable Outlander PHEV yet.

» TECHNICALLY SPEAKING

All-new design and intuitive needs-based technology will have you wondering how you ever did without it.

New levels of driver control through advanced safety aids and clearer real-time communication have created a safer and more enjoyable SUV.

» VISUAL MASTERPIECE

Whichever way you look at New Zealand's iconic family SUV, you'll be impressed with what you see.

The design evolution has given the vehicle a powerful new stance with aesthetically-pleasing new improvements inside and out.

Look closely and you'll see the signature PHEV badge that identifies it as something very special.



*Fuel economy and range figures are based on the ADR 81/02 test for combined urban/extra urban driving. Fuel economy & CO2 figures are calculated to WLT-3P. Please note that actual on-road fuel consumption will vary depending on traffic conditions, vehicle load and individual drivina styles.

Good for the family.

THE STRIKING NEW OUTLANDER
PHEV DELIVERS NEW LEVELS OF
COMFORT AND SAFETY FOR
THE WHOLE FAMILY.

Whichever way you look at New Zealand's favorite family SUV, you'll be impressed with what you see. Every part of the vehicle has been re-imagined with the needs of Kiwi families in mind. Next level refinements have made **Outlander PHEV** even safer and more capable.

Mitsubishi engineers set the bar even higher for this next generation **Outlander PHEV**, delivering increased range and performance. With its twin synchronous electric motors extending the pure EV range up to 84km, most daily running around or family trips out for brunch can be achieved without burning a drop of fuel. Longer distance road trips can also be enjoyed without range anxiety.

A new design philosophy has produced a stunning evolution of the iconic **Outlander PHEV**. Bold new styling from the all-new grille and light cluster to the wider more muscular body shape give the vehicle a powerful sure-footed stance.

*Fuel economy and range figures are based on the ADR 81/02 test for combined urban/extra urban driving. Fuel economy & CO2 figures are calculated to WLT-3P. Please note that actual on-road fuel consumption will vary depending on traffic conditions, vehicle load and individual driving styles.







20-inch machine-finished alloy wheels** mated to Mitsubishi's proven Super-All Wheel Control system ensure a safer and more comfortable ride for the whole family.

**Available on XLS & VRX models.

Relax, you've got this.



The minute you start the car, a full suite of driver aids and safety features surround and protect you.

New levels of comfort and thoughtful tech innovations will soon have you wondering how you ever did without them.

Push the start button, and in that moment, you become the centre of attention. All you'll hear is silence as the twin electric motors wake a galaxy of technology that instantly link together to take care of you.

Apple Carplay wirelessly mirrors your iPhone to the Smartphone Link Display Audio system presented on the centrally mounted 9-inch infotainment screen.

We know you're going to enjoy this drive. So, place that coffee in a cup holder, ask Siri to phone a friend and get out there.

*Available on XLS & VRX models.



» MODEL SHOWN OUTLANDER PHEV VRX in White Diamond.



Your happy place.

CREATED TO DELIVER EXCEPTIONAL LEVELS OF COMFORT AND SAFETY TO EVERY MEMBER OF THE FAMILY, THERE IS NOTHING LIKE THE NEXT GENERATION OUTLANDER PHEV.



» CONCERT HALL SOUND A premium 9-speaker Bose® Audio sound system is integrated into the Outlander PHEV VRX. The open and spacious cabin invites you in, while the new slimline dash housing the 9-inch infotainment screen presents a clean uncluttered cockpit. Above you, the panoramic powered sunroof* fills the cabin with natural light.

Aesthetics have been a major focus with this redesign.

Beautiful on-trend materials and textures have been applied to the controls and driver touch points. The VRX model offers a choice of interiors in either black or light grey, with exquisitely quilted leather-appointed seats and door trims.





» HOW COOL Set into both rear doors on the VRX you'll find integrated pull-up sunshades to keep the hot sun off the tamariki.



» YOUR CHOICE OF INTERIORS
VRX models are offered with either light grey or black quilted stitched interiors.

The new wider body allows more space for both front and rear passengers. The centre console is wider too, offering up the gear shift and 7-option drive mode selector.

As soon as you start the vehicle, your iPhone seamlessly connects to the smartphone link display audio system with wireless Apple CarPlay for your apps, communication, navigation and audio.

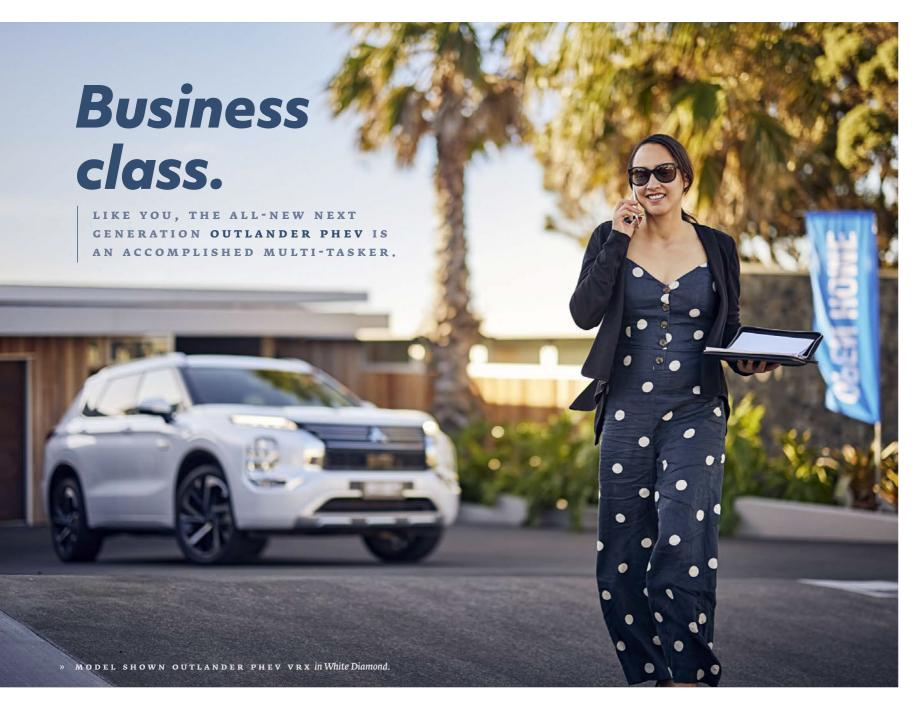
An acoustically adjustable premium 9-speaker Bose® Audio sound system** is integrated into the vehicle, offering a concert hall listening experience for the whole family.

An emphasis on new levels of passenger comfort delivers 8-way power-adjustable front seats with heated front* and 2nd row seats**.

Keeping the hot sun off the tamariki in the back has been taken care of as well with integrated pull-up sunshades** set into the rear doors.

*Available on XLS & VRX models
**Available on VRX model.







On the VRX model there are two 1,500 watt power outlets (220-240V) which can be used to run standard appliances or as your families' back-up emergency power supply.

» COMFORT AND STYLE

 $\begin{array}{ll} (\ {\tt FAR} \ {\tt RIGHT}) \\ \textbf{Premium stitched quilted leather-appointed} \\ \textbf{seats and door cards.} \end{array}$








Getting the kids off to school is the first task of the day, then you've just enough time to grab a coffee and get set up for that first meeting.

Calm and collected and ready for the day's tasks, the Next Generation **Outlander PHEV** morphs effortlessly from a 7-seat†
school bus into your mobile office. With on-trend looks and an interior as good as any presentation space, the **Outlander PHEV** understands a thing or two about what makes your day run that little bit smoother. A powered tailgate** makes loading and unloading a breeze and the revolutionary 3-pin power points that allow you to run any standard appliance from a printer to a laptop.



POWERED TAILGATE The power-operated tailgate** opens and closes with the push of a button.

†7 seats available on XLS and VRX models.
*Available on XLS & VRX models.

The quiet life.


JUST THE THING FOR A QUIET NIGHT OUT.



At the heart of the **Outlander PHEV** energy system is technology that seamlessly merges the silent twin electric motors with the 2.4 litre MIVEC petrol engine. Directly in front of you the 12.3-inch Digital Driver Display screen will show you the car's energy flow and drive modes.

You can use the information on the screen to monitor the vehicle's efficiency and performance, choosing to run in the mode you want. Select the EV mode to prioritise electric running or choose to engage the 2.4 litre MIVEC petrol engine to save or charge the battery.

Chargeable at home off a normal 3-pin power socket, or from one of the growing number of public EV charge stations. Charge up on one side, fuel up on the other.









- A selection of EV drive modes is at your fingertips.
- » FULLY CHARGED (LEFT) Charge at home or at any of the growing number of public EV charge stations.




EYES FRONT (RIGHT)

You're looking at a safety game-changer and also your speed projected onto the windscreen directly in front of you.*

» COMMAND & CONTROL

All your apps, communication, navigation and audio are here on the 9-inch dash mounted screen.







A safer, more comfortable drive.

YOU'LL FIND A FULL SUITE OF DRIVER COMFORT &
DRIVER ASSIST SYSTEMS IN YOUR NEW OUTLANDER PHEV.

On any day in New Zealand you're likely to encounter a diversity of road surfaces.

The centrally mounted drive mode selector allows you to scroll through different road surfaces to select the correct one, ensuring better safety and handling. Your selection appears on the driver's display screen directly in front of you.

In addition, the ever-vigilant Super-All Wheel Control system makes sure you have optimum adhesion, whatever surface you're running on.

The game-changing head-up display* safety feature projects your speed, the speed limit and advanced safety information directly in your line of sight on the windscreen.

This means you needn't take your eyes off the road to check your speed.

All your apps, communication, navigation and audio are on the infotainment screen right at your fingertips, while you can comfortably alter the cabin light ambiance with the panoramic sunroof:



» DRIVE MOD

A picture's worth a thousand words and communicates your drive mode quickly and clearly.



Space & grace.


Packing the car for a day out with the kids means you sure need a lot of space to stow things. The new **Outlander PHEV** has that sorted too, with several split seat options and even a third row of seats that fold up from the floor should you need 7 seats.

There are 4 drink bottle holders, 6 cup holders and even a space to stow your sunglasses. The bold new grille features a split headlight design, setting razor-thin LED daytime running lights high on the bonnet line. Here you'll also notice the golden sequential turn indicators. The 3-zone light cluster below contains the high and lowbeam driving lights with LED fog lights below.

Machine-finished 20-inch alloys* complete the bold new look.









- The striking new Outlander PHEV grille features
 LED daytime running lights and golden sequential
 indicator" lights integrated into the bonnet line.
 Beneath them, high and low-beam headlights
 and LED fog lights* glisten like cut crystal.
- SAFETY G' BEAUTY (LEFT).

 Stylish 20-inch machine-finished alloy wheels*
 grip the road providing constant feedback to
 the Super-All Wheel Control system.
- *Available on XLS & VRX models.

 **Available on VRX model

At your service.

THE NEXT GENERATION OUTLANDER PHEV DELIVERS EXCEPTIONAL VALUE FOR KIWI FAMILIES.

Not only is the vehicle more accommodating and more capable, it now delivers more safety features than ever before. Next level refinements and design upgrades, new high-quality materials, new seating, climate control, entertainment and storage make the **Outlander PHEV** an even better match for you and your family.

New driver aids and safety technology like Head-Up Display*, Traffic Sign Recognition, Rear Cross Traffic Alert and Driver Attention Alert complement features like Forward Collision Mitigation, Lane Departure Warning, Blind Spot Warning, Adaptive Cruise Control, Parking Sensors and Rearview Camera that we've all come to rely on. All this in a vehicle that can take you and your family on your daily commute without using a drop of petrol and yet still take you out to the countryside on those long-distance road trips.

The Next Generation **Outlander PHEV**. It really is our most accomplished PHEV yet.

*Available on VRX model

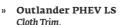




» Outlander PHEV VRX in Black Diamond.

Outlander PHEV







Outlander PHEV XLS
Synthetic Leather Trim,



Outlander PHEV VRX
Black Leather Trim.



» Outlander PHEV VRX Light Grey Leather Trim.

LS AT A GLANCE:

- + 5 Seats
- + Up to 84KM EV Range
- + At Home Charging
- + Super-All Wheel Control
- + Drive Mode Selector with
- + 18 Inch Alloy Wheels
- + Black Cloth Seats

7 Drive Modes

- + 9 Inch Smartphone Link Display Audio
- + 6 Speakers
- + Keyless Operation System with Push Button Start
- + Dual-Zone Climate Control
- + 12.3 Inch Digital Display
- + Reversing Camera
- + Front & Rear Parking Sensors
- + Full Advanced Driver-Assistance Systems Safety Suite
- + LED Headlights

XLS INCLUDES ALL LS FEATURES PLUS:

- + 7 Seats
- + 20 Inch Machine-Finished Two Tone Alloy Wheels
- + Black Synthetic Leather Seats
- + Driver & Passenger Front Row Heated Seats
- + Tri-Zone Automatic Climate Control
- + Power Drivers Seat Adjustments (8 Way)
- + Leather Steering Wheel & Shift Knob
- + Auto Dimming Rear-View Mirror
- + Front Rain-Sensing Wipers


VRX INCLUDES ALL XLS & LS FEATURES PLUS:

- + Black or Light Grey Leather-Appointed Interior
- + Power Remote Tailgate
- + Drivers & Front Passenger Power Adjustable Seat (8 Way) with Memory Function
- + Passenger Power Lumbar Support
- + Reverse Auto Tilt Mirrors with Memory Function
- + USB X2 Rear Console (Type A&C) Charging Only
- + Pull-Up Type Sunshade (2nd Row Seat)
- + Multi Around View Monitor with Moving Object Detection
- + Adaptive LED Headlights
- + 10.8 Inch Head-Up Display
- + Bose Premium Sound System with 9 Speakers
- + Front Sequential Turn Indicators
- + Auto Levelling Headlamps



» MODEL SHOWN OUTLANDER PHEV VRX in White Diamond.

Detailing.



*Only available on VRX.

*Only available on VRX.

Specifications.

		LS	XLS	VRX	
GENERAL					
BODY TYPE			5 Door Wagon		
SEATING CAPACITY		5 Seats	7 :	Seats	
ENGINE					
ENGINE			2.4L		
MAX POWER			98 kW @ 5,000 RPM		
MAX TORQUE			195 Nm @ 4,300 RPM		
ELECTRIC MOTORS		2x Permanent Magnet Synchronous			
max power front / rear		85 kW / 100 kW			
MAX TORQUE FRONT / REAR			255 Nm / 195 Nm		
ALL ELECTRIC RANGE*			Up to 84KM		
fuel consumption (combined)*		1.6L / 100KM			
CO ₂ *			38 G / KM		
FUEL & BATTERY SYSTEM					
FUEL TANK SIZE / TYPE			56L / 91 Unleaded		
BATTERY TYPE / VOLTAGE / RATED CAPAC	CITY		Lithium-ion Battery / 350 V / 20 kW	h	
CHARGING CABLES		Mode 2 – Type 2 Cable wit	h CCID Protector with 10 Amp Plug, M	ode 3 – Type 2 to Type 2 Cable	
CHARGING		AC (Type 2) Cl	harging with DC Fast Charging Capabi	lity (CHADeMO)	
EV MODES			Normal, EV Priority, Charge & Save		
TRANSMISSION & DRIVE SYSTEM					
TRANSAXLE TYPE		Twin-Motor 4WD with Optional Petrol Engine Engagement (Parallel Hybrid Mode / Series Hybrid Mode / EV Mode)			
AWD SYSTEM			Super-All Wheel Control (S-AWC)		
DRIVE MODE SELECTOR		Power, Eco, Normal, Tarmac, Gravel, Snow & Mud			
REGENERATIVE BRAKING MODE – GEAR L SHIFT ACTIVATED	EVER & PADDLE-				
SUSPENSION, STEERING, BRAKES	& WHEELS				
		Masukarson St	rut with Cail Spring a Stabiliage / Mult	i link a Stabilican	
SUSPENSION FRONT / REAR STEERING TYPE		Macpherson Strut with Coil Spring & Stabiliser / Multi-link & Stabiliser			
FRONT - 350 MM VENTILATED 2 POT DISC	re .		Electric Power Steering		
REAR - 330 MM DISCS	,	•	•	•	
235/60 R18 TYRE & 18-INCH ALLOY WHEN	EL SILVER PAINTED	•			
255/45 R20 TYRE & 20-INCH ALLOY WHEEL MACHINE- FINISHED TWO TONE					
TYRE REPAIR KIT		•			
DRIVETRAIN & CHASSIS			<u>'</u>		
ACTIVE STABILITY CONTROL & TRACTION	CONTROL	•	•	•	
ACTIVE YAW CONTROL ANTI-LOCK BRAKING SYSTEM WITH ELECTRONIC BRAKE			•		
FORCE DISTRIBUTION					
HILL START ASSIST & BRAKE ASSIST		•	•	•	
EXTERIOR					
front/rear bumper lower garnish	BODY COLOURED			•	
	MATERIAL BLACK	•	•		
SKID PLATE (FRONT/REAR)	SILVER PAINT		•	•	
	MATERIAL BLACK	•			
DOOR GARNISH	BODY COLOURED			•	
	MATERIAL BLACK	•	•		
SIDE WINDOW BELT LINE MOLDING	CHROME	•	•	•	
BLACK PILLARS PAINTED A, B, C & D PILLARS				-	
BLACK PILLARS PAINTED					
	NTED A G' D PILLARS	•	•		

^{*}Fuel economy and range figures are based on the ADR 81/02 test for combined urban/extra urban driving. Fuel economy & CO2 figures are calculated to WLT-3P. Please note that actual on-road fuel consumption will vary depending on traffic conditions, vehicle load and individual driving styles.

	LS	XLS	VRX
EXTERIOR CONT.			
DOOR MIRROR REVERSE AUTO TILT AND MEMORY FUNCTION			
ROOF RAIL (SILVER)			
SHARK-FIN ANTENNA			
ROOF SPOILER (WITH LED HIGH-MOUNT STOP LIGHT)			•
POWER PANORAMIC SUNROOF			
POWER REMOTE LIFTGATE			•
INTERIOR			
4-SPOKE TYPE STEERING WHEEL & URETHANE			
SHIFT KNOB WITH SILVER ACCENT LEATHER-WRAPPED			
SHIFT PANEL PAINTED (PIANO BLACK)			
ALUMINIUM			
TILT AND TELESCOPIC STEERING WHEEL WITH CRUISE			
CONTROL, SPEED LIMITER, HANDS-FREE, AUDIO, INFORMATION AND VOICE CONTROL BUTTONS	•	•	•
ELECTRIC PARKING BRAKE WITH BRAKE AUTO HOLD	•	•	•
SEAT MATERIAL HIGH-GRADE CLOTH WITH STITCH	•		
SYNTHETIC LEATHER		•	
LEATHER-TRIMMED			•
POWER ADJUSTABLE SEAT DRIVER (8-WAY)		•	
driver (8-way) with memory function			•
passenger (8-way) with memory function			•
POWER LUMBAR SUPPORT DRIVER SEAT	•	•	•
FRONT PASSENGER SEAT			•
2ND ROW SEATBACK FOLDING FUNCTION WITH ONE-TOUCH FOLDING LEVER (40:20:40 SPLIT TYPE)			
2ND ROW ADJUSTABLE SEAT RECLINE			
RECLINE & SLIDE WITH WALK-IN SYSTEM			
3RD ROW SEATBACK FOLDING FUNCTION			
WITH RECLINE ADJUSTMENT (BENCH TYPE) FRONT HEATED SEATS			
2ND ROW HEATED SEATS		-	•
	_		
CENTRAL DOOR LOCKING SYSTEM LED INTERIOR ILLUMINATION (FRONT DOOR HANDLE)			-
KEYLESS OPERATION SYSTEM (TRANSMITTER X 2)			
WITH PUSH BUTTON START	•	•	•
USB PORT X2 FRONT CONSOLE (TYPE AGC)	•	•	•
x2 rear console (type a&c) charging only			•
POWER OUTLET (1,500W) REAR OF CENTRE CONSOLE			•
CARGO ROOM			•
PULL-UP TYPE SUNSHADE (2ND ROW SEAT)			•
TRI-ZONE AUTOMATIC CLIMATE CONTROL		•	•
DUAL-ZONE AUTOMATIC CLIMATE CONTROL	•		
SAFETY & SECURITY			
ANTI-THEFT ENGINE IMMOBILISER / SECURITY ALARM			
DRIVER, PASSENGER, FRONT SEAT-MOUNTED SIDE, SIDE CURTAIN, DRIVER KNEE, FRONT SEAT-MOUNTED			
CENTRE SRS AIRBAG FRONT 3-POINT SEATBELT WITH EMERGENCY LOCKING			
RETRACTOR (ELR) (WITH FORCE LIMITER & PRETENSIONER) REAR SEAT 3-POINT SEATBELT WITH EMERGENCY LOCKING RETRACTOR (ELR) (WITH FORCE LIMITER & PRETENSIONER*)			
*2ND ROW CENTRE SEAT IS NOT INCLUDED	-	-	-
SEATBELT REMINDER - ALL SEATS LOWER ANCHOR AND TETHER ANCHOR FOR ISO-FIX CHILD			
SEAT (FOR 2ND ROW SEAT X2)	•	•	•
HILL DESCENT CONTROL	•	•	•
ADAPTIVE CRUISE CONTROL	•	•	•
TRAFFIC SIGN RECOGNITION SYSTEM	•	•	•

	LS	XLS	VRX
SAFETY & SECURITY CONT.			
FORWARD COLLISION MITIGATION (WITH PEDESTRIAN /	_	_	_
CYCLIST DETECTION & JUNCTION ASSIST)	•	•	•
ANE DEPARTURE WARNING	•	•	•
ANE DEPARTURE PREVENTION	•	•	•
MERGENCY LANE ASSIST	•	•	•
EEAR CROSS TRAFFIC ALERT	•	•	•
REARVIEW CAMERA	•	•	
MULTI AROUND VIEW MONITOR WITH MOVING OBJECT DETECTION			•
BLIND SPOT WARNING WITH LANE CHANGE ASSIST	•	•	•
ACTIVE BLIND SPOT ASSIST	•	•	•
REAR AUTOMATIC EMERGENCY BRAKING	•	•	•
PRIVER ATTENTION ALERT	•	•	•
RAILER STABILITY ASSIST	•	•	•
ARKING SENSORS (FRONT & REAR)	•	•	•
EAR SEAT ALERT	•	•	•
EDESTRIAN APPROACH WARNING SYSTEM	•	•	•
TOP LAMP ACTIVATION IN HIGH REGENERATIVE RAKING MODE		•	•
UDIO / VISUAL & NAVIGATION			
2.3-INCH FULL DIGITAL DRIVER DISPLAY	•	•	
o,8-inch head-up display (windshield type)			
-inch smartphone-link display audio (sda) avigation system, am/fm, usb/bluetooth™ music layer, usb port (front console, type a6′c)	•		
	•		
NDROID AUTO & WIRELESS APPLE CARPLAY	-	-	
OSE® PREMIUM SOUND SYSTEM WITH 9 SPEAKERS SPEAKERS			-
LUETOOTH TM HANDS-FREE SYSTEM WITH VOICE CONTROL	•	•	
LUETOOTH HANDS-FREE SYSTEM WITH VOICE CONTROL	•	•	•
ICHTING & VISIBILITY			
LED LOW AND HICH-BEAM HEADLICHTS WITH MANUAL LEVELLING	•	•	
DAPTIVE LED HEADLIGHTS WITH AUTO LEVELING			•
UTOMATIC HIGH BEAM	•	•	
UTOMATIC DUSK-SENSING HEADLIGHTS		•	•
ED FRONT FOG LIGHTS			
ED DAYTIME RUNNING LIGHTS			
RONT SEQUENTIAL TURN INDICATORS			
RONT RAIN-SENSING WIPERS			
IMENSIONS / WEIGHTS			
VERALL LENGTH / WIDTH / HEIGHT	4,710 / 1,862 / 1,740 mm	4,710 / 1,862	2 / 1,745 mm
VHEELBASE	2,706 mm		
RACK FRONT / REAR	2,700 mm 1,593 / 1,602 mm		
ROUND CLEARANCE	1,593 / 1,602 mm		mm
URNING CIRCLE	122 11111	11 m	
ERB WEIGHT	2,015 kg	2,065 kg	2,110 kg
ROSS VEHICLE WEIGHT / GROSS COMBINATION WEIGHT	2,650 / 4,250 kg	2,750 / A	איי הככי
OWING BRAKED / UNBRAKED	/0	1,600 / 750 kg	1 220 / Pmo www (CAE)
ARGO ROOM WIDTH / CARGO ROOM HEIGHT	1,300 / 870	o mm (SAE)	1,230 / 870 mm (SAE)
ARGO ROOM WIDTH BETWEEN ARCHES ARGO CAPACITY (2ND ROW SEAT UP) - TO SEAT BACK / TO	472 / 645 L (VDA)	1,070 mm (SAE) 469 / 642 L (VDA)	464 / 634 L (VDA)
HEADLINING	,		
CARGO CAPACITY (2ND ROW SEAT FOLDED FLAT) - TO SEAT	780 / 1,392 L (VDA)	766 / 1,378 L (VDA)	761 / 1,373 L (VDA)
ARGO CAPACITY (2ND ROW SEAT FOLDED FLAT) - TO SEAT ACK / TO HEADLINING ARGO ROOM LENGTH (2ND ROW UP)	780 / 1,392 L (VDA) 941 mm	766 / 1,378 L (VDA)	

While we have made every effort to ensure that the specifications are correct at the time of printing, Mitsubishi product is constantly developing. We reserve the right to change the specifications, colours and prices of models and items within this brochure. For current specifications always contact your Mitsubishi dealer.





A VERY WELL MADE WARRANTY

There's no better protection for your new Mitsubishi than our **Diamond Advantage Warranty**. Whichever Mitsubishi you see yourself in, wherever the road takes you, you'll be thoroughly covered from bumper to bumper.

Our Diamond Advantage Warranty comprises a 10 year / 160,000 km powertrain warranty that covers everything from engine to axle; a 5 year / 130,000 km new vehicle warranty; and 5 years' Premium Roadside Assist, which looks after you if the unexpected should happen. It's the warranty designed for complete peace of mind.

The Outlander PHEV battery is covered by an 8 year/160,000km warranty, which is very reassuring protection for one of the vehicle's main components.

Visit mmnz.co.nz for terms and conditions