

SsangYong Motor Company

ssangyong.com.au

SsangYong Australia Pty. Ltd. Tenancy 1, 424 Warrigal Road, Heatherton, Victoria 3202.

This brochure details specifications and features of the 2018 SsangYong Musso. Some driver assistance features and safety features described in this brochure are designed to function using sensors, whose performance may be affected under certain weather or environmental conditions. Not all features will be available on the entire 2018 SsangYong Musso range. Please visit our website www.ssangyong.com.au for more information. This brochure is designed to provide you with a general introduction to the SsangYong range of products (including available optional equipment) referred to, and should be read in conjunction with the latest specification sheet. Image and Illustrations are for information purposes and are indicative only. Because of changes in conditions and circumstances SsangYong* reserves the right, subject to all applicable laws, at any time, at its discretion, and without notice, to discontinue or change the features, designs, materials, colours and other specification sheet should be referred to for information on the availability, ordering and use of features and optional equipment. Always consult an authorised SsangYong Dealer for the latest specification sheet to features, specifications, prices, optional equipment and availability before deciding to place an order.





MUSSO







POWER TO TOW - STRENGTH TO CARRY

The Musso's body-on-frame high strength steel construction, powerful engine, massive 3.5 tonne* towing performance and load carrying capabilities, plus safety systems and driver aids, means this is one work horse that won't let you down, when the going gets tough.







High-intensity-discharge headlamps for excellent night vision; LED daytime running lights, positioning lamps and directional indicators





Side repeater and puddle lamp mounted on the back of the outside mirror

RUGGED YET HANDSOME

The new Musso screams toughness, drawing from SsangYong's 60-year heritage as a leader in 4x4 vehicles. The distinctive front-end is led by a grille that takes its inspiration from the spread wings of a bird in flight. While the bold headlight units group together LED daytime running lights, high-intensity headlamps for better night vision, LED fog lights, positioning lamps and directional indicators. Fashionable deck cover







ALL ROUND GOOD LOOKS

Being a commercial vehicle with a load space fit for a thousand tasks doesn't stop Musso looking good from every angle. The rear end has the same purposeful design as the front, with stylish LED lights and the SsangYong 'shoulder wing' image on the rear tailgate.

The bed is coated with an inner cover for protection, while a foldable tie-down ring is placed at each corner of the truck bed to secure cargo. In addition, an outlet is mounted near the reinforced tailgate to provide electrical power for tools and other devices.



LUXURY OFFICE SPACE







TECHNICALLY BRILLIANT

3D Around-View Monitoring System

This system makes parking easier and safer giving the driver confidence even in the tightest of spaces. The centre display provides an aerial view of the vehicle and any obstacles in the immediate surroundings.

Multimedia

There is a choice of two advanced infotainment systems depending on which spec level you choose. The Ultimate and ELX models come with : AM/FM radio with RDS, Apple CarPlay® and Android Auto to connect your smartphone, MP3, M4A, APE, OGG, WMA, FLAC and WAV file format play, USB port.

Supervision Cluster

An ingenious array of essential information and safety features displayed on a large 7-inch LCD screen. It provides quick, easy access to a whole range of important information. Including a whole range of safety warnings such as lane departure warnings, parking sensors, navigation assist, tyre direction warnings and smart power tailgate warnings.

3D AROUND-VIEW MONITORING **SYSTEM***





*Musso Ultimate model only



Speed-sensing power steering/ Heated steering wheel cover



Brake light failure warning

SUPER-VISION CLUSTER



TRIPLE-MODE DIGITAL SPEEDOMETER DISPLAY



Regular mode

Animation mode



RPM-linked mode

TRIP COMPUTER DISPLAY



Furn signal sound selection Parking assist system





Tyre direction indicator

car's display screen.



APPLE CARPLAY® AND ANDROID AUTO*

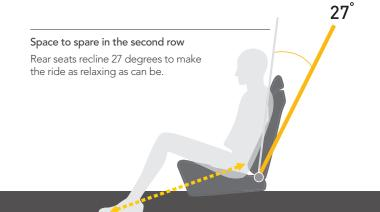
Anyone with an Apple or Android phone can now easily connect to the multimedia system to make calls, check messages, listen to music and navigate via the





ROOM FOR THE WHOLE CREW

The cabin is spacious and luxurious with plenty of shoulder and headroom for five adults. Leg room in the rear is especially generous with a flat floor and rear seats that are able to recline up to 27 degrees. With ventilated and heated seats*, the Musso is a great place to be, rain or shine.





Heated front and rear seats*

Blind Spot Detection (BSD)*

Senses vehicles coming up in the blind spot behind or alongside and warns the driver with a flashing light on the outside mirror.



Lane Change Assist (LCA)* Detects vehicles rapidly approaching from behind and flashes a warning

from behind and flashes a warning light on the outside mirror, alerting the driver.



Rear Cross-Traffic Alert (RCTA)* Assists the driver when reversing by detecting the presence of vehicles or obstacles.



ADVANCED ELECTRONICS TO ANTICIPATE AND AVOID ACCIDENTS

The Musso employs the latest state-of-the-art active safety systems that not only detect but actively avoid possible hazards.

#Vehicle shown with optional accessories

*Musso ELX and Ultimate models only



PULLING POWER

3.5 TONNE TOWING CAPACITY*

With a tough body-on-frame design, high strength steel construction and an imprerssive 400Nm of torque the new Musso - in automatic form - can tow a massive 3.5 tonnes*. That's serious pulling power.





AISIN 6-SPEED AUTOMATIC TRANSMISSION


A high ratio spread optimises shift quality under diverse road conditions. Control of changes in speed is solid, enabling the automatic transmission to shift smoothly. The Manual mode (shifting up or down) delivers rapid responsiveness for a more dynamic driving performance.





FIVE-LINK REAR SUSPENSION SYSTEM -

The axle is connected on the left and right to provide a smooth ride even when the road surface gets rough. Such a system is preferred for off-road operation.





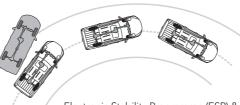


SAFETY ALWAYS A PRIORITY

When it come safety, the Musso is well equipped to protect your most precious cargo.

The Musso comes equipped with six airbags, including curtain airbags. The electronic stability programme monitors road conditions and vehicular status constantly, adjusting engine output and braking whenever the driver is about to lose control. The new Musso also comes with a locking differential system to provide better traction on steep and slippery gradients, and to increase towing performance.

ESP Electronic Stability Programme ____





Electronic Stability Programme (ESP) & Anti-Rollover Protection (ARP) & Brake Assist System (BAS)



Emergency Stop Signal (ESS)



Hill Start Assist (HSA)



Hill Descent Control (HDC)

6 AIRBAGS

- 1 Driver's airbag

- 5, 6 Curtain airbags



LOCKING DIFFERENTIAL



On muddy or snowy surfaces, one wheel may slip or be lifted into the air. In this case, the locking differential forces both wheels on an axel to turn in unison, allowing the vehicle to recover its traction.

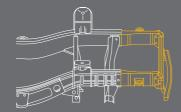
ADVANCED AUTOMOTIVE HIGH-STRENGTH STEEL

High-density, high-tensile-strength steel plate makes up 79.2% of all the steel plate used in the body-chassis, providing superb rigidity and protection against deformation in a collision.



QUAD FRAME

Unlike with a monocoque structure, the engine and suspension system are attached directly to the frame, blocking the heavy shock experienced when traveling over rough road surfaces or speed bumps and ensuring maximum handling stability.



CRASH ZONE BOX

The 'crash zone' refers to that part of frame that conveys the most shock from a frontal collision . This 'box' is designed to absorb that force, thereby protecting the people inside.



THE STRONG SILENT TYPE

The Musso body is mounted on the new-concept 'Quad Frame,' which minimises most of the noise from the road surface and engine noise to the interior. The 'Quad Frame' has also been engineered specifically to minimse the injury to occupants in a collision. The body has been reinforced as well with stronger materials and expanded section sizes.

READY FOR ACTION

Built tough with high strength steel construction, powerful engine, massive towing performance and loaded with all the latest creature comforts, the new Musso is ready for whatever you throw at it.



MUSSO FEATURES AND APPOINTMENTS













Welcome system



Safety powered window



Front fog lamps



Pole antenna



Tyre pressure monitoring system

(!)











Safety-powered sunroof



Bed dimensions



Reinforced tailgate



Cluster with 3.5" trip computer



Telescopic steering wheel system



Tilt steering wheel system



8" smart audio

Manual air-conditioner



2 din audio with MP3 player



Remote control switches and cruise control system on the steering wheel



Integrated switch module



Headlamp control and automatic washer switches

FEATURES AND CONVENIENCES



Overhead console



Front camera module with rain-sensing and automatic light control unit





Door step lamps



Door map pocket



2nd row cup-holder







Assist grips on the B pillar



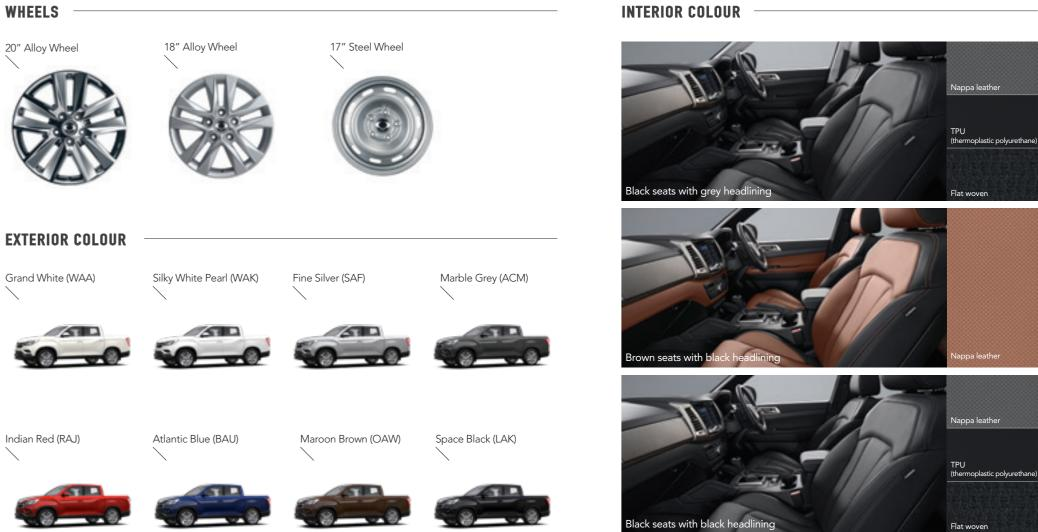



Glovebox and centre console box



















Deck hook



Deck power outlet

WHEELS AND COLOUR GUIDE

FEATURES LIST

MECHANICAL	EXTERIOR	SAFETY	CONVENIENCE		ENGINE DRIVEN WHEELS TRANSMISSION EMISSION Overall length mm			Diesel Part time 4WD		
e-XDi 220 2.2L diesel engine	Integrated projection headlamps	Blind spot detection (BSD)	Electronic cruise control							
6-speed manual transmission with gear shift indicator	25W HID headlamps	Rear cross traffic alert (RCTA)	Windshield wiper de-icer					6MT	6AT	
-speed automatic with thumbs-up switch on	Outside rearview mirrors with side repeater and	Lane change assist (LCA)	Electrochromic inside rearview mirror					Eur	o 6	
earshift knob	puddle lamps	High-strength-steel construction	Headlamp leveling device					5,095		
art-time 4WD with shifting on the fly	Aero-blade wipers	Ultra-rigid Quad Frame for greater strength,	Auto light control and rain sensing wiper		Overall width Overall height		mm	1,950 1,840		
ouble-wishbone front suspension system with	Outside door handles in body colour and with	less vibration and noise	Outside door mirrors that can be electrically controlled,							
bil springs	hidden key hole	Door impact beams for optimal protection from	folded and heated				mm			
ive-link rear suspension system with coil springs	Clean sill doors	side collisions	Tinted glass (Windscreen, Front, Rear)	EXTERIOR	Wheelbase		mm	3,100		
ont-ventilated disc brake and rear disc brake	Fashionable roof rack (optional extra)	Electronic stability programme (ESP) with	Safety power windows	DIMENSIONS	Track	Front	mm	1,6	40	
and parking brake	Pole antenna	traction control system (TCS),	One-touch triple turn-signal lamp		nuck	Rear	mm	1,640		
5L fuel tank	Safety power sunroof	hill descent control (HDC), active roll-over protection (ARP) and	Supervision cluster with		Overhang	Front	mm	89	0	
Trailer hitch mounting	Front & rear fog lamps	emergency stop signal (ESS)	7" colour TFT-LCD trip computer			Rear	mm	1,105		
	Daytime running lamps	 Dual airbags for driver and front passenger 	Segment cluster with 3.5" mono TFT-LCD trip computer 2-Din audio system with MP3 player SD 8" smart audio with rearview camera WEI0		Ground clearance		mm	215		
	Deck cover	 — Side airbags for driver and front passenger 			Gross vehicle weight		kg	2,810	2,860	
		Curtain airbags for front and rear passengers					-	2,060	2,000	
		Front seatbelt load limiters and pre-tensioners		WEIGHT	Kerb weight		kg	,		
EATS	INTERIOR	Airbag on/off switch for front passenger	3D around-view monitoring (AVM) system		Gross trailer Braked kg weight Unbraked kg		3,500			
way power-adjustable driver's seat	Sunvisors with illumination	Seatbelt reminder for the driver	Four speakers / Six speakers			Unbraked	kg	750		
way power-adjustable front passenger's seat	Glovebox with lamp and key lock	Child seat anchorage	USB and AUX. slot		Fuel		-	Die	sel	
olding 2 nd -row seats with folding centre armrest	Mobile ashtray	Childproof safety lock	Bluetooth hands-free		Fuel tank		L	7	75	
eated seats for front and rear	B-pillar assist grip	Speed-sensitive door lock	Audio remote control switches on steering wheel		Capacity		сс	2157		
ont ventilated seats	Stainless-steel front-door scuff	Tyre pressure monitoring system (TPMS)	Car connectivity		Bore X stroke		mm	86.2 × 92.4		
ding front headrests	Polypropylene rear door scuff	Visual VIN	(Apple Carplay & Google Android Auto)		Compression ratio		-	15.5:1		
emium Nappa leather seat cover	Leather cover for manual transmission gear knob		Front obstacle warning system (4 sensors)	ENGINE	Number of cylinders	5	_	4 in-line 133 @ 4,000 rpm		
20 (thermoplastic polyurethane) seat cover	Paint inside door handle		Rear obstacle warning system (4 sensors)			-	kW/rpm			
Cloth seat cover	Floor mat		Dual smart-key system, including window control and		Max. power			225/5,500		
			auto closing functions				ps/rpm	,		
			12V power jacks on deck		Max. torque		Nm/rpm	400 Nm @ 1,400-2,800		
			Deck hook		Transmission		-	6MT	6AT	
STEERING	WHEEL AND TYRE	AIR CLIMATE			CO ₂ (combined)		g/km	195 to 211	185 to 22	
rdraulic power steering	17" steel wheels 235/70 tyres	Front manual air conditioning system		FUEL CONSUMPTION	Combined		L/100km	7.9	8.6	
eed-sensitive power steering	17" alloy wheels 235/70 tyres	Air quality control system			Urban		L/100km	9.7	10.9	
ather steering wheel cover	18" alloy wheels 255/60 tyres	Rear air vent on centre console back			Extra Urban		L/100km	6.9	7.2	
anually-controlled tilt and telescopic steering	20" sputtering wheels 255/50 tyres (Chrome finish)									

STEE

Hydraul Speed-s Leather Manually-controlled tilt and telescopic steering Electric steering column lock Heated steering wheel cover

20" sputtering wheels 255/50 tyres (Chrome finish) Tyre repair kit Full-sized spare tyre

TECHNICAL DATA

DIMENSIONS







• The fuel economy can vary according to road conditions or driver's habits. • The above technical data can vary slightly. #Vehicle shown with optional accessories