





Modern design.

Distinctive front end with honeycomb structure, dynamic and clear lines, and numerous enhancements for better efficiency.

Proven quality.

Use of durable materials, high-quality workmanship and reliable new-generation engines.

Load compartment with new strengths.

A wider sliding door for the maxi, optional electric power closing system for sliding doors and tailgate, optimised LED load compartment lighting and versatile floor coverings.

State-of-the-art driver assistance systems*.

So that every journey ends just as relaxed as it started, the Caddy Cargo comes with a host standard safety and driver assistance features such as Front Assist with City Emergency Braking System, Driver Alert, Brake Assist, plus rear view camera as standard. Plus additions of driver assist features like line Lane Assist, Travel Assist and Emergency Assist, that are capable of making preventive interventions in critical situations.

Even more digital.

The innovative cockpit includes an optional highresolution Digital Cockpit, plus offers a range of infotainment systems with up to 25.4 cm (10-inch) touchscreen with all including App-connect~ as standard.

^{*}Safety technologies are designed to assist the driver, but should not be used as a substitute for safe driving practices.
-App-Connect is compatible for selected apps with the latest smartphone versions of iOS and Android, active data service, and connection cable (sold separately).



Standard features for all Caddy Cargo variants

Interior

- · Cloth seat upholstery, Double Grid pattern
- · Redesigned dash panel and driver cockpit
- Height-adjustable driver's and passenger seat with manually adjustable lumbar support
- Leather-wrapped multifunction steering wheel, height and reach adjustable
- · Cleverly thought out storage system including roof shelf
- · Illuminated glove compartment, with lockable lid
- Rubber flooring in the driver's compartment
- · LED interior lights in both cabin and load area
- · Cabin partition with window and grille
- Dual-clutch transmission DSG selector lever with shift-by-wire technology (DSG)
- · Gearshift wrapped in Leather (Manual)

Safety and Driver Assistance

- Front Assist with City Emergency Braking and pedestrian and cyclist detection*
- · Cruise Control with speed limiter
- Driver Fatigue Detection*
- · Hill-Start Assist
- · Lane assist with lane departure warning
- · Multi-Collision Brake (MCB)
- · Electronic Stabilisation Programme (ESP)
- · Traction Control System (TCS)
- Anti-Lock Braking System and Brake Assist
- · Electric parking brake with auto hold function
- Driver and front passenger, front, side and curtain airbags.
 Plus centre airbag in front
- · Driver and front passenger seat belt warning
- · oncoming vehicle breaking when turning
- · Reverse Parking Sensors*
- Rear View Camera*
- · Oncoming vehicle breaking when turning

Exterior

- · H7 twin halogen headlights
- Separate daytime running light (DRL) with automatic headlight range control
- 16" black steel wheels, with full trim cover
- · Full sized steel spare wheel
- · Single sliding door, left, 695mm wide
- · Rear barn doors, with windows
- Black front and rear bumpers
- · Exterior mirrors, power-adjustable and heated

Functional

- 8.25" (20.96cm) Composition radio with colour touch screen
- Four (4) loudspeakers
- 2 x USB C ports
- · App-Connect~
- Comfort wireless charging
- · Bluetooth® phone and audio streaming compatibility
- · Multifunctional steering wheel audio controls
- · Electronic immobiliser
- Central locking with remote control
- Power windows and exterior mirrors
- · Manually controlled air conditioning
- · 12V socket in load area and dash
- · Dimming breakaway interior rear-view mirror
- · Separate driver/load compartment locking functionality
- Stop/start system
- Windshield wiper intermittent control with light sensor
- · Rear window wiper and washer system with intermittent control

Additional standard equipment for Cargo Cargo Maxi

Exterior

- Maxi 17" black steel wheels, with full trim cover
- · Dual sliding doors, left and right, 836mm wide
- 353mm longer in comparison to SWB Cargo











^{*} Safety technologies are designed to assist the driver, but should not be used as a substitute for safe driving practices.

App-Connect is compatible for selected apps with the latest smartphone versions of iOS and Android, active data service, optional connection cable (sold separately).

Two in one. The Caddy Crewvan The Crewvan is your best option if you need a Caddy for professional as Highlights well as private use. The robust 5-seater has all the features that have made · Safer than ever before the Caddy a best-seller - hard-wearing materials, high-quality workmanship · Improved drive characteristics for both and a flexible interior. passenger and commercial requirements · Robust interior · More digital than ever · Brand new more efficient engines Features include the fully panelled passenger compartment and the · Flexibility at its core · Proven Volkswagen quality curtain airbags for the second seat row. This makes the Crewvan safer and more comfortable than ever before.

Standard features for all Caddy Crewvan

Interior

- · Cloth seat upholstery, Double Grid pattern
- · Redesigned dash panel and driver cockpit
- Height adjustable driver's and passenger seat with 4-way power-adjustable lumbar support
- Leather-wrapped multifunction steering wheel, height and reach adjustable
- · Cleverly thought out storage system including roof shelf
- · Illuminated glove compartment, with lockable lid
- Rubber flooring in the driver's compartment
- 5 LED interior lights in passenger compartment
- Dual-clutch transmission DSG selector lever with shift-by-wire technology
- 3-seater bench seat in second row, folding, double-folding and removable
- Rubber flooring in driver, passenger and load compartment
- Front centre armrest, height longitudinally adjustable w/ 2 beverage holders in front and 2 vents in rear

Safety and Driver Assistance

- Front Assist with City Emergency Braking and pedestrian and cyclist detection*
- · Cruise Control with speed limiter
- · Driver Fatigue Detection*
- Hill-Start Assist
- · Multi-Collision Brake (MCB)
- · Electronic Stabilisation Programme (ESP)
- Traction Control System (TCS)
- · Anti-Lock Braking System and Brake Assist
- · Electric parking brake with auto hold function
- Driver and front passenger, front, side and curtain airbags.
 Plus centre airbag in front
- Curtain Airbags for outer seats in 2nd row
- Driver and passenger seat belt warning
- Child seat anchors (except centre seat in 2nd row) and top tether on all seats in passenger cabin
- Electrical child safety lock for the sliding doors
- Lane Assist Lane keeping system*
- · Oncoming vehicle braking when turning*
- · Reverse Parking Sensors*
- · Rear View Camera*

Exterior

- · H7 twin halogen headlights
- Separate daytime running light (DRL) with automatic headlight range control
- · Maxi 17" black steel wheels, with full trim cover
- · Full sized steel spare wheel
- Dual sliding doors, left and right, 836mm wide
- · Rear barn doors, with windows
- Black front and rear bumpers
- · Exterior mirrors, power-adjustable and heated
- Fixed windows in passenger and rear compartment
- Black painted exterior mirror housings, body coloured door handles and silver sliding door rail

Functional

- · 8.25" (20.96cm) Composition radio with colour touch screen
- Six (6) loudspeakers
- 2 x USB C ports
- · App-Connect~
- · Comfort wireless charging
- Bluetooth® phone and audio streaming compatibility
- · Multifunctional steering wheel audio controls
- · Electronic immobiliser
- · Central locking with remote control
- · Power windows and exterior mirrors
- · Manually controlled air conditioning
- · 12V socket in load area and dash
- · Dimming breakaway interior rear-view mirror
- · Separate driver/load compartment locking functionality
- · Stop/start system
- · Windshield wiper intermittent control with light sensor
- · Rear window wiper and washer system with intermittent control







^{*} Safety technologies are designed to assist the driver, but should not be used as a substitute for safe driving practices.

[~] App-Connect is compatible for selected apps with the latest smartphone versions of iOS and Android, active data service, optional connection cable (sold separately). Images shown for illustrative purposes only and varies from standard specification. Images shown include optional Digital Cockpit, LED Main Headlamps with LED Separate Daytime Running Light, Black Roof Rails and Lifting Tailqate.



SI engines 1.5L TSI220 (84kW, 220Nm Front-wheel Drive 6-speed manual gearbox Combined Fuel Consumption From 6.4L/100km** 1.5L TSI220 (84kW, 220Nm) Front-wheel Drive 7-speed dual clutch gearbox DSG Combined Fuel Consumption From 6.2L/100km** **TDI** engines 2.0L TDI280 (75kW, 280Nm)

Front-wheel Drive 6-speed manual gearbox Combined Fuel Consumption From 4.9L/100km**

2.0L TDI320 (90kW, 320Nm)

Front-wheel Drive 7-speed dual clutch gearbox DSG Combined Fuel Consumption From 4.9L/100km**

More efficient engines. The three combustion engines of the Caddy are among the most efficient and economical TSI and TDI engines that have ever been installed in a Caddy.

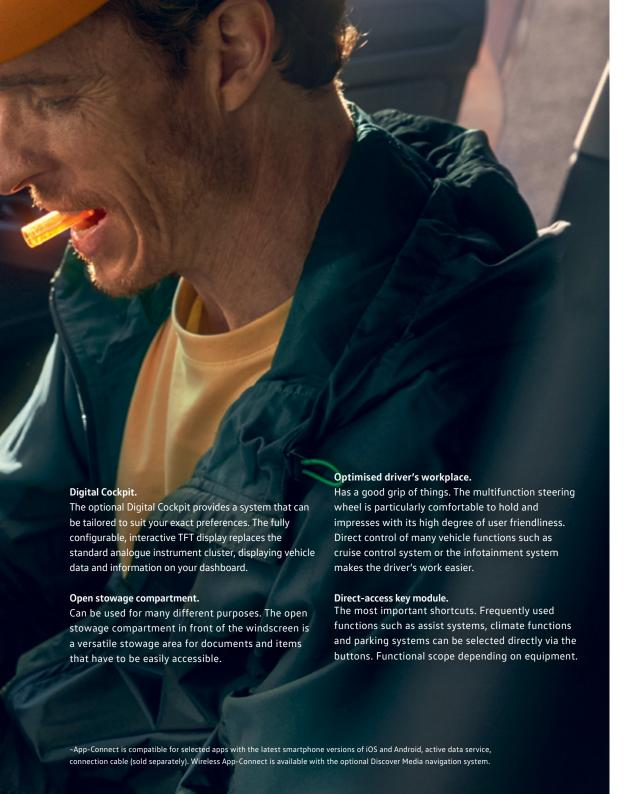
No time for idling. The Caddy Cargo can be equipped with a 7-speed dual-clutch gearbox for fully automatic gear changes, delivering swift, seamless shifting and increases efficiency beyond that of any traditional automatic.













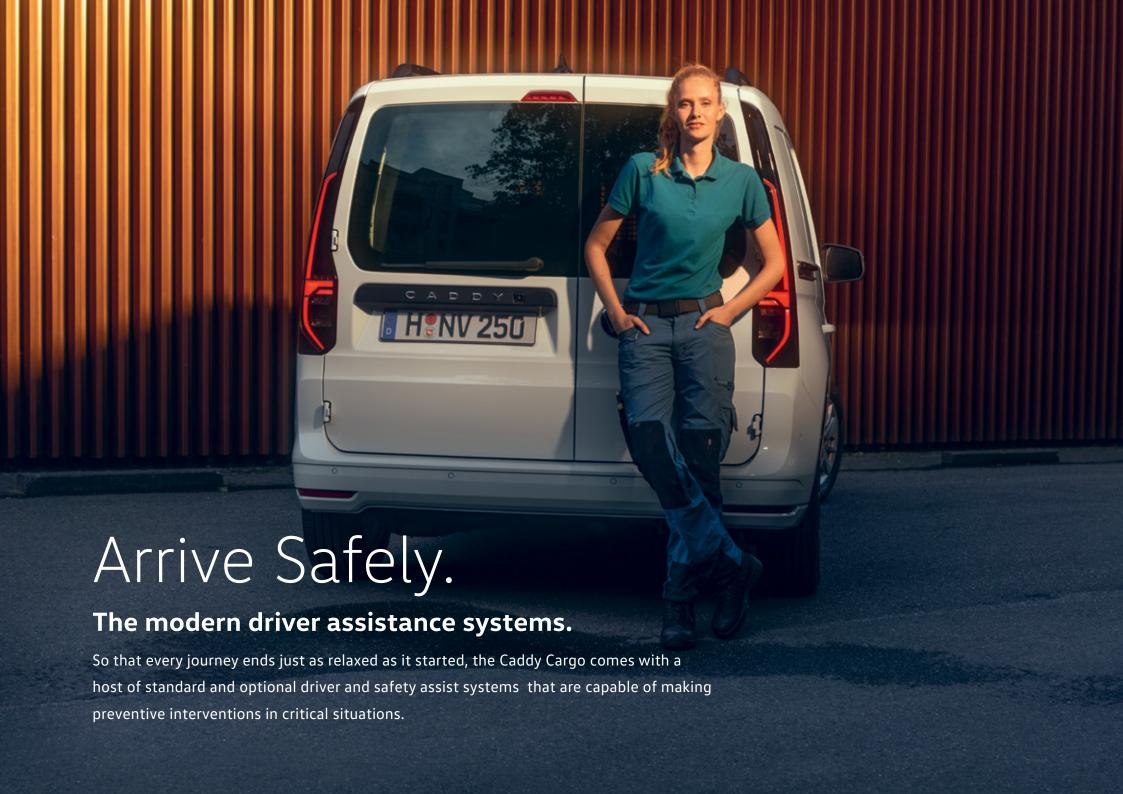
O1 Multifunction steering wheel. Has a good grip of things. The multifunction steering wheel is particularly comfortable to hold and impresses with its high degree of user friendliness. Direct control of many vehicle functions such as cruise control system or the infotainment system makes the driver's work easier.



O2 Composition Audio radio system. This system offers a 20.9 cm (8.25-inch) colour touch display, 4 loudspeakers (Cargo) 6 loudspeakers (Crewvan), two USB-C ports in the centre console, Bluetooth® interface. It also includes App-connect~ as standard.



O3 Discover Media navigation system. In addition to the Composition Audio system, this option offers a 25.4 cm (10-inch) colour touch display, 2D /3D navigation, plus a wide range of map options and also includes wireless App-connect~ as part of the package.





Driver Fatigue Detection*. Uses visual and audible warning signals to recommend that the driver takes a break as soon as it registers driving behaviour that indicates fatigue. |C|CR|



Seatbelt warning. Visual warning when the engine is started and an audible warning is emitted, if the driver's and/or passenger seatbelts are not fastened. | C | CR |



Airbags. Driver & passenger front, side and curtain airbags provide the best possible protection in the event of head-on or side impacts. The Crewvan includes and additional 2 side curtain airbags for the second row of seats. | C | CR |



Cruise Control with speed limiter. At 30km/h and above, the system maintains the set speed throughout uphill and downhill inclines when activated. | C | CR |



Anti-Lock Braking System (ABS). Prevents the wheels from locking and thereby maintains manoeuvrability. | C | CR |



Electronic Stabilisation Program (ESP). Standard feature that prevents under- and over-steering through targeted braking of the individual wheels. | C | CR |



Electronic Differential Lock (EDL). Distributes the engine torque to the tyres without slippage. | C | CR |



Traction Control Systems (TCS). Prevents wheels from spinning excessively. \mid C \mid CR \mid

Tyre pressure monitoring system. Displays the current pressure for every tyre and warns of deviations from the set pressure.

| C | CR |

Hill Hold Assist. This prevents the vehicle from rolling back on inclines, making it easier to start off on uphill slopes.

| C | CR |



Front Assist with City Emergency Braking and pedestrian and cyclist detection*. Uses a radar system to detect situations where the distance to the vehicle in front is critical and reduces the vehicle's stopping distance. In dangerous situations, the system alerts the driver using visual and acoustic signals, and with a warning jolt of the brakes.

| C | CR |



Adaptive Cruise Control (ACC)*. 2.0 with "Stop and Go" function. Helps to maintain the correct distance from the vehicle in front and drives off again after a short standstill time in traffic jams or urban traffic. | C | CR |

Multi-Collision Braking. Triggers braking after a collision, with the aim of preventing secondary crashes, activated when two independent sensors detect an accident. After a short delay, the vehicle begins a phased braking action down to 10 km/h, during which the driver can take over at any time.

| C | CR |

Electromechanical Power Steering. The speed-dependent steering with active reset improves your driving feeling and safety and achieves steering precision. | C | CR |

Blind Spot Monitoring with Rear Traffic Alert*. The Blind Spot Monitor with Rear Traffic Alert system supports the driver in assessing and avoiding dangerous situations, especially in critical situations, e.g. city and heavy traffic. The Blind Spot Monitor detects cars and motorcycles in the driver's blind spot and highlights these vehicles via a LED indicator in the door mirror. Rear Traffic Alert warns the driver of approaching traffic at the rear of the car when reversing via an audible warning followed by a visual message in the Optical Parking System (OPS). | C | CR |

Rear View Camera (RVC)*.

Simplifies parking by showing a limited view of the area behind the vehicle on the display of the radio. Additional guidelines help the driver manoeuvre into the space. |C|CR|

Rear Park Distance Control (PDC)*. Emits audible warnings when obstacles are detected of or behind the vehicle when parking, and also provides a visual display of the vehicle's distance from these obstacles. | C | CR |

Park Assist*. Park Assist aids positioning into parking spaces. When reverse is engaged, the vehicle assumes control of the steering. All that's required of the driver is to operate the pedals, whilst keeping a good lookout. |C|CR|



Rear Cross Traffic Alert. Monitors the road at right angles to the parking space when reversing out of a parking bay, detects approaching objects and prevents imminent collisions by an automatic braking intervention. | C | CR |





Travel Assist with Emergency Assist. Combines the functions of ACC 2.0, "Lane Assist", and "Emergency Assist" for relaxed long-distance driving. | C | CR |



Lane keeping system "Lane Assist" with counter steering assistance. Detects the vehicle lane by means of a multifunction camera and corrects unintentional departure from the lane as from 60 km/h by corrective counter steering. | C | CR |



Emergenyc Assist. Reduces the risks if the driver's ability to control the vehicle is impaired. The system initially reacts to inactivity with an acoustic warning and waking jolts and subsequently initiates safe braking of the vehicle. |C|CR|



Lane change system "Side Assist". Warns about vehicles approaching from behind or that are already in the blind spot by means of an LED light in the respective exterior mirror.

| C | CR |




Rear View*. Brakes automatically when driving into and out of parking spaces if the Park Distance Control sensors or the rear radar detect an obstacle. | C | CR |

Standard Optional extra | C | Cargo | CR | Crewvan

*Safety technologies are designed to assist the driver, but should not be used as a substitute for safe driving practices.

Built for big jobs.

Tackle the tougher tasks of the day without any worries. Thanks to its rugged materials and innovative technology, the Caddy Cargo is ready to do practically anything you ask of it.



01 Partition. Keeps your back free with plenty of space. The optimised convex shape of the partition extends into the load compartment and therefore creates plenty of space in the shoulder area for both driver and front passenger. | C |



02 High roof load. Turns the common conception about small vans upside down. With a roof load of up to 100 kg, the Caddy Cargo turns the roof into a serious loading zone for many different loads. | C | CR |



03 Lashing eyes. Keep their promise. The six folding lashing eyes secure heavy loads rock-solid on the vehicle floor of the Caddy Cargo. | C |



04 Tailgate with window. Opens particularly smoothly and can also be used as a shelter in the rain thanks to its large opening height. The wide window cutout extends the field of visibility. | C | CR |



05 Rear wing doors without windows. The roof-high rear wing doors are split in the ratio $\frac{1}{2}$ to $\frac{1}{2}$ and have a maximum opening angle of around 180°. | C | CR |





06 Rubber floor covering. Increases safety thanks to an non-slip surface. The robust rubber floor covering can be simply washed clean in the event of heavy soiling. |C|

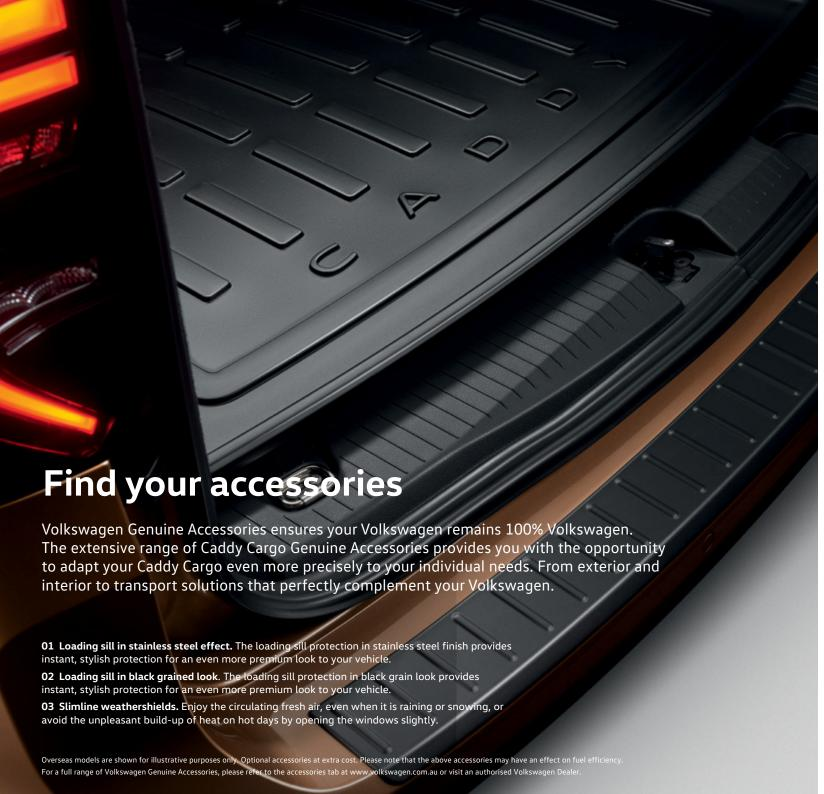
07 Wooden floor. Can easily cope with even hard blows. The particularly sturdy load area covering made of multi-bonded beech wood protects the vehicle floor and impresses with its water-resistant and non-slip surface. | C |

LED load compartment lighting. Reaches into even the darkest corner. The energy-saving LED technology protects the vehicle battery and ensures improved illumination of the entire load compartment. | C | CR |

Maxi sliding door. Euro pallets can be loaded lengthways. Together with the longer wheelbase, the sliding door has also increased in size by 141 mm on the Caddy Cargo Maxi to offer a total Maxi sliding door width of 836 mm. | C |



Image shown for illustrative purposes only and varies from standard specification. Caddy Cargo Shown is a Maxi variant with optional 17 Inch Alloy Wheels "Barahona", Black Roof Rails, Black Painted Exterior Mirror Housings, Body-Coloured Door Handles, Silver Sliding Door Rail, Rear LED Combination Lamps and LED Main Headlamps with LED Separate Daytime Running Light.





















Solid paint finishes 01 Candy White 02 Cherry Red 03 Pure Grey **04** Bright Orange

| Metallic paint finishes | |
|-------------------------|---|
| 05 Reflex Silver | • |
| 06 Mojave Beige | • |
| 07 Costa Azul | • |
| 08 Golden Green | • |
| 09 Fortana Red | • |
| 10 Indium Grey | • |
| 11 Copper Bronze | • |
| 12 Starlight Blue | • |
| | |

| Pearl effect paint finishes | |
|-----------------------------|---|
| 13 Deep Black | • |

Please note that Metallic and Pearl Effect paint are optional at extra cost. Please contact your Volkswagen Dealer for further information on colours and upholstery combinations.

Images shown for illustrative purposes only and varies from standard specification. Caddy Cargo SWB variant shown with optional 16 Inch Alloy Wheels "Vienna", Black Roof Rails, Body Coloured Bumpers, Black Painted Exterior Mirror Housings, Body-Coloured Door Handles and Silver Sliding Door Rail, LED Main Headlamps with LED Separate Daytime Running Light and Driver's Side Sliding Door. Caddy Cargo Maxi variant shown with optional 17 Inch Alloy Wheels "Barahona", Black Painted Exterior Wirror Housings Body-Coloured Door Roof Pails. Roof Rails, Black Painted Exterior Mirror Housings, Body-Coloured Door Handles, Silver Sliding Door Rail, Rear LED Combination Lamps and LED Main Headlamps with LED Separate Daytime Running Light.

Solid paint finishes









Metallic paint finishes

















Pearl effect paint finish



Wheels






16"



17"

Seat Upholstery



| Wheels | SWB | Maxi |
|----------------------------------------------------------------------------------------------------------------------------|-----|------|
| 01 Steel wheel with wheel trim 6.5 J x 16. In Black, With 205/60 R 16 tyres. | • | - |
| 02 Vienna alloy wheel 6.5 J x 16. In Brilliant Silver, With 205/60 R 16 tyres. | • | |
| 03 Steel wheel with wheel trim 6.5 J x 17. | | • |
| In Black. With 215/55 R 17 tyres. 04 Barahona alloy wheel 6.5 J x 17. In Brilliant Silver. With 215/55 R 17 tyres. | • | • |



| Seat upholstery | |
|--------------------------------------------------------------|---|
| 05 Cloth seat upholstery, Double Grid pattern | • |
| 06 Leatherette seat upholstery, Pure Diamond pattern# | • |

Leatherette consists wholly of artificial leather.

The print process does not allow for exact reproduction of the exterior or the upholstery colours. Please contact your Volkswagen Dealer for further information on colours and upholstery combinations.

Specifications

| Engine | | 1.5 litre TSI220 | | 1.5 litre TS | 51220 | | 2.0 lit | re TDI280 | | 2.0 litre TDI320 | | |
|------------------------------------------------|-------------------------------|----------------------------------------|-------------------------------|---------------------------------------------------|---------------------------------------------------------------|---------------------|----------|-------------------------------------------------|--------------------------|----------------------------------------------------------------------------------|------------------------------|--|
| Туре | | 4-cylinder Dire | ct injection/turbochar | ger 4-cylinder | Direct injection/turbo | ocharger | | nder Common rail dire st-gas turbocharger | ect injection/ | 4-cylinder Common rail direct injectio exhaust-gas turbocharger 90 @ 4,250 | | |
| Max power, kW @ rpm | | 84 @ 4,500 - 6 | ,000 | 84 @ 4,50 | 0 - 6,000 | | 75 @ | 2,750 - 4,250 | | | | |
| Max torque, Nm @ rpm | | 220 @ 1,750 - | 3,000 | 220 @ 1,7 | 50 - 3,000 | | 280 @ | 1,500 - 2,500 | | | | |
| Cubic capacity, litres/cc | | 1498 | | 1498 | | | 1,968 | | | 1,968 | | |
| Fuel type (recommended) | | Premium Unlea min. RON 95 D | | | Premium Unleaded, min. RON 95 DIN EN 228 Diesel DIN EN 590 | | | Diesel DIN EN 590 | | | | |
| Fuel tank capacity, L | | 50 | | 50 | | | 50 | | | 50 | | |
| Transmission Driven wheels | | 6-speed manua Front-wheel dr | • | 7-speed dual clutch gearbox DSG Front-wheel drive | | | | 7-speed dual clutch Front-wheel drive | gearbox DSG | | | |
| BlueMotion Start/Stop sys | stem^ | • | | • | | | • | | | • | | |
| AdBlue | | _ | | | - | | • | | | • | | |
| Fuel Consumption ** - Car Combined, L/100km | rgo 6.4 6.2 4.9 | | | 4.9 | | | | | | | | |
| Fuel Consumption ** - Car | rao Mavi | 6.4 | | 6.2 | | | 4.9 | | | 4.9 | | |
| Combined, L/100km | igo maxi | 0.4 | | 0.2 | 0.2 | | | | | | | |
| Fuel Consumption ** - Cre Combined, L/100km | ewvan | _ | | 6.2 | | | _ | | | 4.9 | | |
| | Cargo TSI220 Manual | Cargo TSI220 DSG | Cargo TDI280 Manual | Cargo TDI320 DSG | Cargo Maxi TSI220 Manual | Cargo N TSI220 | | Cargo Maxi TDI280 Manual | Cargo Maxi TDI320 DSG | Crewvan TSI220 DSG | Crewvan TDI320 DSG | |
| Running Gear | | | | | | | | | | | | |
| Suspension | | | | | | | | | | | | |
| Front Axel | | | | | MacPher | son strut | | | | | | |
| Rear Axel | | | | Lor | ngitudinally guided rig | jid axle wi | th Panha | ard rod | | | | |
| Steering | | | | | Electromechanic | al power s | teering | | | | | |
| Brake Systems | | | Anti-Lock | | (ABS) with Electronic Stabilisation Program | | | | ke Assist | | | |
| Brakes | | | | | | | | | | | | |
| Front | 15-inch disc brakes | 16-inch disc brakes | 15-inch disc brakes | 16-inch disc brakes | 16-inch disc brakes | 16-inch disc bra | | 16-inch disc brakes | 16-inch disc brakes | 16-inch disc brakes | 16-inch disc brakes | |
| Rear | 15-inch disc brakes | 15-inch disc brakes | 15-inch disc brakes | 15-inch disc brakes | 15-inch disc brakes | 16-inch disc bra | | 15-inch disc brakes | 16-inch disc brakes | 16-inch disc brakes | 16-inch disc brakes | |

· Standard equipment

Full vehicle specifications are available at www.volkswagen.com.au

disc brakes

[^]The Start/Stop system is designed to reduce fuel consumption and CO2 emissions. It achieves this by automatically switching off the engine while the vehicle is stationary and then starting it again automatically when the driver wants to drive off. There are certain operating conditions where the Start/Stop system is deactivated (e.g. during engine warm-up), please refer to the owner's manual for full operating information.

^{**}Fuel consumption figures according to ADR 81/02 derived from laboratory testing. Factors including but not limited to driving style, road and traffic conditions, environmental influences, vehicle condition and accessories fitted, will in practice in the real world lead to figures which generally differ from those advertised. Advertised figures are meant for comparison amongst vehicles only.

Weights and Capacities

| Wainher Counc | Cargo TSI220 Manual | Cargo TSI220 DSG | Cargo TDI280 Manual | Cargo TDI320 DSG |
|----------------------------------|------------------------|---------------------|---------------------|---------------------|
| Weights - Cargo | | | | |
| Gross Vehicle Weight (GVM), kg | 2,150 | 2,150 | 2,220 | 2,250 |
| Unladen Mass, kg | 1,404 | 1,433 | 1,473 | 1,508 |
| Payload, kg | 746 | 717 | 747 | 742 |
| Front / Rear axle load limit, kg | 1,110 / 1,310 | 1,090 / 1,210 | 1,130 / 1,240 | 1,160 / 1,240 |
| Roof Load, kg | 100 | 100 | 100 | 100 |
| Towing Capacity, kg≠ | | | | |
| Braked | 1,400 | 1,500 | 1,500 | 1,500 |
| Unbraked | 710 | 720 | 740 | 750 |
| Towbar Load Limit, kg | 75 | 75 | 75 | 75 |
| | Cargo Maxi | Cargo Maxi | Cargo Maxi | Cargo Maxi |
| Weights - Cargo Maxi | TSI220 Manual | TSI220 DSG | TDI280 Manual | TDI320 DSG |
| Gross Vehicle Weight (GVM), kg | 2,250 | 2,250 | 2,300 | 2,350 |
| Unladen Mass, kg | 1,486 | 1,515 | 1,557 | 1,593 |
| Payload, kg | 764 | 735 | 743 | 757 |
| Front / Rear axle load limit, kg | 1,110 / 1,310 | 1,140 / 1,310 | 1,170 / 1,330 | 1,200 / 1,330 |
| Roof Load, kg | 100 | 100 | 100 | 100 |
| Towing Capacity, kg≠ | | | | |
| Braked | 1,400 | 1,500 | 1,500 | 1,500 |
| Unbraked | 740 | 750 | 750 | 750 |
| Towbar Load Limit, kg | 75 | 75 | 75 | 75 |
| | Crewvan | Crewvan | | |
| Weights - Crewvan | TSI220 DSG | TDI320 DSG | | |
| Gross Vehicle Weight (GVM), kg | 2,350 | 2,450 | | |
| Unladen Mass, kg | 1,637 | 1,702 | | |
| Payload, kg | 713 | 748 | | |
| Front / Rear axle load limit, kg | 1,150 / 1,150 | 1,220 / 1,150 | | |
| Roof Load, kg | 100 | 100 | | |
| Towing Capacity, kg≠ | | | | |
| Braked | 1,400 | 1,500 | | |
| Unbraked | 750 | 750 | | |
| Towbar Load Limit, kg | 75 | 75 | _ | |

Full vehicle specifications are available at www.volkswagen.com.au

^{1.} The Unladen Mass (UM) includes 10L of fuel, vehicle fluids and no occupants. Figures quoted are for base model vehicles only.

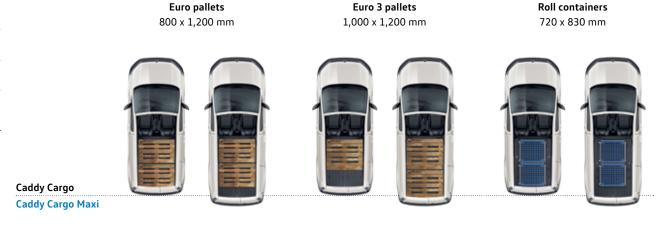
^{2.} Payload figures determined by subtracting 'Unladen Weight' from total 'Gross Vehicle Mass' (GVM). A vehicle's final payload, given the different configurations, can only be determined by weighing the individual vehicle and comparing to the known GVM. Figures quoted are for base model vehicles only.

[#]When fitted with Volkswagen Genuine Tow Bar. Towing capacities are applicable to Volkswagen Genuine Accessory Tow Bar. Towing capacity figures are maximum figures and actual towing capacity depends on factors including the laden mass of the vehicle, driving conditions and fitment of any accessories. Volkswagen Group Australia does not endorse or will not be held liable for any claim, loss or damage arising from the use or fitment of electronic trailer brakes.



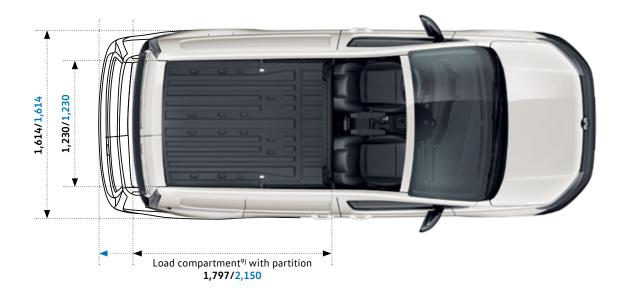
| Dimensions ¹⁾ | Caddy Cargo | Caddy Cargo Maxi | | | | |
|----------------------------------------|--------------------------------|--------------------------------|--|--|--|--|
| Load compartment | | | | | | |
| Volume ²⁾ in m ³ | 3.1 | 3.7 | | | | |
| Width x height in mm | 1,614 x 1,272 ³⁾ | 1,614 x 1,275 ⁴⁾ | | | | |
| Sliding door | | | | | | |
| Width x height in mm | 695 ⁵⁾ /703 x 1,096 | 836 ⁵⁾ /846 x 1,096 | | | | |
| Rear wing door | | | | | | |
| Width x height in mm | 1,234 x 1,122 | 1,234 x 1,122 | | | | |
| Tailgate | | | | | | |
| Width x height in mm | 1,234 x 1,130 ⁶⁾ | 1,234 x 1,130 ⁶⁾ | | | | |
| Turning circle | | | | | | |
| in mm | 11,400 | 12,100 | | | | |

Load capacity in the Caddy Cargo panel van



¹⁾ Please note that these are approximate values and dimensions may vary due to manufacturing tolerances. 2) In accordance with VDA /SAE measuring method. 3) Maximum load compartment height. Loading height without floor covering 1,259 mm. 4) Maximum load compartment height. height without floor covering 1,264 mm. 5) With partition. 6) With roof aerial. 7) The permitted payload varies depending on equipment. 8) The maximum trailer weight varies depending on the engine. 9) Measured at the floor height of the vehicle. Illustrations include option at extra charge.





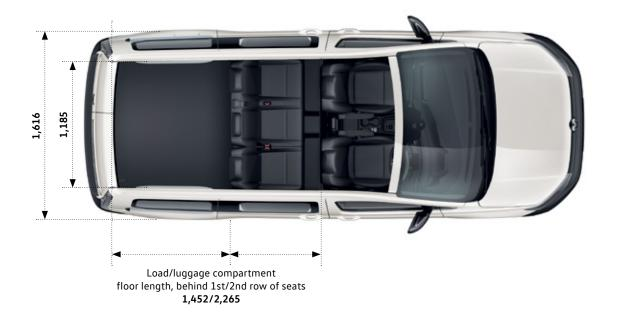
Wider Maxi sliding door (8365)/846 x 1,095 mm) for Caddy Cargo Maxi¹⁾







| Dimensions | Caddy Crewvan |
|----------------------------------------------------|---------------|
| Load compartment | |
| Volume ²⁾ in m ³ | |
| Behind 1st row of seats (2nd row of seats removed) | 3.1 |
| Behind 2 nd row of seats | 1.7 |
| Sliding door | |
| Width x height in mm | 844 x 1,072 |
| Rear wing door | |
| Width x height in mm | 1,185 x 1,098 |
| Tailgate | |
| Width x height in mm | 1,234 x 1,130 |
| Turning circle | |
| mm | 12.1 |







5 yearsUnlimited Kilometre Warranty

At Volkswagen, we pride ourselves on the highest quality standards that come with German engineering.

We back this commitment with a 5 year unlimited kilometre warranty on all new Volkswagen vehicles¹.



1 yearRoadside Assist

Every new Volkswagen comes with a 1 year Roadside Assist membership².

That's 24 hour roadside assistance, emergency accommodation, car rental and towing as well as property and other assistance, all included for added peace of mind.



Volkswagen Care Plans

Volkswagen Care Plans³ have you covered for your first 3 or 5 scheduled services, providing you savings off the total Assured Service Pricing RRP. It's convenient, hasslefree scheduled servicing easily available for purchase at your local Volkswagen Dealer.



AssuredService Pricing

Assured Service Pricing⁴ gives you the transparency of knowing how much your service will cost up front.

Our Volkswagen Dealers have access to the latest diagnostic equipment and tools. Plus, they use Volkswagen Genuine Parts® to ensure your Volkswagen stays a Volkswagen.

You're in safe hands at your Volkswagen Dealer when it comes to servicing.

4. Assured Service Pricing applies to the first 5 standard scheduled services of your vehicle which are scheduled to occur at every 15,000 km/12 month interval (whichever occurs first) or for MY18 to current Crafter vehicles and MY21 onwards Amarok vehicles only, 20,000kms/ 12 month interval (whoever occurs first). Volkswagen will publish the maximum price for a specified Scheduled Service on 1st February each year (or first business day after this date), and pricing will remain fixed for 12 months only. For more details on the Eligible Model's, pricing, items not included and for full terms and condition, please see https://www.volkswagen.com.au/app/locals/service-pricing-guide.

^{1.} Conditions and exclusions apply, see https://www.volkswagen.com.au/en/owners-service/warranty.html. Your rights under this warranty are provided in addition to, and in some cases overlap with, consumer guarantees under the Australian Consumer Law and do not limit or replace them.

^{2.} Volkswagen Roadside Assist membership is provided by AWP Australia Pty Ltd ABN 52 097 227 177 trading as Allianz Global Assistance. Whenever you request roadside vehicle assistance under your membership, you will be making that request to Allianz Global Assistance, who will provide the services under an arrangement with Volkswagen Group Australia Pty Limited ABN 14 093 117 876. The terms and conditions contain exclusions and limitations, please visit https://www.volkswagen.com.au/en/owners-service/roadside-assist.html.

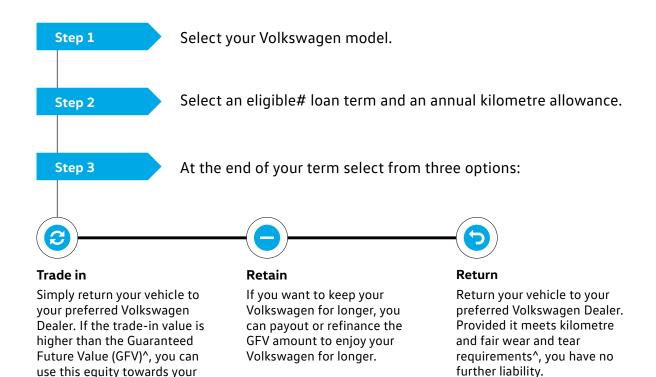
^{3.} Volkswagen Care Plans are available for purchase at https://www.volkswagen.com.au/en/owners-service/care-plans.html or from participating authorised Volkswagen Dealers for Eligible Vehicles and covers standard items as contained in each scheduled service interval only. The service intervals occur every 15,000 kM/12 months (whichever occurs first) for all models except MY18 to current Crafter vehicles and MY21 onwards Amarok vehicles, which are scheduled to occur every 20,000 km/12 months (whichever occurs first). These Care Plans can only be purchased prior to the first scheduled service and up to 22,500 km/15 months (whichever occurs first) for all models except MY18 to current Crafter vehicles and MY21 onwards Amarok vehicles which is 30,000 km/15 months (whichever occurs first). The timeframe takes effect from when the vehicle is first reported in our system as 'sold'. Discount structure varies by model. For details of what is not included in a scheduled service, please refer to the program terms and conditions.

Volkswagen Choice[^]

Guarantee the minimum future value of your Volkswagen

Naturally we understand that your Volkswagen represents a valuable investment, so we undterstand that you want to maintain it in premium condition. Volkswagen Choice^ is a finance program tailored to the requirements of Volkswagen owners by providing assurance around your Volkswagen's future value^, whilst offering simple monthly instalment financing options.

Whether you are selecting your new Volkswagen for business or personal use, you can choose the contract term that best suits your requirements. Enjoy the confidence that comes from having locked in a minimum value up front to be attributed to your vehicle at the end of your contract[^]. There are also no account keeping fees with a fixed interest rate.



^Volkswagen Guaranteed Future Value consists of an option to return your vehicle to Volkswagen Financial Services (VFS) ABN 20 097 071 460, Australian Credit Licence 389344, at the end of the term and requires VFS to purchase the vehicle at an agreed price determined by VFS, known as the Guaranteed Future Value (GFV). #Eligible loan terms include 12-60 months, vary by model and are subject to change, ask dealer for more information. At the endt of the term, you can elect to: (1) trade-in; (2) return; or (3) retain the vehicle by paying the GFV, which is a lump sum owed to VFS at the end of the loan term after all repayments have been made. You will be liable for any loan contract deficit and additional charges if you exceed the nominated kilometre allowance and/or the vehicle is not in an acceptable condition. Available on new and demonstrator Volkswagen vehicles for selected models. Contact your Official Volkswagen Dealer to verify eligible vehicles for this program. Fleet, government, rental buyers, hire car and chauffeur companies excluded.

new Volkswagen.

Features and Specifications

| Safety and Security | Cargo TSI220 Manual | Cargo TSI220 DSG | Cargo TDI280 Manual | Cargo TDI320 DSG | Cargo Maxi TSI220 Manual | Cargo Maxi TSI220 DSG | Cargo Maxi TDI280 Manual | Cargo Maxi TDI320 DSG | Crewvan TSI220 DSG | Crewvan TDI320 DSG |
|----------------------------------------------------------------------------------------------|---------------------------|------------------------|---------------------------|------------------------|-----------------------------------|--------------------------------|-----------------------------------|--------------------------------|--------------------------|--------------------------|
| Airbags | | | | | | | | | | |
| Driver and front passenger airbags | • | • | • | • | • | • | • | • | • | • |
| Driver's knee airbag | • | • | • | • | • | • | • | • | • | • |
| Driver and front passenger side airbags | • | • | • | • | • | • | | • | | • |
| Curtain Airbags, driver and front passenger | • | • | • | • | • | • | • | • | • | • |
| Curtain Airbags, 2nd row of seats | | | | | | | | | | |
| Seat belts | | | | | | | | | | |
| 3-point seat belts with height adjustment and belt tensioners for driver and front passenger | • | • | • | • | • | • | • | • | • | • |
| 3-point seat belts in 2nd row of seats, outer seats with seat belt tensioners | _ | _ | _ | _ | _ | _ | _ | _ | • | • |
| Seat belt warning signal and warning light for driver and front passenger seats | • | • | • | • | • | • | • | • | • | • |
| Seat belt warning signal and warning light for rear passenger seats | _ | _ | _ | _ | | _ | _ | _ | • | • |
| Child Restraints | | | | | | | | | | |
| Child seat top tether anchorage points (3 x 2nd row of seats) | _ | _ | _ | _ | _ | _ | _ | _ | • | • |
| ISOFIX child seat anchorage points (2 x 2nd row outer seats) | | | _ | | | _ | _ | _ | • | • |
| | | | | | | | | | | |
| Brakes and Traction Control | | | | | | | | | • | |
| Automatic Post-Collision Braking System | | | | | | • | • | • | | |
| Adaptive Electronic Stabilisation Programme (ESP) | • | • | • | • | • | • | • | • | | |
| Anti-Lock Braking System (ABS) | • | • | | • | • | • | • | • | | |
| Brake Assist (BA) | | • | | | • | • | • | • | | |
| Traction Control System (TCS) | | | | | • | • | | • | <u> </u> | |
| Electronic Differential Lock (EDL) | • | | | | • | • | • | • | | |
| Hill Hold Assist | • | • | | • | • | • | | • | | • |
| Electronic parking brake with Auto Hold function | | | | | | | | | | |
| Driver Assistance Technology | | | | | | | | | | |
| Front Assist with City Emergency Braking | • | • | • | • | • | • | • | • | • | • |
| Front Assist with City Emergency Braking with pedestrian monitoring | • | • | • | • | • | • | • | • | • | • |
| Front Assist with City Emergency Braking with pedestrian & cyclist monitoring | • | • | • | • | • | • | • | • | • | • |
| Driver Fatigue Detection | • | • | • | • | • | • | • | • | • | • |
| Cruise Control, including speed limiter | • | • | • | • | • | • | • | • | • | • |
| Adaptive Cruise Control (ACC) incl. speed limiter | • | _ | • | _ | • | _ | • | _ | • | • |
| Adaptive Cruise Control (ACC) with "Stop and Go" function. incl. speed limiter | _ | • | | • | _ | • | _ | • | • | • |
| Rear Park Distance Control with Rear View Camera system (RVCS) | • | • | • | • | • | • | • | • | • | • |
| Park Assist with Park Distance Control In Front and Rear | • | • | • | • | • | • | • | • | • | • |
| Rear Cross Traffic Alert | • | • | • | • | • | • | • | • | • | • |
| Lane change system Side Assist with Blind Spot Monitor and Rear Traffic Alert | • | • | • | • | • | • | • | • | • | • |
| Lane keeping system Lane Assist with counter steering assistance | • | • | • | • | • | • | • | • | • | • |

| Safety and Security Continued | Cargo TSI220 Manual | Cargo TSI220 DSG | Cargo TDI280 Manual | Cargo TDI320 DSG | Cargo Maxi TSI220 Manual | Cargo Maxi TSI220 DSG | Cargo Maxi TDI280 Manual | Cargo Maxi TDI320 DSG | Crewvan TSI220 DSG | Crewvan TDI320 DSG |
|-----------------------------------------------------------------------------------------------------------------------------------|---------------------------|------------------------|---------------------------|------------------------|-----------------------------------|--------------------------------|-----------------------------------|--------------------------------|--------------------------|--------------------------|
| Driver Assistance Technology Continued | | | | | | | | | | |
| Oncoming Vehicle Braking When Turning | • | • | • | • | • | • | • | • | • | • |
| Comfort Drive Travel Assist with Emergency Assist | • | • | • | • | • | • | • | • | • | • |
| Tyre pressure monitoring display, direct measurement | • | • | • | • | • | • | • | • | • | • |
| Lighting | | | | | | | | | | |
| H7 Twin Halogen headlights | • | • | • | • | • | • | • | • | • | • |
| Rear combination lamps | • | • | • | • | • | • | • | • | • | • |
| Headlight range control | • | • | • | • | • | • | • | • | • | • |
| Automatic lighting control with daytime running lights | • | • | • | • | • | • | • | • | • | • |
| Automatic lighting control with daytime running lights and entry and exit lighting | • | • | • | • | • | • | • | • | • | • |
| Fog lights with integrated static turning light function | • | • | • | • | • | • | • | • | • | • |
| Light Assist high-beam assistant | • | • | • | • | • | • | • | • | • | • |
| LED headlamps with separate LED Daytime Running Light | • | • | • | • | • | • | • | • | • | • |
| LED tail light clusters | • | • | • | • | • | • | • | • | • | • |
| LED Headlamps with LED Separate Daytime Running Light Incl. Poor Weather & Cornering Light and Dynamic Headlight Range Control | • | • | • | • | • | • | • | • | • | • |
| Locking and Anti-theft | | | | | | | | | | |
| Engine immobiliser (electronic) | • | • | • | • | • | • | • | • | • | • |
| Two (2) remote control folding keys | • | • | • | • | • | • | • | • | • | • |
| Automatic locking after take-off (programmable) | • | • | • | • | • | • | • | • | • | • |
| Central locking system with radio remote control and central locking system controls | • | • | • | • | • | • | • | • | • | • |
| Electric childproof/load compartment lock for sliding doors, lockable from the front cabin/remote | • | • | • | • | • | • | • | • | • | • |
| Separate load compartment locking system | • | • | • | • | | • | • | • | • | • |
| Keyless locking and starting system Keyless Start | • | | • | • | • | • | • | • | • | • |
| Anti-theft alarm system with interior monitoring, backup horn, towing protection and separate driver door unlocking | • | • | • | • | • | • | • | • | • | • |
| Head Restraints | | | | | | | | | | |
| Front safety optimised head restraints, height adjustable | • | • | • | • | • | • | • | • | • | • |
| Rear head restraints, height adjustable (3) | _ | | _ | _ | _ | _ | _ | _ | • | • |
| Exterior Equipment / Styling | | | | | | | | | | |
| Doors | | | | | | | | | | |
| Sliding door, left, in load/passenger compartment | • | • | • | • | • | • | • | • | • | • |
| Sliding door, right, in load/passenger compartment | • | • | • | • | • | • | • | • | • | • |
| Power latching sliding door, left, in load/passenger compartment | • | • | • | • | • | • | • | • | • | • |
| Power latching sliding door, right, in load/passenger compartment | • | • | • | • | • | • | • | • | • | • |
| Rear wing doors with windows, asymmetrically split | • | • | • | • | • | • | • | • | • | • |
| Rear wing doors without windows, asymmetrically split | • | • | • | • | • | • | • | • | • | • |
| Lifting tailgate with window | • | • | • | • | • | • | • | • | • | • |
| Power latching lifting tailgate with window | • | • | • | • | • | • | • | • | • | • |

| Exterior Equipment / Styling (continued) | Cargo TSI220 Manual | Cargo TSI220 DSG | Cargo TDI280 Manual | Cargo TDI320 DSG | Cargo Maxi TSI220 Manual | Cargo Maxi TSI220 DSG | Cargo Maxi TDI280 Manual | Cargo Maxi TDI320 DSG | Crewvan TSI220 DSG | Crewvan TDI320 DSG |
|-------------------------------------------------------------------------------------------------|---------------------------|------------------------|---------------------------|------------------------|-----------------------------------|--------------------------------|-----------------------------------|--------------------------------|--------------------------|--------------------------|
| Body Enhancements | | | | | | | | | | |
| Grey bumpers | • | • | • | • | • | • | • | • | • | • |
| Body coloured bumpers | • | • | • | • | • | • | • | • | • | • |
| Black exterior mirror housings, door handles and silver sliding door rails | • | • | • | • | • | • | • | • | | |
| Black painted exterior mirror housings, body-coloured door handles and silver sliding door rail | • | • | • | • | • | • | • | • | • | • |
| Preparation for roof rails/roof racks | • | • | • | • | • | • | • | • | • | • |
| Roof rails in black | • | • | • | • | • | • | • | • | • | • |
| Trailer hitch preparation | • | • | • | • | • | • | • | • | • | • |
| Windows | | | | | | | | | | |
| Power windows with comfort operation and circuit breaker (front) | • | • | • | • | • | • | • | • | • | • |
| Heat-insulating windshield made of laminated glass | • | • | • | • | • | • | • | • | • | • |
| Heat-insulating glass (green) | • | • | • | • | • | • | • | • | • | • |
| Windshield wiper intermittent control with light sensor | • | • | • | • | • | • | • | • | • | • |
| Windshield wiper intermittent control with light and rain sensor | • | • | • | • | • | • | • | • | • | • |
| Rear window wiper and washer system with intermittent control | • | • | • | • | • | • | • | • | • | • |
| Side window (fixed) in sliding door, left | • | • | • | • | • | • | • | • | • | • |
| Side window (fixed) in sliding door/load/passenger compartment, right | • | • | • | • | • | • | • | • | • | • |
| Side windows (fixed) in load/passenger, rear left | • | • | • | • | • | • | • | • | • | • |
| Side windows (fixed) in load/passenger, rear right | • | • | • | • | • | • | • | • | • | • |
| Wheels and Tyres | | | | | | | | | | |
| Metallic / Pearl Effect paint finish | • | • | • | • | • | • | • | • | • | • |
| Wheels and Tyres | | | | | | | | | | |
| 4 x 16" black steel wheels with full silver wheel trim - with 205/60 R 16 tyres | • | • | • | • | _ | _ | _ | _ | _ | _ |
| 4 x 16" Vienna alloy wheel in brilliant silver - with 205/60 R 16 tyres. | • | • | • | • | _ | | | _ | | _ |
| 4 x 17" black steel wheels with full silver wheel trim - with 215/55 R 17 tyres. | _ | | | | • | • | • | • | • | • |
| 4 x 17" Baharona alloy wheel in brilliant silver - with 215/55 R 17 tyres. | • | • | • | • | • | • | • | • | • | • |
| Full size steel spare wheel with original tyre | • | • | • | • | • | • | • | • | • | • |
| Full size alloy spare wheel with original tyre | • | • | • | • | • | • | • | • | • | • |
| Tool kit with vehicle jack | • | • | • | • | • | • | • | • | • | • |
| Comfort and Convenience | | | | | | | | | | |
| Air conditioning | | | | | | | | | | |
| Front air conditioning system, climatic manual | • | • | • | • | • | • | • | • | • | • |
| Air Care Climatronic with 2-zone automatic climate control with allergen filter | • | • | • | • | • | • | • | • | • | • |
| Floor Covering | | | | | | | | | | |
| Rubber floor covering in cab | • | • | • | • | • | • | • | • | • | • |
| Rubber floor covering in load/passenger compartment | • | • | • | • | • | • | • | • | • | • |

^{*}Safety technologies are designed to assist the driver, but should not be used as a substitute for safe driving practices.

• Standard equipment • Optional equipment — Not Available

| Comfort and Convenience (continued) | Cargo TSI220 Manual | Cargo TSI220 DSG | Cargo TDI280 Manual | Cargo TDI320 DSG | Cargo Maxi TSI220 Manual | Cargo Maxi TSI220 DSG | Cargo Maxi TDI280 Manual | Cargo Maxi TDI320 DSG | Crewvan TSI220 DSG | Crewvan TDI320 DSG |
|-----------------------------------------------------------------------------------------------------------------------------------------------------------------------------------------------------------------------------------------------------------------------------------------------------------------------------------------------------------------------------------------------------------|---------------------------|------------------------|---------------------------|------------------------|-----------------------------------|--------------------------------|-----------------------------------|--------------------------------|--------------------------|--------------------------|
| In-Car Entertainment and Technology Composition audio system 20.9 cm (8.25-inch) colour touch display, integrated 2 x USB-C ports in the front centre console, FM radio, four (4) speakers, Car menu with convenience and service settings, includes display for Park Distance Control* and Rear View Camera*.App-Connect~ USB interface for Apple CarPlay®, Android Auto™ and MirrorLink® in dash panel | • | • | • | • | • | • | • | • | • | • |
| <u>Discover Media navigation system</u> In addition to the Composition audio system it offers as 25.4 cm (10-inch) colour touch display, navigation and local maps. Its also features Wireless App-Connect~ | • | • | • | • | • | • | • | • | • | • |
| Multifunction Digital Cockpit 10 inch high-resolution colour display operated via the touch display of the infotainment system and via the leather-covered multifunction steering wheel can be used to scroll through the playlists, view navigation maps or set the safety distance of the Adaptive Cruise Control ACC | • | • | • | • | • | • | • | • | • | • |
| Bluetooth® phone connectivity with contacts display and Bluetooth® audio streaming, operation via touch screen audio unit or Multi-Function Display | • | • | • | • | • | • | • | • | • | • |
| App-Connect~ | • | • | • | • | • | • | • | • | • | • |
| Comfort Wireless Charging | • | • | • | • | • | • | • | • | • | • |
| Wireless App-Connect~ | • | • | • | • | • | • | • | • | • | • |
| Digital radio reception (DAB+) | • | • | • | • | • | • | • | • | • | • |
| Speakers | 4 | 4 | 4 | 4 | 4 | 4 | 4 | 4 | 6 | 6 |
| Instrumentation | | | | | | | | | | |
| Speedometer and tachometer, electronic odometer and trip meter, service interval display, fuel and coolant gauges, low fuel warning light, adjustable illumination; chrome applications of the instrument cluster | • | • | • | • | • | • | • | • | • | • |
| Multi-Function Display (MFD Plus) - exterior temperature, speed limit warning, average fuel consumption, brake pad wear indicator, average speed, current fuel consumption, range, journey time, service, gear recommendation, time, digital speed display, digital oil temperature gauge, language setting, light and sound | • | • | • | • | • | • | • | • | • | • |
| Interior Lighting | | | | | | | | | | |
| LED Reading lights, front | • | • | • | • | • | • | • | • | • | • |
| 2 x LED Roof light in load compartment | • | • | • | • | • | • | • | • | | _ |
| 5 x LED Roof light in load/passenger compartment | | | | | | | | | • | • |
| Load Compartment | | | | | | | | | | |
| Lashing rings for load restraint | • | • | • | • | • | • | • | • | | • |
| Side trim panels | | | | | | | • | | | |
| Partition (high) with window and grille | | | | - | | | | - | | |
| 12-volt socket | | | | | | | - | • | | |
| | | | | | | | | | | |
| Steering Wheel | | | | | | | | | | |
| 3 spoke leather covered flat bottom steering whee | • | • | • | • | • | • | | | • | • |
| | | | | | | | | | | |
| Audio, telephone, cruise control and Multi-Function Display controls mounted on steering wheel | • | • | • | • | • | • | • | • | • | • |

^{*}Safety technologies are designed to assist the driver, but should not be used as a substitute for safe driving practices.
-App-Connect is compatible for selected apps with the latest smartphone versions of iOS and Android, active data service, connection cable (sold separately). $Wireless\ App-Connect\ is\ available\ with\ the\ optional\ Discover\ Media\ navigation\ system.$

| Comfort and Convenience | Cargo TSI220 Manual | Cargo TSI220 DSG | Cargo TDI280 Manual | Cargo TDI320 DSG | Cargo Maxi TSI220 Manual | Cargo Maxi TSI220 DSG | Cargo Maxi TDI280 Manual | Cargo Maxi TDI320 DSG | Crewvan TSI220 DSG | Crewvan TDI320 DSG |
|-----------------------------------------------------------------------------------------------------------------|---------------------------|------------------------|---------------------------|------------------------|-----------------------------------|--------------------------------|-----------------------------------|--------------------------------|--------------------------|--------------------------|
| Storage | | | | | | | | | | |
| Centre console with 2 cup holders and additional storage areas | • | • | • | • | • | • | • | • | | • |
| Centre console armrest and storage | | | | | | | | | | |
| Roof shelf above front seats | • | • | • | • | • | • | • | • | • | • |
| Front door pockets | • | • | | • | | • | • | | • | • |
| Front sun visors with ticket holder | | | | | | | | | | • |
| Illuminated glove compartment with lockable lid | • | • | • | • | • | • | | | | • |
| Central upper storage compartment above driver and front passenger headspace (open) | • | • | • | • | • | • | • | • | • | • |
| Open storage compartment in front of windscreen and above glovebox | • | • | • | • | • | • | • | • | • | • |
| Open storage compartment in front of gear lever | • | • | • | • | • | • | • | • | • | • |
| Ashtray, portable | • | • | • | • | • | • | • | • | • | • |
| Mirrors | | | | | | | | | | |
| Exterior mirrors, power-adjustable and heated | • | • | • | • | • | • | • | • | • | • |
| Exterior mirrors, power-adjustable, heated and power-folding | • | • | • | • | • | • | • | • | • | • |
| Dimming breakaway interior rear view mirror | • | • | • | • | • | • | • | • | • | • |
| Auto dimming breakaway interior rear view mirror | • | • | • | • | • | • | • | • | • | • |
| | | | | | | | | | | |
| Power steering | | | | | | | | | | • |
| Servotronic (electro-mechanical speed-sensitive power steering) | • | | | | | | | | | |
| Seating | | | | | | | | | | |
| Height adjustment for driver and front passenger seats | • | • | • | • | • | • | | • | | |
| Front seats with height adjustment, seat cushion tilt and depth adjustment for driver and front passenger seats | _ | - | - | - | - | - | - | _ | • | • |
| Lumbar support (manually adjustable) for driver and front passenger seats | • | • | • | • | • | • | • | • | _ | _ |
| 4-way power-adjustable lumbar support for driver and front passenger seats | | _ | _ | _ | | _ | _ | _ | • | • |
| Seat heater for driver and front passenger seats | • | • | • | • | • | • | • | • | • | • |
| 3 Seats (2 bench and single seat) in 2nd row of seats (folding, folding/tipping, removable) | | | | | | | | | • | • |
| Cloth seat upholstery, Double Grid pattern | • | • | • | • | • | • | • | • | • | • |
| Leatherette seat upholstery, Pure Diamond pattern | • | • | • | • | • | • | • | • | • | • |
| Grab handles for driver and front passenger | • | • | • | • | • | | • | • | | • |
| Bodybuilder Items | | | | | | | | | | |
| Air Conditioning, Batteries and Alternators | | | | | | | | | | |
| Stronger Battery and stronger Alternator | • | • | • | • | • | • | • | • | • | • |
| Stronger Alternator | • | • | • | • | • | • | • | • | • | • |
| Function control module | • | • | • | • | • | • | • | • | • | • |
| Preparation for second battery | • | • | • | • | • | • | • | • | • | |

[#]Leather appointed seats has a combination of genuine and artificial leather, but are not wholly leather.

• Standard equipment • Optional equipment — Not Available

| Optional Packages | Cargo TSI220 Manual | Cargo TSI220 DSG | Cargo TDI280 Manual | Cargo TDI320 DSG | Cargo Maxi TSI220 Manual | Cargo Maxi TSI220 DSG | Cargo Maxi TDI280 Manual | Cargo Maxi TDI320 DSG | Crewvan TSI220 DSG | Crewvan TDI320 DSG |
|------------------------------------------------------------------------------------------------------------------------------------------------------------------------------------------------------------------------------------------------------------------------------------------------------------------------------------------------------------------------------------------------------------------------------------------------------------------------------------------------------------------------------------------------------------------------------------------------------------------------------------------------------------------------------------------------------------------------------|---------------------------|------------------------|---------------------------|------------------------|-----------------------------------|--------------------------------|-----------------------------------|--------------------------------|--------------------------|--------------------------|
| Appearance Package | | | | | | | | | | |
| Body Coloured Bumpers Black Painted Exterior Mirror Housings, Body-Coloured Door Handles and Silver Sliding Door Rail Exterior Mirrors, Power-Folding, Power-Adjustable, Separately Heated Black Roof Rails | • | • | • | • | • | • | • | • | • | • |
| Tech Package | | | | | | | | | | |
| Multi-Colour Digital Cockpit Central Locking System With Keyless Start Black Painted Exterior Mirror Housings, Body-Coloured Door Handles and Silver Sliding Door Rail | • | • | • | • | • | • | • | • | • | • |
| Driver Assistance Package* | | | | | | | | | | |
| Lane Change System Side Assist incl. Blind Spot Monitor and Rear Traffic Alert Adaptive Cruise Control ACC (With Follow to Stop for Dual-Clutch Transmission DSG) Including Speed Limiter Auto. Emergency Braking Front Assist with Pedestrian Monitoring Black Painted Exterior Mirror Housings, Body-Coloured Door Handles and Silver Sliding Door Rail Exterior Mirrors, Power-Folding, Power-Adjustable, Separately Heated DAB Digital Radio Reception | - | • | - | • | - | • | - | • | • | • |
| Comfort Drive Travel Assist Package* | | | | | | | | | | |
| Comfort Drive Travel Assist Lane keeping System Lane Assist Lane Change System Side Assist Including Blind Spot Monitor and Rear Traffic Alert Emergency Assist Park Assist and Park Distance Control in Front and Rear Auto. Emergency Braking Front Assist with Pedestrian and Cyclist Monitoring Adaptive Cruise Control ACC (With Follow to Stop for Dual-Clutch Transmission DSG) Including Speed Limiter Oncoming Vehicle Braking When Turning Multi-colour Digital Cockpit Central Locking System with Keyless Start Black Painted Exterior Mirror Housings, Body-Coloured Door Handles and Silver Sliding Door Rail Exterior Mirrors, Power-Folding, Power-Adjustable, Separately Heated DAB Digital Radio Reception | • | • | • | • | • | • | • | • | • | |

^{*}Safety technologies are designed to assist the driver, but should not be used as a substitute for safe driving practices.

• Standard equipment • Optional equipment — Not Available



The Caddy Cargo

Volkswagen Group Australia Pty Ltd 895 South Dowling St Zetland NSW 2017 ABN 14 093 117 876

Printed in Australia
July 20212
www.volkswagen.com.au

Publication: VWCCADCARMY23

Important information

Apple CarPlay®is a registered trade mark of Apple Inc. Android Auto™ is a registered trade mark of Google Inc. MirrorLink® is a registered trade mark of Car Connectivity Consortium LLC. Bluetooth® is a registered trade mark of Bluetooth SIG Inc.

Volkswagen is distributed by Volkswagen Group Australia Pty Ltd (ABN 14 093 117 876) of 895 South Dowling St Zetland NSW 2017. Specifications are as planned at July 2022, for Model Year MY23 and are subject to change without notice or obligation. All information is this brochure are correct at the time of publication, however variations may occur from time to time and Volkswagen, in so far as it is permitted by law to do so, shall not be liable in any way as a result of any reliance by any person on anything contained in this brochure. Authorised Volkswagen Dealers will provide up-to-date information on model application, design feature, prices, and availability on request.