Crafter 35 Van

Model Year 2024 Specifications







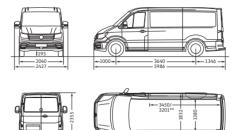
Price		Crafter 30 MWB Runner	Crafter 35 103kW MWB	Crafter 35 103kW LWB	Crafter 35 130kW MWB	Crafter 35 130kW LWB
Maximum Retail Price* - 8 Speed Automatic (Model Code)		\$82,000 (SYBA4B)	\$90,000 (SYBB4B)	\$95,000 (SYCB4B)	\$94,500 (SYBB8B)	\$99,500 (SYCB8B)
Maximum Retail Price* - 8 Speed Automatic 4MOTION (Model Code)		-	-	-	\$102,500 (SYBB8Z)	\$107,500 (SYCB8Z)
Manual Transmission (Indent Order Only)		-\$4,000	-\$4,000	-\$4,000	-\$4,000	-\$4,000
Extra Long Wheelbase	SYD***	-	-	\$3,500	-	\$3,500

*Maximum Retail Price (MRP) includes 15% GST and does not include on-road costs.Fuel consumption tested in accordance with EC directive EEC 715/2007. Consumption is measured on European specification cars. The official fuel consumption, emissions, and EV range figures determined by the WLTP or NEDC test should be used as a guide only, or for vehicle to vehicle comparison. Actual results may vary due to factors such as driving or environmental conditions. Image shows international specification, local specification may vary. Specifications are as planned at March 2024 for Model Year 2024 and subject to change without notice or obligation.

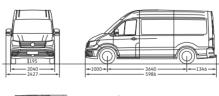


Technical Data	Crafter 30 MWB Runner	Crafter 35 103kW MWB	Crafter 35 103kW LWB	Crafter 35 130kW MWB	Crafter 35 130kW LWB
Engine Type	4-Cylinder Turbo	4-Cylinder Turbo	4-Cylinder Turbo	4-Cylinder Twin Turbo	4-Cylinder Twin Turbo
Fuel Type	Diesel	Diesel	Diesel	Diesel	Diesel
Cubic Capacity (cc)	1,968	1,968	1,968	1,968	1,968
Maximum Power (kW) @ rpm	103 @ 3,500	103 @ 3,500	103 @ 3,500	130 @ 3,600	130 @ 3,600
Maximum Torque (Nm) @ rpm	340 @ 1,500 - 2,250	340 @ 1,500 - 2,250	340 @ 1,500 - 2,250	410 @ 1,500 - 2,000	410 @ 1,500 - 2,000
Drivetrain	Front Wheel Drive	Front Wheel Drive	Front Wheel Drive	Front Wheel Drive	Front Wheel Drive
Gross Vehicle Mass (kg)	3,000	3,500	3,500	3,500	3,500
Tare weight (kg), based on Standard Equipment	2,258	2,273	2,381	2,292	2,406
Payload, based on Standard Equipment	742	1,227	1,119	1,208	1,094
Axle load limit, Front / Rear (kg)	1,800 / 2,100	1,800 / 2,100	1,800 / 2,100	1,800 / 2,100	1,800 / 2,100
Trailer load limit 12% gradient. Braked / Unbraked (kg), based on Standard Equipment	3,000 / 750	3,000 / 750	3,000 / 750	3,000 / 750	3,000 / 750
Trailer down ball force (kg)	120	120	120	120	120
Roof load limit (kg)	150	150	150	150	150
Gross Train Weight 12% gradient (kg)	6,000	6,000	6,000	6,000	6,000
Fuel Tank Capacity (L, approx.)	75	75	75	75	75
Emission Standard	EU6	EU6	EU6	EU6	EU6
Combined Fuel Consumption, L/100km. WLTP-3P	8.5	8.8	8.8	9.0	9.0
Combined CO ₂ g/km. NEDC (WLTP-3P Converted)	225	232	232	236	236
Start/stop system with regenerative braking	•	•	•	•	•
5-Year / 250,000 km (whichever occurs first) mechanical warranty, 5-Year Volkswagen Roadside Assistance	•	•	•	•	•
12-Year Anti-Corrosion Warranty	•	•	•	•	•
Up to 30,000km or every two years (whichever occurs first) oil service intervals	•	•	•	•	•
Volkswagen Service Plan - Scheduled Servicing for 4 Years / 60,000km (whichever occurs first). (4MOTION Variants)	\$1,595	\$1,595	\$1,595	\$1,595 (\$1,845)	\$1,595 (\$1,845)
Volkswagen Service Plan - Scheduled Servicing for 6 Years / 90,000km (whichever occurs first). (4MOTION Variants)	\$2,745	\$2,745	\$2,745	\$2,745 (\$3,245)	\$2,745 (\$3,245)

Crafter 35 MWB Normal Roof



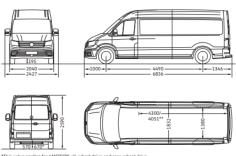
Crafter 35 MWB High Roof





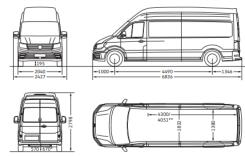
load compartment, height (mm), with front-wheel drive/4MOTION all-wheel drive	1,726/1,626	load compartment, height (mm), with front-wheel drive/4MOTION all-wheel drive	1,961/1,861
load compartment, volume (m³), with front-wheel drive/4MOTION all-wheel drive	9.9/9.3	load compartment, volume (m³), with front-wheel drive/4MOTION all-wheel drive	11.3/10.7
lateral sliding door, width x height (mm):		lateral sliding door, width x height (mm):	
- with front-wheel drive	1,311 x 1,587	- with front-wheel drive	1,311 x 1,822
- with 4MOTION all-wheel drive	1,311 x 1,487	- with 4MOTION all-wheel drive	1,311 x 1,722
rear wing doors, width x height (mm):		rear wing doors, width x height (mm):	
- with front-wheel drive	1,552 x 1,605	- with front-wheel drive	1,552 x 1,840
- with 4MOTION all-wheel drive	1,552 x 1,505	- with 4MOTION all-wheel drive	1,552 x 1,740

Crafter 35 LWB High Roof





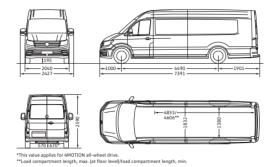
Crafter 35 LWB Super- High Roof



load compartment, height (mm),		load compartment, height (mm),
with front-wheel drive/4MOTION all-wheel drive/rea	r-wheel drive 1,961/1,861/1,861	with front-wheel drive/4MOTION all-wheel drive
load compartment, volume (m³),		load compartment, volume (m³),
with front-wheel drive/4MOTION all-wheel drive/rea	r-wheel drive 14.4/13.6/13.6	with front-wheel drive/4MOTION all-wheel drive
lateral sliding door, width x height (mm):		lateral sliding door, width x height (mm):
- with front-wheel drive	1,311 x 1,822	- with front-wheel drive
- with 4MOTION all-wheel drive and rear-wheel drive	1,311 x 1,722	- with 4MOTION all-wheel drive
rear wing doors, width x height (mm):		rear wing doors, width x height (mm):
- with front-wheel drive	1,552 x 1,840	- with front-wheel drive
- with 4MOTION all-wheel drive and rear-wheel drive	1,552 x 1,740	- with 4MOTION all-wheel drive

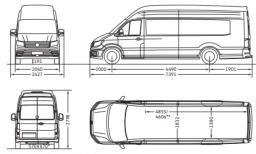
Crafter 35 ELWB High Roof

Crafter 35 ELWB Super- High Roof



load compartment, height (mm), with front-wheel drive/4MOTION all-wheel drive	1,961/1,86
load compartment, volume (m³), with front-wheel drive/4MOTION all-wheel drive	16.4/15.
lateral sliding door, width x height (mm):	
- with front-wheel drive	1,311 x 1,82
- with 4MOTION all-wheel drive	1,311 x 1,72

rear wing doors, width x height (mm): 1,552 x 1,840 - with 4MOTION all-wheel drive 1,552 x 1,740



cond comparament sength, max. fat noon reversions comparament rength, min.	
load compartment, height (mm), with front-wheel drive/4MOTION all-wheel drive	2,196/2,096
load compartment, volume (m³), with front-wheel drive/4MOTION all-wheel drive	18.4/17.5
lateral sliding door, width x height (mm):	
- with front-wheel drive	1,311 x 1,822
- with 4MOTION all-wheel drive	1,311 x 1,722
rear wing doors, width x height (mm):	
- with front-wheel drive	1,552 x 1,840
- with 4MOTION all-wheel drive	1,552 x 1,740

2,189/2,089 16.1/15.3 1,311 x 1,822 1,311 x 1,722 1,552 x 1,840 1,552 x 1,740



Safety and Security		Crafter 30 MWB Runner	Crafter 35 103kW MWB	Crafter 35 103kW LWB	Crafter 35 130kW MWB	Crafter 35 130kW LWB
Driver and front passenger airbag with front passenger airbag deactivation	4UF	•	•	•	•	•
Side and Curtain Airbag for driver and front passenger (Note: Not Available with Super High Roof)	4X3	\$2,200	\$2,200	\$2,200	\$2,200	\$2,200
Forward Collision Warning Front Assist with Emergency Braking	6K2	\$600	•	•	•	•
Lane change system side assist with Blind Spot Monitor, electric folding mirrors and park distance control in front and rear with active side protection and rear traffic alert	ZSA	\$1,500	•	•	•	•
Cruise control system incl. speed limiter	8T6	•	•	•	•	•
Adaptive Cruise Control ACC up to 160 km/h, incl. speed limiter	8T8	\$1,500	\$1,500	\$1,500	\$1,500	\$1,500
Electronic Stability Control (ESP) and anti-lock brake system (ABS)	1AS	•	•	•	•	•
Park distance control in front and rear with active side protection	9X0	•	•	•	•	•
Park Assist with Park distance control in front and rear with active side protection	9X1	\$850	\$850	\$850	\$850	\$850
Hill Start Assist	UG1	•	•	•	•	•
Hill Start Assist & Hill Descent Control (4MOTION variants only)	UG5	-	-	-	\$180	\$180
Side Wind compensation	KJ1	•	•	•	•	•
Autonomous Post Collision Braking	**	•	•	•	•	•
Rear view camera system	KA1	•	•	•	•	•
3-point automatic seat belts, height-adjustable with electric seat- belt tensioners in front	3QN	•	•	•	•	•
Warning buzzer and light for driver seat belt not fastened	9P1	•	•	•	•	•
Central locking system with safe securing and radio remote control	412	•	•	•	•	•
Electronic vehicle immobilisation device (transponder)	7AA	•	•	•	•	•
Tire pressure monitor	7K3	\$850	\$850	\$850	\$850	\$850



		0 (00 1 1 1 1 1	0 " 05	0 " 05	0 " 05	0 " 05
Exterior		Crafter 30 MWB Runner	Crafter 35 103kW MWB	Crafter 35 103kW LWB	Crafter 35 130kW MWB	Crafter 35 130kW LWB
Normal Roof	3R0	-\$2,200	-\$2,200	-	-\$2,200	-
High Roof	3R2	•	•	•	•	•
Super High Roof (In White only)	ZD3	-	-	\$5,000	-	\$5,000
Gross Vehicle Mass increase to 3,880kg	1UV	\$5,000	\$5,000	\$5,000	\$5,000	\$5,000
Gross Vehicle Mass increase to 4,000kg	1UD	-	-	\$6,000	-	\$6,000
Standard suspension system and shock absorption.	1BA	•	•	•	•	•
Heavy-duty suspension system and shock absorption, heavy-duty stabilizers	2MG	\$750	\$750	\$750	\$750	\$750
Grey Bumper in front with painted trim panel in body colour, radiator grille unpainted with chrome moulding	2JF & 6KA	•	•	•	•	•
Halogen twin lamps	8ID	•	•	•	•	•
LED Headlights & Daytime Running Lights	8IT	\$2,400	\$2,400	\$2,400	\$2,400	\$2,400
Front fog lights with cornering function	8WH	\$600	\$600	\$600	\$600	\$600
Heat-insulating windshield made of laminated glass	4GF	•	•	•	•	•
Heated Rear Windows	4HH	•	•	•	•	•
Windshield wiper intermittent control with light and rain sensor and separate daytime running lights with automatic headlamp activations.	ZA3	\$600	•	•	•	•
Window Package	ZFP	\$2,000	\$2,000	\$2,000	\$2,000	\$2,000
Deep Black window tint in passenger compartment - 5% VLT	YQA	\$1,400	\$1,400	\$1,400	\$1,400	\$1,400
Exterior mirrors, power-adjustable and heated	6XN	•	-	-	-	-
Exterior mirrors, power-adjustable, heated and electric folding	6XP	-	•	•	•	•
Sliding door, left and right	5Q2 & 5R2	•	•	•	•	•
Mud Flaps in Front & Rear	6N2	•	•	•	•	•
Side marker lamps	8F1	\$240	•	•	•	•
Rear wing doors with windows aperture	ZHF	•	•	•	•	•
Hinges for rear wing doors with increased opening angle (max. 270°)	5V4	•	•	•	•	•
Mechanical Differential Lock in Rear (4MOTION variants only)	1Y4	-	-	-	\$1,500	\$1,500
Trailer hitch preparation (incl. trailer stabilisation) with wiring harness, outlet, and electronic control unit. (Note: Not Available on ELWB with GVM upgrade to Crafter 38 or 40)	1D7	•	•	•	•	•



Interior		Crafter 30 MWB Runner	Crafter 35 103kW MWB	Crafter 35 103kW LWB	Crafter 35 130kW MWB	Crafter 35 130kW LWB
2 remote control folding keys	8QJ	•	•	•	•	•
Dimming breakaway interior rear-view mirror	4L2	•	•	•	•	•
Electromechanical Power Steering	**	•	•	•	•	•
Height and reach adjustable steering column	2ZA	•	•	•	•	•
Multi-function steering wheel including multi-function display "Plus". Instrument cluster with display of speed, total/trip mileage, rpm, fuel gauge, and time	2ZA & 9S5 & U5A	•	•	•	•	•
Air-conditioning (Climatic) system for front cabin with semi- automatic control and outside temperature display	ZK1	•	•	•	•	•
Air-Conditioning with 2nd Evaporator & 2nd Heater Core	6AD	\$2,500	\$2,500	\$2,500	\$2,500	\$2,500
Acoustic warning when reverse gear is engaged, de-activatable	IL2	\$600	\$600	\$600	\$600	\$600
Terminal block and preparation for function control module	IP4	•	•	•	•	•
Interior sound insulation measures, PLUS	3W3	•	•	•	•	•
Two 12V outlets in the cab (in the dashboard) and 2 beverage holders	EU1 & 9JA	•	•	•	•	•
Two 12V outlets in cab/load compartment (one at the C- and 1 at the D-pillar)	7B3	\$150	\$150	\$150	\$150	\$150
Storage compartment over cab	QE4	\$360	•	•	•	•
Storage compartment over cab, accessible from load compartment	7N4	\$750	\$360	\$360	\$360	\$360
Interior Roof Lining	5CE	\$1,600	\$1,600	\$1,600	\$1,600	\$1,600
Rubber floor covering in cab	5AC	•	•	•	•	•
Cargo area partition with fixed window	3CG	•	•	•	•	•
Cargo area partition – removal of partition (Forces: Child safety lock in load compartment, Without grab handle on B-pillar in load/passenger compartment)	ZT0	NCO	NCO	NCO	NCO	NCO
Without floor covering in passenger/load compartment, with covering for locking mechanism on tailgate/rear wing doors	5BA	•	•	•	•	•
Wooden floor covering in load compartment, with loading edge	5BD	\$1,400	\$1,400	\$1,400	\$1,400	\$1,400
Universal floor covering with lashing rings longitudinal lashing rails	YDA	\$2,400	\$2,400	\$2,400	\$2,400	\$2,400
Rear side trim panel in passenger/load compartment made of medium-height plastic twin-walled sheets	5DB	•	•	•	•	•
Rear side trim panel in load compartment made of plastic, extending up to the roof frame. (Note: Not Available in combination with 5CE - Interior Roof Lining)	5DN	\$1,200	\$1,200	\$1,200	\$1,200	\$1,200
Without rear side trim panel passenger load compartment	5DA	NCO	NCO	NCO	NCO	NCO
Lashing rings for load restraint	6B1	10X	10X	12X	10X	12X
Closed side panel in load compartment, rear, left and right	4FA & 4JA	•	•	•	•	•
Closed side panel in load compartment, front, left and right	4DA & 4EA	•	•	•	•	•
Closed side panel in load compartment, centre, left and right	6VA & 6WA	•	•	•	•	•
Side window in passenger/load compartment, front left and right, fixed	4DE & 4EE	\$720	\$720	\$720	\$720	\$720
2 Standard interior lights in passenger / load compartment	9CC	•	•	•	•	•
Load compartment lighting: 4 LED spots	9CW	\$350	\$350	\$350	\$350	\$350



Seat & Upholstery		Crafter 30 MWB Runner	Crafter 35 103kW MWB	Crafter 35 103kW LWB	Crafter 35 130kW MWB	Crafter 35 130kW LWB
Comfort seat for driver (Backrest adjustment, Longitudinal adjustment, 2 – track lumbar support, 1x inside armrest, seat cushion for adjustment, height adjustment)	3SE	•	-	-	-	-
Comfort seat "Plus" for driver (Backrest adjustment, Longitudinal adjustment, 4 – track electrical lumbar support, 2x armrests, seat cushion for adjustment, height adjustment)	3SF	-	•	•	•	•
Comfort seat "Plus" for passenger	3TF	\$600	NCO	NCO	NCO	NCO
2-seater front passenger bench seat with storage compartment	3TS	•	•	•	•	•
Swivel seat for driver. Forces a fold-down hand brake & no partition. N/A with bench seat	3SD	\$750	\$400	\$400	\$400	\$400
Swivel seat for passenger, forces no partition	3TD	\$400	\$250	\$250	\$250	\$250
Heated front seats	4A3	\$600	\$600	\$600	\$600	\$600
Seat trim covers in fabric "Austin"	DM - N0L	•	•	•	•	•



Minibus Package		Crafter 30 MWB Runner	Crafter 35 103kW MWB	Crafter 35 103kW LWB	Crafter 35 130kW MWB	Crafter 35 130kW LWB
Minibus Package Consists of the Following	MINIBUS	-	\$8,450	\$8,450	\$8,450	\$8,450
Air-Conditioning with 2nd Evaporator & 2nd Heater Core	6AD	-	•	•	•	•
Comfort seat "Plus" for passenger	3TF	-	•	•	•	•
Acoustic warning when reverse gear is engaged, de-activatable	IL2	-	•	•	•	•
Window Package	ZFP	-	•	•	•	•
Deep Black window tint in passenger compartment - 5% VLT	YQA	-	•	•	•	•
Cargo area partition – removal of partition (Forces: Child safety lock in load compartment, Without grab handle on B-pillar in load/passenger compartment)	ZT0	-	•	•	•	•
Interior Roof Lining	5CE	-	•	•	•	•
Load compartment lighting: 4 LED spots	9CW	-	•	•	•	•
Without lashing rings	6B0	-	•	•	•	•
Side marker lamps	8F1	-	•	•	•	•
Hinges for rear wing doors	5V3	-	•	•	•	•



Multimedia		Crafter 30 MWB Runner	Crafter 35 103kW MWB	Crafter 35 103kW LWB	Crafter 35 130kW MWB	Crafter 35 130kW LWB
Radio "Composition Colour" 6.5" Touchscreen, 4 Speakers	ZI4	•	•	•	•	•
Navigation " Discover Media" 8.0" Touchscreen, 4 Speakers, Voice Control	ZI7	\$1,800	\$1,800	\$1,800	\$1,800	\$1,800
2X Type-C USB Ports, Mobile Interface	ZI*	•	•	•	•	•
App-Connect	9WT	•	•	•	•	•



Wheels		Crafter 30 MWB Runner	Crafter 35 103kW MWB	Crafter 35 103kW LWB	Crafter 35 130kW MWB	Crafter 35 130kW LWB
Standard Wheels		16" Steel Wheels	16" Steel Wheels	16" Steel Wheels	16" Steel Wheels	16" Steel Wheels
Tire Size		205/75 R16	205/75 R16	205/75 R16	205/75 R16	205/75 R16
Image		-				
17" Lismore Alloys	PR7	-	\$3,400	\$3,400	\$3,400	\$3,400
Spare Steel Wheel, Tool Kit & Jack		•	•	•	•	•



Exterior Colours		Crafter 30 MWB Runner	Crafter 35 103kW MWB	Crafter 35 103kW LWB	Crafter 35 130kW MWB	Crafter 35 130kW LWB
Candy White	B4B4	•	•	•	•	•
Cherry Red	4B4B	•	•	•	•	•
Deep Black Pearlescent	2T2T	\$3,200	\$3,200	\$3,200	\$3,200	\$3,200
Deep Ocean Blue	0P0P	•	•	•	•	•
Indium Grey Metallic	X3X3	\$3,200	\$3,200	\$3,200	\$3,200	\$3,200
Luminous Orange	E3E3	•	•	•	•	•
Ontario Green	V7V7	•	•	•	•	•
Reflex Silver Metallic	8E8E	\$3,200	\$3,200	\$3,200	\$3,200	\$3,200