# The Transporter 6.1

Printed in New Zealand Issue: June 2020 Changes and errors reserved

volkswagen.co.nz

Overseas model shown, local specifications may differ. Some of the vehicles shown in this catalogue are equipped with options at extra charge. Subject to change without notice. The data given here on equipment and technical data is based on information available at the time of going to print.

We Connect is not currently available in New Zealand.

Your local Volkswagen dealer will be pleased to provide you with full New Zealand specifications upon request.

Visit volkswagen.co.nz for more details.



# The Transporter 6.1

H<sub>o</sub>NV 289

Commercial Vehicles

### The original.

The vehicle that gave its name to this vehicle category and the benchmark for its class: on the market for over 70 years and winner of many awards.

### Impressive range of variants.

The Transporter is available as a Delivery Van, Delivery Van Plus, Kombi and Dropside Van in over 400 model variants. Different roof heights, wheelbases, seating packages and platforms are available, depending on model.

### Proven quality.

Ultra-robust bodywork, durable materials and highest-quality workmanship.

### New on-board electronics.

Function control unit<sup>1)</sup> for customer-specific equipment configurations and electromechanical power steering. The servo concept offers active and adaptive support in almost all driving situations and provides the basis for a host of innovative driver assistance systems.

Modern driver assistance systems. Now also with side protection system<sup>1), 2), 3)</sup>, Cross Wind Assist<sup>2), 3)</sup>, lane keeping system<sup>1), 2), 3), 4),</sup> Park Assist<sup>1), 2), 3)</sup>, Rear Traffic Alert<sup>1), 2)</sup> and trailer manoeuvring system<sup>1), 2), 3)</sup>. The rear view camera system<sup>1)</sup> is now available in conjunction with rear wing doors for the first time.

At Name **文明公開開第一十二**  HoNV

Falls and the

State and the second second second

1) Option at extra charge. 2) Within the system's limits. 3) Not available for open bodies. 4) The driver must be prepared at all times to override the assist systems. They are not released from their responsibility to drive with the utmost care. Illustration includes options at extra charge. Overseas model shown, local specifications may differ. Please contact your local Volkswagen dealer for details of the standard equipment and optional extras.

a second s

We the ball of the second state and the

The icon, updated The Transporter

34130

- 01 Instrument cluster
- 02 "Premium" multifunction display<sup>1)</sup>
- 03 "Discover Media" navigation system<sup>1)</sup>
- 04 Two-part stowage compartment
- 05 12 V socket
- 06 Lockable glove box
- 07 Folding rule compartment
- 08 Open stowage area
- 09 Drink holder

1) Option at extra charge. 2) Standard equipment for Transporter Dropside Van with one stowage box. Option at extra charge for the Transporter Delivery Van, Transporter Kombi and Transporter Delivery Van Plus with two stowage boxes. Not available in combination with under-seat loading function. 4) To use We Connect services, you need to have a Volkswagen ID user account, and must log into We Connect with your username and password. In addition, a separate We Connect contract or We Connect Plus contract must be concluded online with Volkswagen AG. For We Connect Plus, you have 90 days from the handover of the vehicle to register the vehicle at portal.volkswagen-we.com, and use the services for the full duration of the agreed free period. We Connect is not currently available in New Zealand. Illustration includes options at extra charge. Overseas model shown, local specifications may differ. Please contact your local Volkswagen dealer for details of the standard equipment and optional extras.

05

01



## Optimised, ergonomic driver's workplace.

Continuously adjustable steering wheel and driver seat, dimensionally stable comfort upholstery, newly designed dash panel and excellent all-round visibility.

### Maximum flexibility.

New under-seat loading function<sup>1)</sup>, modular seat attachment system<sup>1)</sup>, large selection of seating packages and new 2-seater front passenger bench seat with lockable stowage compartment<sup>2)</sup>.

### Upgraded standard equipment.

In addition to many additional new standard equipment features, all vehicles now come with a radio system including hands-free system and USB port, LED interior lighting, central locking system and electric windows.

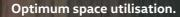
### Excellent connectivity.

New radio and navigation systems<sup>1)</sup> with up to 20.3 cm (8 inch) touchscreens, online thanks to embedded SIM card, driver assistance systems, digital fleet management Volkswagen We Connect Fleet<sup>1), 3)</sup> and inductive<sup>1)</sup> smartphone charging.

### Robust interior.

New cockpit: dash panel, door, side and seat frame trim are finished in a dark anthracite colour that doesn't show dirt.





No space wasted, with up to 2,975 mm<sup>1), 2)</sup> long and 1,940 mm<sup>1), 3)</sup> high load compartment, plenty of space in the driver's cab and an intelligently designed storage system.

### Innovative transport solutions.

Universal floor<sup>4)</sup> for standardised shelving, roof fan<sup>4)</sup> and additional load compartment vents<sup>4)</sup>, full hardboard side trim panelling<sup>4)</sup> and new under-seat loading function<sup>4)</sup> with 350 mm<sup>1)</sup> more space for long items with a length of up to 3,325 mm<sup>1), 2)</sup>.

### Optimum off-road capability.

4MOTION all-wheel drive<sup>4), 5)</sup> DSG dual clutch gearbox<sup>4), 5)</sup> Hill Descent Assist<sup>4), 6), 7)</sup>, Hill Start Assist<sup>7)</sup> and mechanical differential lock<sup>4), 6)</sup>.

# Can be customised for practically all applications.

Close cooperation with certified premium partners and renowned manufacturers of industry-specific conversion solutions.

### Perfect service.

Inexpensive leasing and finance models, a variety of insurance offerings, individually tailored services and benefit programmes.

 Please note that these are approximate values and dimensions may vary due to manufacturing tolerances.
 In the long wheelbase vehicle. Measured at the floor height of the vehicle floor.
 With high roof.
 Option at extra charge.
 Not available for all engines.
 Only available in conjunction with the 4MOTION all-wheel drive.
 Within the system's limits.
 Illustration includes options at extra charge.
 Overseas model shown, local specifications may differ.
 Please contact your local Volkswagen dealer for details of the standard equipment and optional extras.

### Contents

08	Model variants
10	Transporter Delivery Van
18	Transporter Kombi
24	Transporter Delivery Van Plus
28	Transporter Dropside Van
34	CustomizedSolution bodies and conversions
36	ABT e-Transporter
38	Drive technologies
40	Driver assist systems
42	We Connect Fleet and We Connect
44	Equipment
49	Seat upholstery
50	Paint finishes
52	Wheels
54	EDITION package

# Always gives its all.

### Transporter Dropside Van.

The inspiration for the "Bulli" was provided by the 👘 It was the solution for transport bottlenecks over so-called "Plattenwagen" flatbed trucks used in the 70 years ago. Today, the Transporter Delivery Van Volkswagen factory. The Transporter remains true to its offers greater performance than ever before. It roots with the Transporter Dropside Van. It is available combines an impressive load compartment height in single and double cab versions with various platform - with modern support in road traffic through driver variants.

### Transporter Delivery Van.

assistance systems.

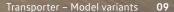
### Transporter Delivery Van Plus.

The vehicle combination for both passenger and goods transport known initially as a "Dutch double cab" has Up to six persons and a maximum of two Euro pallets can be transported at the same time.

### Transporter Kombi.

With its easily removable seat rows for easy changeover between transport of passengers and been part of the Transporter series for a long time now. cargo, the Transporter Kombi has been a firm favourite since 1950. The variable interior and wide range of seat variants offer the perfect solution in practically every situation.

H=NV 289





1) With long wheelbase and high roof. 2) With high roof. Please note that the values are approximate and that the dimensions may vary due to production tolerances. 3) Within the system's limits. 4) Not available for open bodies. 5) Option at extra charge. 6) Will be introduced at a later date. Illustrations include options at extra charge. Overseas model shown, local specifications may differ. Please contact your local Volkswagen dealer for details of the standard equipment and optional extras.

# Transporter **Delivery Van**

Full load. Heavy traffic. Many stops. The Transporter Delivery Van offers practical assistance for all these things. With its especially low loading sill, impressive load room height and its intelligently designed load securing options, it offers ideal working conditions. With the electromechanical power steering system, it now offers even more helpful driver assistance systems when on the road.

# Highlights

- Largest number of variants in its class
- Maximum trailer weight up to 2.5 t
- Payload up to 1.4 t
- Optimum ratio of vehicle length to loading length
- Space for up to three Euro pallets
- Up to 6.7 m<sup>3</sup> load compartment volume<sup>1)</sup>
- Up to 1,940 mm<sup>2)</sup> load compartment height
- Two wheelbases and roof heights
- Large range of partitions
- Ergonomic workplace
- Cross Wind Assist<sup>3), 4)</sup> NEW



The new **Park Assist**<sup>3), 4), 5)</sup> helps when driving into perpendicular and parallel parking spaces by optimum steering movements.




Increasingly dense traffic. The **lane change system**<sup>3), 4), 5)</sup> monitors the area that the driver cannot see.





Always have a safe option available. The lashing rails<sup>1)</sup> offer additional support for tensioning straps on the side panels, floor and partition wall.



Accommodate long load items. The new under-seat loading function<sup>1)</sup> allows safe storage of materials with a length of up to 3,325 mm<sup>2), 3)</sup>.



1) Option at extra charge. 2) In the long wheelbase vehicle. Measured at the floor height of the vehicle floor. 3) Please note that these are approximate values and dimensions may vary due to manufacturing tolerances. 4) Valid for mechanically operated sliding doors. Illustrations include options at extra charge. Overseas model shown, local specifications may differ. Please contact your local Volkswagen dealer for details of the standard equipment and optional extras.

Protect against theft. The new load compartment locking system<sup>1)</sup> allows the load space to be locked separately from the cab

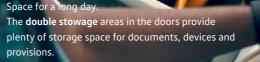




The lashing eyes on the floor are mounted so that a Euro pallet fits between them.

### Keep an overview.

The comfortable **driver's workplace** offers completely new qualities in parking position. There are a large number of shelf areas, and the new LED interior lighting provides optimum working light.





Kep everything tidy. The two-part stowage compartment can be used for practical storage of documents and devices that have to be close at hand.



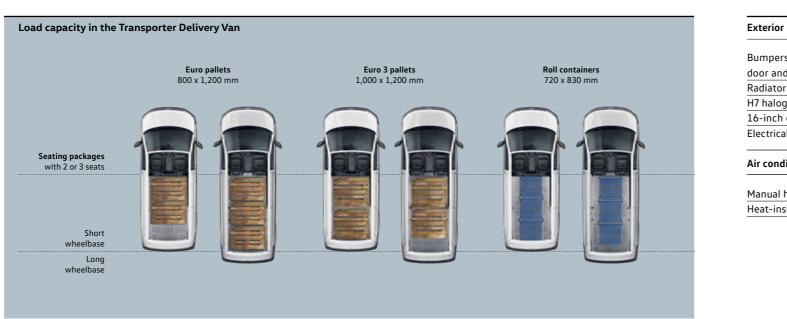
The new "Comfort" mobile phone interface with inductive charging function\* charges compatible devices when they are located in the compartment.

### Technical data and standard equipment

Transporter Delivery Van



Dimensions	Normal roof	High roof
Dimensions	Short/long wheelbase	Long wheelbase
Load compartment		
Area in m <sup>2</sup>	4.3 / 5.0	5.0
Sliding door		
Width x height in mm <sup>1)</sup>	1,017 x 1,282	1,017 x 1,282
Electric sliding door		
Width x height in mm <sup>1)</sup>	954 x 1,282	954 x 1,282
Tailgate		
Width x height in mm <sup>1)</sup>	1,473 x 1,299	_
Wing door		
Width x height in mm <sup>1)</sup>	1,473 x 1,299	1,473 x 1,694
Turning circle		
in mm <sup>1)</sup>	11,900 / 13,200	13,200
Weights (in kg)		
Gross vehicle		
weight rating	3,200 / 3,200	3,200
Maximum trailer weight	up to 2,500 <sup>2)</sup> /	up to 2,500 <sup>2)</sup>
	up to 2,500 <sup>2)</sup>	
Maximum roof load	150 <sup>3)</sup> / 100	100



1) Please note that these are approximate values and dimensions may vary due to manufacturing tolerances. 2) The maximum trailer weight varies depending on the engine. 3) When four roof load carriers are used. 4) High roof available only with rear wing doors. 5) Depending on the engine/gearbox combination. 6) Option at extra charge. 7) Measured at the floor height of the vehicle. 8) Within the system's limits. 9) Not available for open bodies. Illustrations include options at extra charge. Overseas model shown, local specifications may differ. Please contact your local Volkswagen dealer for details of the standard equipment and optional extras.

### Rear wing doors for high roof. Whereas rear wing doors are optional for the normal roof, they are standard equipment for the high roof. The rear wing doors are available either as metal-clad or glazed versions and are optionally available with an opening angle of 250° and side locking.

pers, radiator grille, exterior mirror housings,
and tailgate handles in Black
tor grille with double chrome trim strip www

- Radiator grille with double chrome trim strip NEW
- H7 halogen headlights NEW
- 16-inch or 17-inch steel wheels<sup>5)</sup>
- Electrically adjustable and heated exterior mirrors NEW

### Air conditioning and sun protection

- Manual heating
- Heat-insulating windows

### Driver's workplace

Dash panel with open stowage compartments,
Irink holders and lockable glove box NEW
wo individual seats
Double Grid" cloth seat upholstery in Titanium
Black NEW
teering wheel with height and longitudinal
djustment
ectric windows NEW
ED interior lighting with two reading lights in
he roof console NEW
2 V socket
Durable rubber floor in the cab

### Infotainment and connectivity


"Composition Audio" radio system with two speakers, SD card slot, Bluetooth hands-free system and USB port NEW

### Load compartment

Sliding door, right side Tailgate without window Folding lashing eyes Half-height side trim panels made of hardboard LED load compartment lighting, can be controlled from the cockpit NEW

### Driver assistance and safety systems

Cı	ross Wind Assist <sup>8), 9)</sup> NEW
B	rake assist system
D	aytime running lights
Н	ill Start Assist <sup>8)</sup>
A	utomatic Post-Collision Braking System <sup>8)</sup>
EI	lectronic Stabilisation Programme <sup>8)</sup>
A	nti-lock braking system
Tr	raction control system (ASR)
EI	lectronic differential lock (EDL)
D	river and front passenger airbags
EI	lectronic immobiliser
Se	eat belt warning for the driver
Ce	entral locking system with two remote controls
ar	nd interior operation NEW



# Transporter **Kombi**

More trips. More heavy-duty use. More tasks. The Transporter Kombi has all the right qualities. With cloth seat upholstery that is particularly immune to dirt and plenty of headroom in the interior, all seats offer the same high level of comfort. At the same time, it is always ready for larger transport tasks thanks to the quickly removable benches and seats.








# Highlights

- Space for up to nine persons
- Variable interior
- Wide range of seat variants
- Easy Entry function on both sides with two sliding doors
- All backrests can be folded down fully
- Hard-wearing seat upholstery NEW
- Air conditioning system
- Cross Wind Assist\* NEW









1) Standard equipment for Transporter Dropside Van with one stowage box. Option at extra charge for the Transporter Delivery Van Transporter Kombi and Transporter Delivery Van Plus with two stowage boxes. Not available in combination with under-seat loading function. 2) Option at extra charge. 3) Within the system's limits. Not available for open bodies. 4) Please note that these are approximate values and dimensions may vary due to manufacturing tolerances. Illustrations include options at extra charge. Overseas model shown, local specifications may differ. Please contact your local Volkswagen dealer for details of the standard equipment and optional extras.

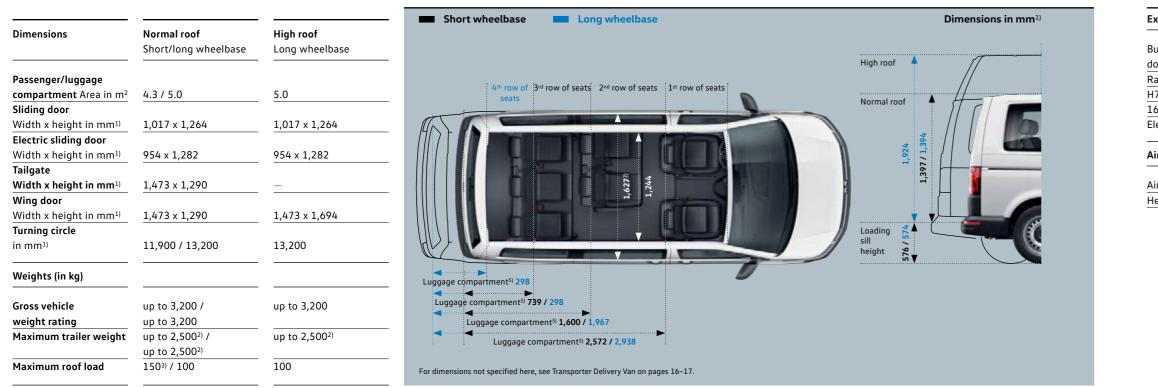
On-the-spot assistance. With a maximum opening height of 2,200 mm<sup>4)</sup>, the **tailgate** can also be used as protection against the rain.

### Technical data and standard equipment

Transporter Kombi

Seating packages for the Transporter Kombi, short and long wheelbase<sup>4)</sup>





1) Please note that these are approximate values and dimensions may vary due to manufacturing tolerances. 2) The maximum trailer weight varies depending on the engine. 3) When four roof load carriers are used. 4) There are a total of 13 seating packages for the Transporter Kombi with short wheelbase and 20 seating packages for the Transporter Kombi with long wheelbase. 5) Measured at the floor height of the vehicle floor. 6) On the sliding door side, on both sides with two sliding doors. 7) Valid for vehicles with one sliding door. 8) Depending on the engine/gearbox combination. 9) Within the system's limits. 10) Not available for open bodies. Illustrations include options at extra charge. Overseas model shown, local specifications may differ. Please contact your local Volkswagen dealer for details of the standard equipment and optional extras.

### Exterior

- Bumpers, radiator grille, exterior mirror housings, door and tailgate handles in Black Radiator grille with double chrome trim strip NEW
- H7 halogen headlights NEW
- 16-inch or 17-inch steel wheels<sup>8)</sup>
- Electrically adjustable and heated exterior mirrors NEW

### Air conditioning and sun protection

Air conditioning in the cab with electronic control Heat-insulating windows

### Driver's workplace

Dash panel with open stowage compartments, drink holders and also lockable and illuminated glove box NEW Two individual seats "Double Grid" cloth seat upholstery in Titanium Black NEW Steering wheel with height and longitudinal adjustment Electric windows NEW Interior rear view mirror, dimmable LED interior lighting with two reading lights in the roof console NEW 12 V socket

Durable rubber floor in the cab

### Infotainment and connectivity

"Composition Audio" radio system with two speakers, SD card slot, Bluetooth hands-free system and USB port NEW

### Passenger compartment

Sliding door, right side	
Tailgate with window	
Folding lashing eyes	
Plastic loading sill protection	
Plastic step	
Side trim panels made of hardboard	
LED lighting, can be controlled from the cockpit	IEW

### Driver assistance and safety systems

Elect	romechanical steering NEW
Cross	Wind Assist <sup>9), 10)</sup> NEW
Brake	e assist system
Dayti	me running lights
Hill S	tart Assist <sup>9)</sup>
Auto	matic Post-Collision Braking System <sup>9)</sup>
Elect	ronic Stabilisation Programme <sup>9)</sup>
Anti-	lock braking system
Tract	ion control system (ASR)
Elect	ronic differential lock (EDL)
Drive	r and front passenger airbags
Elect	ronic immobiliser
Seat	belt warning for the driver
Centr	al locking with two remote controls and
interi	or operation NEW



1) As standard in the Transporter Delivery Van Plus "Comfortline". Will be introduced at a later date. 2) In the long wheelbase vehicle. 3) Measured at the floor height of the vehicle floor. Please note that the values are approximate and that the dimensions may vary due to production tolerances. Illustrations include options at extra charge. Overseas model shown, local specifications may differ. Please contact your local Volkswagen dealer for details of the standard equipment and optional extras.

# Transporter **Delivery Van Plus**

Changing tasks. Changing teams. Changing work materials. The Transporter Delivery Van Plus offers the necessary flexibility. With its intelligently designed unit consisting of a 3-seater bench seat and high partition, it combines the functions of a Delivery Van and Kombi. The "Trendline" and "Comfortline" interior equipment options offer the desired level of comfort.

# Highlights

- Sliding window in the sliding door<sup>1)</sup> NEW
- 5–6 seats
- Up to 4.4 m<sup>3</sup> load compartment volume<sup>2)</sup>
- 3-seater bench seat with high partition wall and window made of safety glass
- Up to 1,994 mm<sup>2), 3)</sup> load compartment length
- Space for up to 2 Euro pallets
- LED reading lights in the passenger compartment NEW
- USB double charging socket NEW
- Registered as a commercial vehicle




Everyone is safely seated. The **3-seater bench** seat with integrated partition effectively separates the load compartment from the passenger compartment.



### Technical data and standard equipment

Transporter Delivery Van Plus



Dimensions	Normal roof Short/long wheelbase	Load capacity in the Transporter Delivery Van Plus			Two e
Passenger/luggage compartment Area in m <sup>2</sup> Sliding door	4.3 / 5.0 1,017 x 1,264	Euro pallets 800 x 1,200 mm	Euro 3 pallets 1,000 x 1,200 mm	Roll containers 720 x 830 mm	The T Trans stand Addit
Width x height in mm <sup>1</sup> )      Tailgate      Width x height in mm <sup>1</sup> )      Wing door      Width x height in mm <sup>1</sup> )      Turning circle      in mm <sup>1</sup> )	1,473 x 1,290 1,473 x 1,290 11,900 / 13,200	Seating packages with 2 or 3 seats			Trans Van P Comf
Weights (in kg) Gross vehicle weight rating Maximum trailer weight Maximum roof load	up to 3,200 / up to 3,200 up to 2,500 <sup>2)</sup> / up to 2,500 <sup>2)</sup> 100 / 100	Short wheelbase			

1) Please note that these are approximate values and dimensions may vary due to manufacturing tolerances. 2) The maximum trailer weight varies depending on the engine. 3) Measured at the floor height of the vehicle. Illustrations include options at extra charge. Overseas model shown, local specifications may differ. Please contact your local Volkswagen dealer for details of the standard equipment and optional extras.

### equipment lines


Transporter Delivery Van Plus is based on the sporter Delivery Van. An overview of the dard equipment is provided on pages 16–17. itionally to the standard equipment of the sporter Delivery Van, the Transporter Delivery Plus is optionally available in the Trendline or fortline equipment lines.

### Trendline equipment line

Standard equipment of Transporter Delivery Van Two individual seats at the front, 3-seater bench seat with stowage compartment at rear ISOFIX and top tether child seat anchors for the outer seats of the 3-seater bench seat NEW "Bricks" cloth seat upholstery in Titanium Black NEW 12 V socket and USB double charging socket in passenger compartment NEW Side windows in the passenger compartment Plastic floor (TPO) in the passenger compartment High partition with window made of safety glass High side trim panels in the load compartment NEW

### Comfortline equipment line

Standard equipment of Transporter Delivery Van Two individual seats at the front, 3-seater bench seat with stowage compartment at rear ISOFIX and top tether child seat anchors for the outer seats of the 3-seater bench seat NEV Bricks cloth seat upholstery in Titanium Black NEW 12 V socket and USB double charging socket in passenger compartment NEW LED reading lights and fabric-covered headliner in the passenger compartment NEW Side and sliding door trim with drink and bottle holder and other stowage areas Sliding window in the sliding door NEW Hard-wearing carpet in the passenger compartment High side trim panels in the load compartment NEW



# Transporter **Dropside Van**

Heavy equipment. Heavy load. Heavy ground. The Transporter Dropside Van offers enormous potential for all these challenges. With a gradeability of 37° and a payload of up to 1,243 kg, it will let hardly anything get in its way. A variety of load platforms, equipment options and seating packages allow adaptation to every job.




# Highlights

- Extra durable quality
- Largest platform choice in the segment
- For two to six people plus equipment
- Also as low-loader with single cab
- Clever solutions
  for securing loads safely
- Sturdy safety fasteners
- Up to 5.7 m<sup>2</sup> load platform area\*









store tools, chains, tensioning straps and nets for securing loads.



Saves a lot of energy. The step made of stainless and anti-slip aluminium checker plate facilitates access o the load pl



Flexible unloading. The sturdy **safety fasteners** of the dropside are designed for long-term smooth operation.

### Technical data and standard equipment

Single cab

4.9 / 5.7

11,900 / 13,200

up to 3,000 /

up to 3,000 up to 2,500<sup>2)</sup> /

up to 2,5002)

Short/long wheelbase

Dimensions

Area in m<sup>2</sup>

in mm<sup>1)</sup>

Turning circle

Weights (in kg)

Gross vehicle

weight rating

Maximum trailer weight

Load platform area

Double cab

5.0


13,200

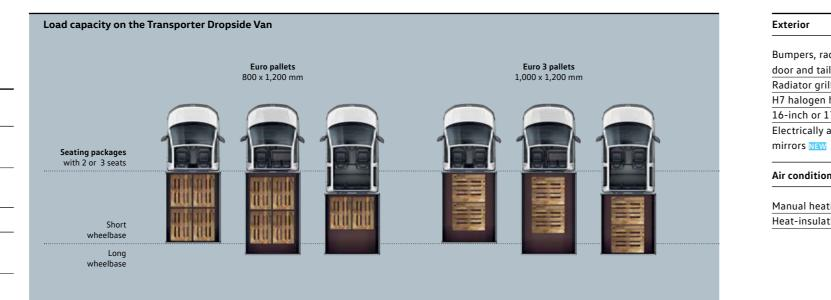
up to 3,000

up to 2,500<sup>2)</sup>

Long wheelbase

Transporter Dropside Van





1) Please note that these are approximate values and dimensions may vary due to manufacturing tolerances. 2) The maximum trailer weight varies depending on the engine. 3) Measured at the floor height of the platform. 4) Depending on the engine/gearbox combination. 5) Not available in combination with under-seat loading function. 6) Within the system's limits. 7) Programmable via the optional multifunction display. Illustrations include options at extra charge. Overseas model shown, local specifications may differ. Please contact your local Volkswagen dealer for details of the standard equipment and optional extras.

### Low-loader.

The Transporter is also available as a low-loader with single cab. This supplements the versatile transport solutions of the Transporter with a low loading sill.

	Bumpers, radiator grille, exterior mirror housings,
(	door and tailgate handles in Black

- Radiator grille with double chrome trim strip NEW
- H7 halogen headlights NEW
- 16-inch or 17-inch steel wheels4)
- Electrically adjustable and heated exterior

### Air conditioning and sun protection

- Manual heating
- Heat-insulating windows

### Driver's workplace

Dash panel with open stowage compartments,
drink holders and lockable glove box NEW
2-seater front passenger bench seat
with lockable stowage compartment <sup>5)</sup>
"Double Grid" cloth seat upholstery
in Titanium Black NEW
Steering wheel with height and longitudinal
adjustment
Electric windows NEW
Interior rear view mirror, dimmable
LED interior lighting with two reading lights in the
roof console NEW
12 V socket
Durable rubber floor in the cab

#### Infotainment and connectivity

"Composition Audio" radio system with two speakers, SD card slot, Bluetooth hands-free system and USB port NEW

### Passenger compartment (double cab)

Two doors	
3-seater bench	ı seat
Half-height sid	le trim panels made of hardboard
in the rear area	3

### Driver assistance and safety systems

Brake assist sys	stem
Daytime runnin	g lights.
Hill Start Assist	6)
Automatic Post	-Collision Braking System <sup>6)</sup>
Electronic Stab	ilisation Programme <sup>6)</sup>
Anti-lock braki	ng system
Fraction contro	l system (ASR)
Electronic diffe	rential lock (EDL)
Driver and from	t passenger airbags
Electronic imm	obiliser
Seat belt warni	ng for the driver
Central locking	with two remote controls
and interior ope	eration <sup>7)</sup> NEW

# More customised.

# Ideal prerequisites for individual conversions.

When it comes to conversions, the Transporter offers a unique level of adaptability. This starts with the choice of two wheelbases and two roof heights. There are then five weight classes with a gross vehicle weight rating from 2.6 t to 3.2 t. What is more, the chassis can also be individually set up for each vehicle with adaptable springs, shock absorbers and anti-roll bars. An impressive interior height in the load compartment is common to all variants – ideal for installation of shelving.

1) Illustration shows individual bodies and conversions. 2) Please note that these are approximate values and dimensions may vary due to manufacturing tolerances. Illustrations include options at extra charge. Overseas model shown, local specifications may differ. Please contact your local Volkswagen dealer for details of the standard equipment and optional extras.





Workshop vehicle.<sup>1)</sup> Everything on board. The equipment includes a flexible load securing package, a module block with work bench and a shelf block.



Refrigerated vehicle.<sup>1)</sup> Saves a lot of energy. The aerodynamic refrigeration unit requires 1 kW power for a target temperature of 0°C and ambient temperature of 30°C.



**Camper van.**<sup>1)</sup> Creates great freedom. The Westfalia high-roof concept offers continuous headroom and a double bed with a width of 1,300 mm<sup>2</sup>).







### Ambulance.1

Offers maximum safety. The ambulance was tested well beyond the requirements of the valid standard. Different model variants are available for adaptation of the ambulance to the respective application.



**Emergency doctor's vehicle.**<sup>1)</sup> Makes helping easier. The highquality body is configured individually and meets all the criteria of DIN 75079.

### Customized Solution

### Premium Partner

### Your wish. Our solution.

You can find detailed descriptions of all bodies and conversions as well as the contact details of our PremiumPartners at: **umbauportal.de.** Do not hesitate to call us if you have any questions. Our free hotline: **00800 2878 66 49 33**.

# Zero local emissions.

\*This vehicle is at the concept stage and is not yet on the market. It is not subject to Directive 1999/94/EC. Illustrations include options at extra charge. Overseas model shown, local specifications may differ. Please contact your local Volkswagen dealer for details of the standard equipment and optional extras.

H .NV 506E

well:



### The ABT e-Transporter.

The new ABT e-Transporter from our PremiumPartner ABT e-Line is available with long wheelbase as a Delivery Van\* and Kombi\*. You order the basic vehicle without an engine from your Volkswagen Commercial Vehicles dealer and then let the dealer manage the conversion to electric drive by ABT e-Line.

The e-Transporter with long wheelbase developed by our PremiumPartner ABT e-Line offers the full load compartment volume of 6.7 m<sup>3</sup>. It is therefore perfectly suited for professional outfitting with a universal floor and a complete cabinet or workshop system. As a Kombi, the converted vehicle can transport up to nine passengers. Batteries with different capacities are available for realising an electric drive tailored to the specific application.





# Moving big things. Loads and 4MOTION

4MOTION all-wheel drive.<sup>1), 2)</sup> The all-wheel drive automatically adapts the power transmission to the respective driving situation via an electronically controlled multiplate clutch on the rear axle. The low system weight provides optimum vehicle handling and increased driving dynamics.

H=NV 286

Mechanical differential lock.<sup>1), 3)</sup> As additional support for the 4MOTION all-wheel drive<sup>1), 2)</sup>, a mechanical differential lock is available for the rear axle. This makes it easier to pull away in difficult off-road conditions and makes the Transporter one of the most capable all-terrain vehicles in its class.

Maximum trailer weight up to 2.5 t. Maximum trailer weights of up to 2.5 t are possible in combination with the 6- and 7-speed gearboxes.

Tow hitch.<sup>1)</sup> A fixed tow hitch or a removable version for greater flexibility is available depending on requirements.

Trailer stabilisation.<sup>1), 4), 5)</sup> Automatically intervenes in the event of trailer snaking movements. The trailer is stabilised by targeted braking.

17-inch brakes.<sup>1)</sup> The 17-inch running gear designed for high loads with 17-inch disc brakes at the front and 16-inch disc brakes at the rear is available for all engine variants. Depending on the engine, 17-inch brakes are also fitted as standard.

Engine underbody guard.<sup>1), 6)</sup> Special protectors for the engine, gearbox and rear axle differential provide reliable protection on uneven surfaces, in conjunction with sill strips for the outer side nembers





Up steep hills with a trailer. The DSG dual clutch gearbox<sup>1)</sup> shifts without any interruption tractive force and adapts itself to the driver's driving style.

.



# P

"Park Assist" parking steering assistance.<sup>1), 2), 3)</sup> NEW

Assists when parking in perpendicular and parallel parking spaces by automatically performing optimum steering movements.



"Trailer Assist" trailer manoeuvring system.<sup>1), 2), 3)</sup> NEW

Makes it easier to steer a trailer when manoeuvring in perpendicular parking spaces or for precise reversing up to loading ramps and other locations.

### P‴∆

Side protection system.<sup>1), 2), 3)</sup> NEW

Monitors the sides of the vehicle while driving and indicates critical approaches to pillars or walls in the Infotainment system display.



Tyre Pressure Monitoring System.<sup>1), 2), 3), 4)</sup> NEW

Informs the driver of the current tyre pressures before and during the journey and warns of pressure loss. Each wheel is fitted with sensors which transmit tyre pressure information.



### Dynamic Road Sign Display.<sup>1), 2)</sup> NEW

Detects speed limits, no overtaking signs, time- and weather-related restrictions with a special camera and notifies the driver via the multifunction display.

# Arrive safely.

The modern driver assistance systems.

1) Option at extra charge. 2) Within the system's limits. 3) Not available for open bodies. 4) Not available in conjunction with the Composition Audio radio system. 5) The driver must be prepared at all times to override the assist systems. They are not released from their responsibility to drive with the utmost care. 6) Only available in conjunction with the 4MOTION all-wheel drive. Overseas model shown, local specifications may differ. Please contact your local Volkswagen dealer for details of the standard equipment and optional extras.



### Cross Wind Assist.<sup>2), 3)</sup> NEW

Stabilises the vehicle in strong gusty cross winds through automatic braking interventions.

### /1\

"Lane Assist" lane keeping system.<sup>1), 2), 3), 5)</sup> NEW

Detects the lane you are driving in using a multifunction camera and keeps the vehicle in the lane with steering interventions.



### Rear Traffic Alert.<sup>1), 2)</sup> NEW

Provides assistance when reversing out of a parking space. The vehicle applies a braking intervention if the driver does not react to the acoustic warning when critically close to another vehicle.



Adaptive Cruise Control ACC including Front Assist area monitoring system with City Emergency Braking.<sup>1), 2)</sup>

Adjusts the speed of your vehicle to the speed of the vehicle in front by applying automatic braking interventions, thus maintaining the distance specified by the driver.



#### Hill Descent Assist.<sup>1), 2), 6)</sup>

Allows you to descend slopes in a controlled and comfortable way by regulating the engine speed and applying the brakes as necessary.



### **r**t rconn

The fleet management s svstem v

1) To use We Connect services, you need to have a Volkswagen ID user account, and must log into We Connect with your username and password. In addition, a separate We Connect contract or We Connect Plus contract must be concluded online with Volkswagen AG. For We Connect Plus, you have 90 days from the handover of the vehicle to register the vehicle at vwn.de/mod, and use the services for the full duration of the agreed free period. 2) Option at extra charge. 3) When using a TomTom LINK 610, We Connect Fleet is compatible with: Crafters from model year 2017, Caddys from model year 2015, Transporters from mode year 2015 and a range of other vehicles not belonging to the Volkswagen Group. Depending on the equipment, a large number of Volkswagen and Volkswagen Commercial Vehicles from model year 2008 onwards can be retrofitted with a Volkswagen DataPlug. 4) Only available with a second-generation or later Volkswagen telematics box. 5) Appointments must be scheduled with the Volkswagen Commercial Vehicles dealer. 6) Only available with third-generation Volkswagen telematics box. and Volkswagen DataPlug. 7) Option at extra charge with the Composition Audio radio system. As standard with all higher-level Infotainment systems. 8) At an extra charge in the event of renewal from the second year onwards. 9) Only available in conjunction with the Streaming & Internet package. 10) Only available in conjunction with the

## More efficient fleet management.

We Connect Fleet<sup>1], 2]</sup> is the modern fleet management system that offers fast and easy access to important vehicle and fleet information. Whether you are managing logbooks digitally or checking up on costs and consumption: you can now manage your Volkswagen Commercial Vehicles and vehicles from other manufacturers<sup>3)</sup> even more quickly and efficiently using the associated online portal and the app. This saves time and eases your daily workload.

### We Connect Fleet<sup>1), 2)</sup> provides:

Fuel Logbook	
Digital Logbook	
Maintenance Management <sup>4), 5)</sup>	
Consumption Analyser <sup>4)</sup>	
GPS Tracking & Route Information <sup>6)</sup>	
Fleet Driving Efficiency	
	-

### 3 We Connect Fleet

Tangan .

Save receipts quickly. Simply store photographed receipts in the digital Fuel Logbo

optional water-based auxiliary heater with radio remote control. 11) This service is security-relevant and requires a prior identity check using the Volkswagen ID procedure. This involves your identity being checked by a Volkswagen dealer or via video chat. The scope of services of We Connect and We Connect Plus may vary and can be used at a later date. We Connect is not currently available in New Zealand. Illustrations include options at extra charge. Overseas model shown, local specifications may differ. Please contact your local Volkswagen dealer for details of the standard equipment and optional extras.

## Comfort and Infotainment with We Connect<sup>1), 7)</sup>.

The optional radio and navigation systems provide access to the free services of the basic package and the paid services of We Connect Plus<sup>1), 8)</sup>.


We Connect <sup>1), 7)</sup> offers:
Breakdown Call NEW
Information Call
Parking Position
Automatic Accident Notification NEW
Vehicle status
Doors & Lights
Vehicle Health Report
Driving Data
Service Scheduling

We Connect Plus<sup>1), 8)</sup> offers: Online Traffic Information Online POI Search Online Map Update Online Voice Control Media Streaming<sup>9)</sup> Area Alert Online Anti-Theft Alarm Online Auxiliary Heater<sup>10)</sup> Lock & Unlock<sup>11)</sup> Internet Radio<sup>9)</sup> Wi-Fi hotspot<sup>9)</sup> Speed Alert Horn & Turn Signals **Online Route Calculation** Filling Stations and Charging Stations Parking Spaces



51

Exterior





**02 "Bulli" badge.** The badge in chrome finish is located next to the turn signal repeater. KA KO KP PR

03 LED tail lights. Long-life and energy-saving LED technology for vehicles with tailgate. KA KO KP

04 LED head lights. Gives the vehicle an attractive signature with a large headlight and high light volume at the same time. |KA | KO | KP | PR |

H7-Halogen headlights. NEW Ensure optimum visibility at night thanks to long range and excellent lateral illumination. | KA | KO | KP | PR |

05 Exterior package. Shines thanks to exterior mirrors, door handles and bumpers painted in the vehicle colour. | KA | KO | KP |

1) Not available in combination with under-seat loading function. 2) Will be introduced at a later date. 3) Not available in conjunction with 2-seater front passenger seat bench and second battery. 4) Also available with DAB+ and comfort telephony upon request. 5) To use We Connect services, you need to have a Volkswagen ID user account, and must log into We Connect with your username and password. In addition, a separate We Connect contract or We Connect Plus contract must be concluded online with Volkswagen AG. For We Connect Plus, you have 90 days from the handover of the vehicle to register the vehicle at vwn.de/mod, and use the services for the full duration of the agreed free period. 6) Option at extra charge with the Composition Audio radio system. As standard with all higher-level Infotainment systems. 7) At an extra charge in the event of renewal from the second year onwards. 8) Only available in conjunction with a CarPlay-capable device from the Discover Media navigation system. 9) Only available in conjunction with the Composition Colour radio system and the Discover Media navigation system. 10) Only available in conjunction with the Discover Media navigation system. We Connect is not currently available in New Zealand. Illustrations include options at extra charge. Overseas model shown, local specifications may differ. Please contact your local Volkswagen dealer for details of the standard equipment and optional extras.



06 LED interior lighting with two reading lights in the roof console. NEW Provide pleasant light for working. |KA | KO | KP | PR |

07 Electric lumbar support. Permits individual seating comfort with continuous adjustment in four directions. |KA | KO | KP | PR |

# Driver's workplace

"Plus" multifunction display. Displays current information, including the outside temperature, range, average speed and fuel consumption. KA KO KP PR

"Premium" multifunction display. NEW Displays important driving and vehicle information in 3D and in colour. |KA|KO|KP|PR|

Digital tachograph.<sup>2</sup>) NEW Complies with the EU Directive for motor vehicles valid since June 2019. KA KO KP PR

Leather-covered multifunction steering wheel. Makes it easier to operate various systems when driving. |KA|KO|KP|PR|

Electromechanical power steering. NEW The speeddependent steering improves the driving feeling and safety. | KA | KO | KP | PR |

230 V socket (on the driver's seat frame).<sup>3)</sup> NEW Supplies rechargeable tool batteries and laptops with 230 V AC. |KA | KO | KP | PR |

12 V socket in the centre storage compartment. Supplies smartphones and other electrical devices with 12 V DC. |KA | KO | KP | PR |

Infotainment and connectivity





08 "Composition Audio" radio system NEW The system with monochrome display, 2 x 20 watts output and two loudspeakers has an SD card slot, one USB port and one Bluetooth interface. | KA | KO | KP | PR |

09 "Composition Colour".4) NEW The system with a 16.5 cm (6.5-inch) colour touch display, 4 x 20 watts output and four loudspeakers has an SD card slot, two external USB ports, one Bluetooth interface, and supports We Connect<sup>5), 6)</sup> basic services as well as selected We Connect Plus<sup>5), 7)</sup> services. KA KO KP PR

"Discover Media" navigation system.4) The system with a 20.3 cm (8-inch) colour touch display incl. proximity sensors, 4x20 watts output and four loudspeakers offers hybrid navigation, a choice of map options, free online map updates, 32 GB of media storage, two external USB ports and one Bluetooth interface, hybrid voice control and Internet radio. The system supports wireless<sup>8)</sup> AppConnect, We Connect<sup>5), 6)</sup> and We Connect Plus<sup>5), 7)</sup>. KA KO KP PR

"Comfort" mobile phone interface with inductive charging function.9) Improves reception and permits wireless charging of compatible devices. KA KO KP PR

Voice control.<sup>10)</sup> Use your voice to control a range of telephone, navigation and audio functions. KA KO KP PR

Additional USB port. In conjunction with the Discover Media navigation system, this option adds an additional charging point for smartphones and other devices in the centre storage compartment. |KA|KO|KP|PR|

2-seater front passenger seat bench with lockable stowage compartment.<sup>1)</sup> NEW Has a separate key for opening and locking. | KA | KO | KP | PR |

Stowage compartment for the 2-seater front passenger bench seat. A fold-out stowage compartment with drink and pen holder is integrated in the backrest. | KA | KO | KP | PR |

## Load compartment, passenger compartment and load platform



01 High side panel trim (hardboard).<sup>1)</sup> Full-height protection of the side panels from the floor to the roof frame. |KA | KO | KP |

Dropside panel trim (hardboard).<sup>2)</sup> Prevents the dropsides being dented by slipping loads. This option is not available for the low-loader. | PR |

02 Lashing rails (floor, sides). Offer high load capacity for tensioning straps. |KA|







04 Anti-slip, washable rubber floor. Increases safety through an anti-slip surface that extends over the loading sill and the step lighting. | KA | KO | KP |

05 Lashing eyes (folding). Allow loads to be optimally secured on the floor. The maximum tensile force of 250 daN can be optionally increased to 470 daN. |KA|KO|KP|PR|

06 Tow hitch, rigid, maximum trailer weight up to 2.5 t.5) Features a trailer stabilisation function6) of the Electronic Stabilisation Programme. KA KO KP PR

07 Tow hitch, removable, maximum trailer weight up to 2.5 t, including trailer stabilisation.<sup>5), 6)</sup> Can be fitted and removed quickly and without fuss. KA KO KP

Partition with 3-seater bench seat, including stowage areas, ISOFIX and top tether anchor points for the outer seats. NEW Offers comprehensive protection and comfort, also for the child seats of the smallest passengers. | KP |

Modular seat attachment system. Allows the 3-seater bench seat to be installed in every seat row. Mounting points and seat belts are provided for all seats. | KO |

12 V socket. Allows smartphones to be charged in the passenger compartment, among other things. KO KP

Bench seats and seats including ISOFIX and top tether. Makes it easier to install child seats. | KO |

Sliding door, left side Speeds up loading and unloading and increases comfort for getting in and out of the vehicle. |KA|KO|KP|

Electric power closing for sliding doors. Makes it easier to close the sliding doors. | KA | KO | KP |

Electric sliding doors. Also function reliably on uphill and downhill gradients and feature a rollback function to prevent injuries. | KA | KO | KP |

09 High partition, closed. Fully separates the load compartment from the cab. | KA | KO |

Mesh/perforated partition (C-pillar).<sup>2)</sup> NEW In addition to the metal grille, also protects the back and foot areas of the passenger compartment against slipping loads. | KO |

1) Can lead to an extended delivery period. 2) Will be introduced at a later date. 3) The respective body builder is responsible for the correct and safe installation of the cabinet systems installed on the universal floor. 4) Not included in the scope of delivery. 5) The maximum trailer weight varies depending on the engine. 6) Only available in conjunction with a tow bar or with preparation for the tow bar. Within the system's limits. 7) The illustration shows the Multivan Highline. 8) Please note that these are approximate values and dimensions may vary due to manufacturing tolerances. 9) Only in conjunction with central locking, heated rear window, rea

03 Universal floor (for fittings). The ideal

preparation for subsequent installation of cabinet

systems from various manufacturers.<sup>3)</sup> Special

adapters<sup>4)</sup> in the recesses in the floor covering

permit flexible installation of cabinet systems at

any time without gluing or drilling. Subsequent

removal of the floor leaves only minimum

traces. |KA|









15



08 Loading sill protection (rear bumper.<sup>7)</sup> Protects the painted rear bumper from scratches when loading and unloading. The plastic trim is available in Silver or Black. | KA | KO | KP |

Metal grille above 3-seater bench seat at rear.<sup>2)</sup> NEW Prevents loads sliding through in the head area. | KO |



10 Partition, high with window. The window is made of safety glass. | KA | KO |

11 Partition, high with sliding window. Offers a flexible opening between the cab and load compartment. | KA | KO |

Partition, half-height Maintains the many seat adjustment options in the cab. | KA | KO |



12 Tailgate without window. Allows convenient loading and unloading with a large opening height of max. 2,200 mm<sup>8)</sup>. |KA | KP |

13 Tailgate with window. Improves visibility to the rear thanks to a particularly large window. KA KO KP

**Electric tailgate.**<sup>9)</sup> Can be operated with the vehicle key for convenient and safe handling. Sensors detect whether the tailgate has sufficient space to open and the roll-back function stops the tailgate from closing if it encounters an obstacle. KA KO KP

14 Rear wing doors. Rear wing doors are standard for models with high roof. |KA | KP |

15 Rear wing doors with window. Extend the field of vision thanks to a narrow centre pillar in combination with extra-wide windows. Standard for the Kombi with high roof. |KA | KO | KP |

# Air conditioning and sun protection





01 Roof fan. Ventilates the load and passenger compartments. | KA | KO | KP |

02 Additional load compartment ventilation (vent openings). Ventilates the load compartment and prevents the rear window from misting up. |KA|KP|

Seat heating for driver and front passenger. This is separately controllable and heats the seat cushion and backrest surfaces. Also available for the 2-seater front passenger bench seat. |KA | KO | KP | PR |

Heated windscreen. Ensures good visibility in cold and damp weather. The heating elements are integrated into the window. |KA|KO|KP|PR|

Rear window heating. Quickly and reliably ensures a clear view to the rear. | KA | KO | KP |

Supplementary heating system (passenger/load compartment). Increases heating output with a second heat exchanger and a vent at the C-pillar. KA KO KP PR

Auxiliary air heater. This is programmed via the central control units or remote control and keeps the interior pleasantly warm for up to 48 h in continuous operation with 2,500 W. |KA | KO | KP | PR |

Auxiliary water heater (auxiliary heating system). Supports the vehicle heating system and can be set to preheat the vehicle. The hot air flows into the interior via vents in the dash panel. KA KO KP PR

Air conditioning system in the cab with electronic control. You can use the infinitely adjustable control to set your preferred comfortable temperature. KA KO KP PR

Battery and alternator with increased capacity. The alternator power is increased to up to 250 Ah and the battery power to 92 Ah. |KA | KO | KP | PR |

Sliding windows (in sliding doors).<sup>1)</sup> New handles make it even easier to open and close the side windows. |KA|KO|KP|

Privacy glass. Increases privacy by means of darktinted windows in the passenger compartment. KA KO

Black solar protection film. Allows only 37% of solar radiation into the passenger compartment. **|KO|KP|** 

Safety systems

**03** eCall. After an accident, automatically transmits

the time, position and number of vehicle occupants

to the emergency call centre and establishes a voice

connection. The system is activated by a crash

and above. |KA|KO|KP|PR|

| KA | KO | KP | PR |

Driver and front passenger airbags.

sensor or manually via the emergency call button. Available with the Composition Colour radio system

Automatic Post-Collision Braking System.<sup>2)</sup> Initiates

braking after a collision. | KA | KO | KP | PR |

Electronic Stabilisation Programme.2) Prevents the vehicle from breaking away in danger situations. | KA | KO | KP | PR |

Anti-lock braking system. Prevents the wheels from locking and thus maintains steerability. | KA | KO | KP | PR |

Traction control system (ASR). Prevents the wheels from spinning. |KA | KO | KP | PR |

Electronic differential lock (EDL). Brakes the spinning wheel and therefore improves traction for moving forward. | KA | KO | KP | PR |

Central locking with two remote controls and interior operation. NEW Pressing the remote control opens all the doors or only the driver door. | KA | KO | KP | PR |

Safety tape. Improves visibility of the vehicle. KA KO KP PR

Flashing roof lights.<sup>3)</sup> Improves protection against rear-end collisions. | KA | KO | KP |

Electric childproof lock. The sliding doors can be locked separately from the cockpit using buttons. KA KO KP PR

Sliding doors with roll-back function. Provides protection against possible injuries. | KA | KO | KP |


1) As standard with the Transporter Delivery Van Plus Comfortline. Will be introduced at a later date. 2) Within the system's limits. 3) The mounting points for external roof carriers cannot be used as a result of the flashing roof lights. 4) Only available for the first seat row. The illustrations on these pages can only be used as a quide because the colours and materials cannot be reproduced realistically in print. Illustrations include options at extra charge. Overseas model shown, local specifications may differ. Please contact your local Volkswagen dealer for details of the standard equipment and optional extras.



# Seat upholstery


01 "Double Grid" upholstery in Titanium Black NEW | KA | KO | PR |


02 "Bricks" upholstery in Titanium Black NEW KA | KO | **KP** | PR |



03 "Robusta" strong upholstery in Palladium<sup>4)</sup> NEW | KA | KO | PR |

04 "Mesh" leatherette upholstery in Palladium | KA | KO | KP | PR |





# Paint finishes



# Two-tone and pearl effect paint finishes



Mojave Beige/Deep Black<sup>1)</sup> NEW KA KO KP

Reflex Silver/Fortana Red<sup>1</sup> NEW | KA | KO | KP |





Candy White/Copper Bronze<sup>1)</sup> NEW KA KO KP



Reflex Silver/Starlight Blue<sup>1</sup> NEW | KA | KO | KP |





Deep Black | KA | KO | KP |



1) Not available in conjunction with rear wing doors, high roof and Transporter Dropside Van. 2) This paint finish is also available as an option at extra charge in combination with the high roof. The illustrations on these pages can only be regarded as a general guide as the printing process cannot render the colours with absolute accuracy. Illustrations include options at extra charge. POverseas model shown, local specifications may differ. Please contact your local Volkswagen dealer for details of the standard equipment and optional extras.

# Metallic paint finishes



Reflex Silver<sup>2)</sup> | KA | KO | KP | PR |



Indium Grey<sup>2)</sup> | KA | KO | KP | PR |



Starlight Blue<sup>2)</sup> | KA | KO | KP | PR |



Ravenna Blue NEW KA KO KP PR



Mojave Beige | KA | KO | KP | PR |



Copper Bronze NEW | KA | KO | KP | PR |



Fortana Red NEW | KA | KO | KP | PR |



Bay Leaf Green NEW | KA | KO | KP | PR |



Custom paint finishes

The Transporter is also available in many other colours upon request. Your Volkswagen Commercial Vehicles dealer can provide details of the wide range of custom paint finishes.

## Wheels

Winter tyres. Winter tyres are available for the 16-inch and 17-inch steel wheels, for the Clayton 16-inch alloy wheels and the Devonport 17-inch alloy wheels. |KA|KO|KP|PR|





# 17-inch

1) Depending on the engine/gearbox combination. 2) Only available in conjunction with the EDITION package. Our vehicles are equipped with summer tyres as standard. Your Volkswagen Commercial Vehicles dealer will be pleased to advise you. Overseas model shown, local specifications may differ. Please contact your local Volkswagen dealer for details of the standard equipment and optional extras.





"Palmerston" alloy wheel 8 J x 18. In Black, gloss-machined finish. With 255/45 R 18 tyres. KA KO KP

"Teresina" alloy wheel NEW 8 J x 18. In Black, gloss-machined finish. With 255/45 R 18 tyres. KA KO KP

EDITION package.<sup>1)</sup> Gives the Transporter an individual look. The "Aracaju" 17-inch alloy wheels<sup>2)</sup> in Black, fog lights and tinted LED tail lights are particularly striking<sup>3)</sup>. Vehicles with windows in the passenger and load compartment also have black decorative film<sup>4)</sup> on the B-pillars and privacy glass. Further details include the roof and exterior mirrors in gloss Black as well as door handles and bumpers in the vehicle colour. The package is completed by the black decorative film<sup>4)</sup> with EDITION lettering equipment package, the optional paint finishes Ravenna Blue, Copper Bronze, Bay Leaf Green and Fortana Red are also available in addition to the solid paint finishes Pure Grey and Ascot Grey.

 $\langle \nabla \rangle$ 

HSNV 474

10.12



If the decorative film remains on the vehicle for a longer period, visual differences may become apparent between the area of the paint finish protected by the decorative film and the uncovered areas. Illustration includes options at extra charge. Overseas model shown, local specifications may differ. Please contact your local Volkswagen dealer for details of the standard equipment and optional extras.